


# THE YOGA TRADITION OF THE MYSORE PALACE

The Yoga Tradition of the Mysore Palace

1996 Pp 128 Size 18 cm x 24 cm Bibliography Col. Yoga Poses 122 B/W Illus 14 Index

"The Yoga Tradition of the Mysore Palace" traces the developments in the yoga tradition that has led to the strongest yoga tradition practised in the world today, from Krishnamacariar to Pattabhi Jois' Astanga yoga system and the Iyengar system. The spread of these yoga systems all over the modern world is unparalleled in the history of yoga; it partakes of the nature of a mass movement. The introduction traces the development farther back by looking into a history of asanas itself, garnering evidence from different periods in Indian history and relating this to the basic texts of yoga philosophy. The book requires us to view the history and development of yoga from an entirely new perspective. The introduction centres around a translation of the yoga section of the SRITATTVANIDHI, the oldest text available at present substantiating a developed asana practice. This text, written in the 1880's, foreshadows our own period.



For the whistle blowing yogins

# The Yoga Tradition of the Mysore Palace

N.E. Sjoman



### First Edition 1996 Second Edition 1999

#### © N.E. Sjoman

All rights reserved. No part of this book may be reproduced or transmitted in any form or by any means, electronic or mechanical, including photocopying, recording or by any information storage and retrieval system, without permission in writing from the publishers.

Publishers
Shakti Malik
Abhinav Publications
E-37 Hauz Khas
New Delhi-110016

Phones: 6566387, 6524658, 6562784

Fax: 91-11-6857009

e-mail: shakti@nde.vsnl.net.in

abhinav.abhinaf@axcess.net.in Website: http://www.abhinavexports.com

ISBN 81-7017-389-2

Phototypesetting and Processing by Tara Chand Sons Naraina New Delhi

Printed at D.K. Fine Art Press Pvt. Ltd. Ashok Vihar Delhi

# **CONTENTS**

Foreword by His Highness, Srikantadatta	
Narasimharaja Wadiyar	3
Preface to the Second Edition	5
Preface to the First Edition	g
Mysore Yoga Painting	13
Synopsis of Painting by Swami Sivapriyananda	14
Illustrations of the Āsanas from the ŚŖĪTATTVANIDHI	15
Introduction	35
The Yoga Tradition of the Mysore Palace 35 The Nature of Indian Tradition 36 The Yoga Tradition 36 Textual Survey of the Yoga Tradition 37 Modern Practices of Yoga 39 The Subject and Source of the Present Study 40 Development in the Philosophical Yoga Tradition from Patañjali 41 The Āsana Tradition 43 The Modern Āsana Traditions 48 B.K.S. Iyengar's Āsana Teaching 49 Pattabhi Jois's Āsana Teaching 50 B.K.S. Iyengar's Reformation of the Jois/Krishnamacariar Series 50 Krishnamacariar's Yoga Teaching 50 Krishnamacariar Series 50 Krishnamacariar Series 50 Krishnamacariar Series 50 Krishnamacariar Series 50 The Mysore Palace Gymnastics Tradition 53 The Mysore Palace Wrestling Tradition 56 The Yoga Section of the ŚRĪTATTVANIDHI 57	52
Conclusions 59	

2 T	he Yoga Tradition of the Mysore F	Palad
Translation of the ŚRĪTATTVANIDE	II Text	69
Appendix I—Alphabetical list of āsa The Complete Illustrated Book of You		87
Appendix II—Alphabetical list of ās to Higher Yoga	sanas from First Steps	90
Appendix III—Alphabetical list of ā HAŢHAPRADĪPIKĀ, GHERAŅDĀ ŚĪVASAMHĪTĀ and GORAKṢASĀ	ASAMHITĀ,	98
Appendix IV—List of āsanas in the Pattabhi Jois at his Aṣṭāṅga Yog Institute in Mysore	- ,	100
Appendix V—Alphabetical list of ās Krishnamacariar's YOGAMAKAK		102
Appendix VI—Yoga section of the	MAISŪRU MAISIRI	103
Appendix VII—Photographs from t	he <i>VYĀYĀMADĪPIKĀ</i>	·106
Appendix VIII—Photographs from YOGAMAKARANDA	Krishnamacariar's	108
Appendix IX—Alphabetical list of ā ŚRĪTATTVANIDHI	isanas from the	110

Bibliography

Index

110

113 117





THE PALACE
MYSORE-570 001

Phone 22601 520601

# **FOREWORD**

here is a continuous record of involvement and patronage of Yoga at the Mysore Palace for over 200 years. The oldest records found are in the ŚRĪTATTVANIDHI, the most complete document in the History of Yoga Asanas found todate. This work was compiled by Mummadi Krishnaraja Wodeyar himself and is translated with the illustrations here.

The introduction traces other influences in the Yoga System. It documents the educational interests and efforts of Nalwadi Krishnaraja Wodeyar in installing Krishnamacariar at the Palace and in the Yoga Sala, teaching Members of the Royal Family and the Public at large through the Royal Pathasala.

That Yoga System, a synthesis of many different schools of exercise, some almost defunct, has spread over the entire World through its primary preceptors Krishnamacariar, B.K.S. Iyengar and Pattabhi Jois.

It is gratifying to look back at the farsightedness of my ancestors and know that, through them, countless students of Yoga, all over the World, in every single country, have been able to share in the benefits and secrets of Yoga.

1.3.1995

SRIKANTA DATTA NARASIMARAJA WADIYAR

# PREFACE TO THE SECOND EDITION

he response to the book has been gratifying and refreshing for the most part. It is a privilege to be able to bring out the second edition.

In this second edition, there are a number of minor errors or omissions that have been corrected. B.K.S. Iyengar has stated that he was never Pattabhi Jois' student. This has been incorporated in the text. There have been some minor additions to the bibliography that bring up to date recent material on the Yogasūtram of Patañjali. My own study of the Yogasūtram is now complete and brings to a conclusion my studies of the history of yoga as such. This has been hastened, actually made largely unnecessary, by the excellent comparison of Buddhist meditation practices with the meditation practices in Patañjali's sūtras published by S. Tandon. Occasions remain for studies to amplify sketchy parts and reclaim transfigured parts of this reconstituted yoga history.

The criticism that the Indian schoolmen make of western thinkers is that they are unaware of their presuppositions. The presuppositions, which here are actually the reasons why people do yoga—why very different people in different times have done yoga, have been carefully exemplified in this book. Literature indicating animistic beliefs, a search for power, sympathetic magic appropriation, deliberate delusionary tactics, therapeutics and health, social groupings, a gradated spiritual discipline, a basic metaphysical understanding and so on have been presented as diverse points of view. This is an attempt to understand an underlying motivation for following the teachings of yoga and thus, to understand why yoga has survived. This appears to have passed unnoticed by most readers. This is not surprising as there has not even been any attempt at understanding the implications of the fact that the book brings into question the particular narrative history of yoga as it is known and drawn on by trying to trace an outline of the important developments in the practice tradition. It would seem to be a serious problem if our history, which presumably forms the basis for our action, is shown to be largely fabrication.

Yoga as a spiritual discipline is discussed in the context of Indian metaphysical systems. Linkages have been made to the Yogasūtram and I have gone on, as mentioned above, to write articles examining further the sūtras of Patañjali. This examination has not been academic, but technical in terms of the philosophy, and speculative. This examination, interdisciplinary by nature, draws on and includes the work of practitioners of meditation...the work of people who have practised yoga and meditation as a spiritual discipline.

Interestingly enough, in our own time, yoga has become a social phenomenon. This might be partly because the most recent innovative practitioners of yoga have been Vaishnavas who seem to be oriented more towards social organization—social systems, status, economics, however one wants to see it, than the Saivites who have had their heyday more than one hundred years ago and have formerly been on the fringes of social apparatus. Of course, the whole guru-sisya tradition is part of a social bonding complex and is particularly attractive at present to people who are alienated from family complexes; one of the most difficult aspects of our perilous modernism. I have heard a yoga student say, "Pattabhi Jois is like a father to me". With such emotive social complexes one is invariably entangled in all the moralizing, status seeking and so on that goes with the territory. And the territory is social loyalty or grouping, competition and economics.

In fact, most of the yoga people who have commented on the book have been interested in the particular status of their teacher or have wanted to elicit some gossipy titbit from me. I have been very careful to avoid this with full awareness that the world runs on gossip. I have been very careful to excise such elements from the work presented. These sorts of statements perhaps serve the "hagiographical imperative" quite efficiently. My interests, though, have been the particular and not the general. As I try to avoid generalities leaving my mouth, I have for the most part failed to live up to these interests. I have also avoided responding when reproached with generalities. All the same, I have tried to be generous with my information and have let, as far as possible, the research speak for itself. Because of this, the reader can form his own conclusions. Pattabhi Jois, when asked what he thought of this book, told one of his students that I had written it just to make money off of him.

The few academics that have commented have been mostly inter-

ested in the preface where they are referred to and have told me repeatedly that academics are "just like that" but they were never able to say such things themselves. In other words, they have co-opted my independence and made me one of them. Others, who I won't mention by name as they are not part of this story, have said that the book is "not quite academic". Others again have proclaimed my research "may be flawed". It is not possible to address these statements since no details are given, for example, as to the nature of the "flaws". Indeed, one might suspect that such statements are maliciously intended in that they question the credibility of what has been offered without offering specific critique, opportunity for dialogue, for rejoinder, correction or modification of views. The careful documentation of my statements, however, speaks for itself. This kind of critique is power tripping. And that has been important in our own scholastics, our history and the history of yoga.

Yoga spread into China primarily because of the promise of supernatural powers. The mythology of Superman is the American counter dream. And there is a dream battle going on, a battle of mythology and metaphysics. I tend to think of the American Superman dream as more adolescent. The Indian yogi figure is more practical in some sensesattractive to people who have already abandoned Superman and maybe even Santa Claus (economics?). But the Indian yogi figure, in spite of the Vaishnavite socialization, is an outlaw by nature, specifically, by the nature of his sādhanā. The power dream although dubious at best, is a fantasy to work by, a rite of passage, but perhaps ultimately unsustainable to a keen student of yoga. The serious pursuit of yoga is a touchstone that allows us to generate our own individual understanding from a corporeal base. But dream worlds have the imprint tenacity of delusion based advertising. Yoga has been around a few more years than Superman; indeed, it is probably the mythological source complex of the latter and is, in a very individual or personal way, the archetypal mythical hero journey. The continued interest of the western world in yoga, in advertising and the ideas of purity, tradition, superiority, the ideas of privileged and powerful secret knowledges that one can acquire like TVs and cars all belong to that same complex and inform the gurusisya complex as understood today. One can witness the success of the term "power yoga" that has so recently appeared and come into vogue.

B.K.S. Iyengar, in a remark he probably does not remember, said to me once, "Everything has come to me but nothing stays." Patañjali has said that a word, once spoken, sets up a vibration that continues on into infinity. He also says that one single word, correctly spoken, is sufficient to achieve enlightenment. The vibration that is the primal desire to speak, is the vibration that originated this universe. The realization of that primal vibration was a mystical experience. All this might point to the fact, among other things, that we ought to be careful what we say.

People have misinterpreted my dedication. The "whistle blowing yogis" are the Nāthas according to Briggs. But he made a mistake, it was not a whistle they carried but a chillum. Why would yogis want a whistle?

Mysore, 1999 N.E. Sjoman

## PREFACE TO THE FIRST EDITION

Ineed to explain the point of view taken in this work with the aim of distinguishing it from much of current academics. This is necessary because I am partially a product of academic learning and use academic formats. There have been other stronger influences on my learning which are not academic; which would indeed be excluded from academic consideration. Secondly, since relocating to Canada, my personal experience is that academics are irrevocably involved with politics. Invariably this reflects in academic work at all levels. The result: one becomes highly suspicious of academics and their work. It is not enough to accept the "format" or discourse of the work; one needs to see the person behind the work, his background and to evaluate his personal integrity. Official credentials are not a reliable measure of integrity. Much of what passes for a "critical attitude" desirable in "scientific" understanding is an agenda for exercising dominance, a closet legitimisation of appropriation.

In order to explain the point of view of this work, I have to explain the issues I have brought to it and thus speak of my own education. I do this in order that the reader may understand the preparation I bring to the work and as an acknowledgement of the many teachers that have shared their wisdom and their learning with me.

I began studying philosophy and mathematical logic at the University of British Columbia in Canada. Quine's deductive logic was disappointing for me because it was not possible to arrive at any further knowledge than what was contained in the premise. Godel's proof seemed to me to state that no mathematical system was complete or possible to complete unless you postulated "one". Because of disappointment with this, I switched to English literature and language.

The study of literature at that time in Canada was basically the colonial syllabus of English classics with a developing branch of American literature. I was fortunate at this time to have as a mentor Dr. Craig Miller. He treated me as if I were special and, because of that, I wanted

to be special for him. I felt though that English literature was boring and began to read whatever European literature in translation that I could get my hands on. I remember thinking when I graduated that I ought to have known something about something. I did not feel I did.

I then went to Sweden where I began the study of European (called world literature there) and Scandinavian literature. My mentors here, through difficult times, were Boel and Carl Reinhold Smedmark. They helped me, often in spite of my flagging will, through Scandinavian language, literature and culture. My learning here was in the "old system", the French and German learning system. Eventually I studied History of Religion and began an intensive study of Indology specializing in Sanskrit. Sanskrit became my consuming interest and passion — an inner urge which had no logical or rational source. Here, Chandrakant Desai taught me to memorize and somehow or other awakened my memory to many things. After seven years of study I was disappointed with European learning. My teachers, philologues, knew all the irregularities of the language, but could not speak the language. This always seemed like an artificial intellectual exercise to me. The study of religion was really a study of European attitudes towards religion at different periods in history. Subsequently, I considered this the "orientalist" phase of my education.

I began studying in India at the Centre of Advanced Studies in Sanskrit at Pune University. In Pune though, the main part of my learning was with Indian traditional learning, eventually with pandits and śāstris. I was ostracized for this; the University was considered progressive. The Indian traditional learning system is a 2000-year-old apprentice system which is, even in subjects such as logic and grammar, a metaphysical system of learning. I have spoken of this in my paper "The Memory Eye". That system has virtually disappeared today and I consider myself privileged for being able to share in that learning in the small way I did. After Pune, I studied with śāstris in Mysore for another fourteen years. There were many highly specialized pandits and śāstris there because of royal patronage. For me, learning in this way was somehow a participation in "mainstream" learning. From that perspective, Western learning looked like the solution of pseudo-problems by means of ego assertion.

I remember with affection many of the great pandits who gave their time to me — Sivaramakrishna Sastri, Srinivasa Sastri, Vighnahari Deo,

Ramasastri, S.N. Varadacarya, K.S. Varadacarya, Visvesvara Diksita, Ramacandra Rao and others.

I began studying yoga in Sweden with a young Frenchman who had recovered his body usage from a crippling car accident. I studied with B.K.S. Iyengar in Pune during the five years I was there. I felt that my learning in Sanskrit would never have been possible without the learning in yoga from him. At present, I could not think of living itself without the intangible benefits of the teachings in yoga.

In repect of this particular work, I want to mention that I applied for grants from the Social Science and Humanities Research Council in Canada a number of times in order to search in the libraries of Nātha maths, in private palace libraries and so on in order to obtain materials that might have added to this history of āsanas. I had assembled a team that could travel with me covering nine languages and able to participate in virtually any circumstance — the circumstances would have required us to visit as ascetic yogins rather than scholars. The Social Science and Humanities Research Council never saw fit to give that grant and I was unable to carry out that search. It always seemed to me that this was a unique project, something that would give basic materials for research and something that no one except myself would have been able to do.

I want to point out as well that this study is far from complete. Apart from the possible materials that I have not been able to search for, there is a wealth of literature — PURĀŅAS, ĀGAMAS, independent studies that have barely been noticed, Buddhist material and so on, all of which have something to contribute to this history. It has been neglected because of the idea that Patañjali is the definitive end of yoga, virtually the source and the end of the tradition. That view is a superimposed orientalist textual-based view.

Many friends have supported me while I worked on this material. Śrī Dattatreya has assisted and supported me at all times. Without him this book would not exist. I also wish to mention Suzanne and the late Pervez Merwanji, Yvette Zerfas, Swami Sivapriyananda, Carmel Berkson, and Katie Ohe.


Srikantadatta Narasimharaja Wadiyar permitted me to take photographs of the yoga section of the ŚRĪTATTVANIDHI from the Maharani's manuscript in the Sarasvati Bhandar Library. P. Maribasavaradhya at the Oriental Institute in Mysore transliterated the

Old Kannada script into devanāgan. Venkatacala Sastri at the Kannada Institute in Mysore translated MAISŪRU MAISIRI for me and directed me to various other sources of information. Dr. Bill Walker went through the text repeatedly making it "readable".

A work of this nature is perhaps abrasive to particular interests. While aware of this, my intention has been to look as closely as I could at the astounding development of this particular tradition and to examine the yoga tradition as a whole through that. I consider, as many people do, that yoga embodies a great mystery. I hope that what little material I have been able to collect will be of interest to the readers of the work.

I am a participant in this tradition — a participant with rare preparation and access to Indian scholastics. I have had intense training in yoga and a sustained interest in spiritual disciplines. I personally consider academics or knowledge an art of clear thinking rather than a career. Thus, I place myself distinctly in the realm of the arts. The academic objective viewpoint is a logical fallacy based on domination as opposed to understanding. I feel that the only possible way of communicating any meaningful sense of justice in this world is through one's personal sense of order, one's aesthetic. The arts, being a manifestation of the human spirit and love, are one of the few things that remain with us in this world; one of the only things that have any value.

Mysore, 1995 N.E. Sjoman



A Mysore Painting of the Eight Yoga Cakras Photograph: Swami Sivapriyananda Synopsis: Swami Sivapriyananda

The presiding deities of cakras are represented on each side of the wakras. There is an unknown cakra below the midacakra which consists of two half moons or crescents that contain bija mantras and figures of deities that are not clearly visible.

Around the figure, there are nine yogis and three deities, all of them performing asanas. The asanas are named in six cases. The upper left figure looks as if he is doing paicimothānāuna. The asanas is not named (the unmarked asanas are named according to Ivengar's nomenclature). The deity beside him is doing kāraufryārjumāsana. The deity to the right of the figure is doing ganelāsana. The figure in the upper right hand corner is doing kapilāsana. Below him is matsyendra. The figure in the bottom right corner is doing dhanavantari āsana. The figure to the left of him is matsked and appear to read yogudandāsana. None of the others are marked. The middle figure appears to be doing mayūrāsana. The next to the left appears to be doing a kulumbāsana or preparation for that. The left corner is not clear as an asana. On the left side the top figure appears to be doing a form of garbhaṇafaāna and the next one down is doing yogandarāsana.

The painting is probably datable to the 18th century by the style.

·

なってかるないかれっないのかってあるからできるかっているかっているかっている न्त्रा एक महिल नत्र के क्षेत्र के निष्ट ००० रात् १ द्वारा—ता भक्षिः ... कि कि के श्री अप में दा के कितव्यु म स्कृति हैं। इ 四年のようか おかれるかかのののかれる のならなったとれるれることのなっとものまで र चर्च थर्ड पर भर भू भा भा मात्र मा की प्रात्मका のとうだってのかったいのもまであったがかのかったり मि प्रकार में मक कार कि कि कि कि कि कि कि कि かんのできかからたったるののからかっての मी ०० मी है है है है जिल तर का मान का हु है । पा पा のときなるないのというは 四本の・そのかれるませんなのはのかんない のあるようながらなったのかの方は いろうとのみのからのもとのことといっているかっと のるみなのでいるないまであるといってないまする そのなるといれないのあるののととなるとなるとなると Str E H & god & thom det to the to क्षित्रक्ष वा के का प्रकृति के कि के कि की कि कि कि で、それがおからかりまししてはは であるのでもまれてみるからのかれん の あそのおうする おおみ なっとのかんなん のまとのなるものからるないからえずられる できるがなるないのではなる En Salle 320 pro 2 2 2 2 20 2 2 2 2 2 2 2 2 2 है में या भी प्रकार का किए किए किए कि का का में ने केंग्रिक मा नियं किया मा 82280-11 GI

Uttanasana

Naukāsana

Kandukāsana

Anantasana


Ankuśāsana

Paryankasana



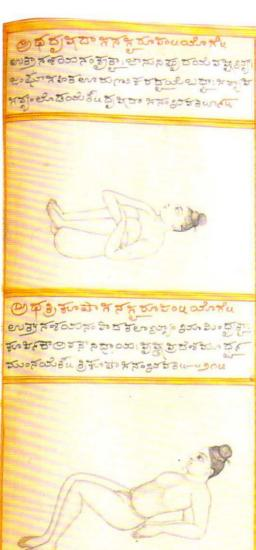
PI. 2

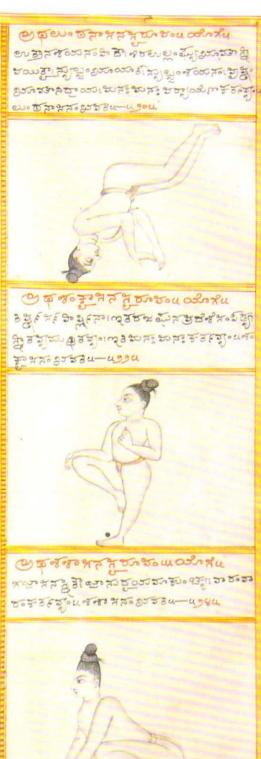
7. Dhu	ajāsana 8.	Narakāsana
9. Vetr	āsana 10.	Vrksāsana
11. Pan	ighāsana 12.	Sarpāsana



PI. 3

13.	Gajāsana	14.	Matsyāsana	
15.	Tarakşväsana	16.	Parašvadhāsana	
17.	Långalåsana	18.	Ŗkṣāsana	







のあるかっちもないあってのないとの

するないないとうなるとのなるないないというできなっているからないのできる



P1.	4
	-

19. Dryadásana	20. Lunthāsana
21. Irikutásana	99. Šankvāsana
23. Rathāsana	24. Šašāsana



Pl. 5	25. Ajāsana	26. Cātakāsana
	27. Kākāsana	28. Bhāradvājāsana
	29. Tittīryāsana	30. Bakāsana



Pl. 6

-	31.	Kapalasana	32.	Mayurasana	
ĺ	33.	Baddhapadmāsana	34.	Khadgasana	
ĺ	35.	Cakrāsana	36.	Kukkuţāsana	

क्र कर्म कर में क्रिकेट स्टब्स्टर क्रिकेट क्रिकेट क्रिकेट क्र क्रिकेट क्रिकेट





ಹಾಕಾರ್ಯಾಕಿಸ್ಟರಾಕಂಬಯೆಂಗೆ ಪ್ರಕಾರಯೇ ಶಾವತಲೆಕ್ಷಕ್ಷಾಣಕ್ಕೆ ತಿಗ್ಗಳ ತೆಬರಾ





क्ष्याय व में विद्या कर मा के में विद्या कर का में कि कि में विद्या कर का में कि में विद्या कर का में कि में व कि कि बहुत कर में कि में कि कर पा कर में कि में विद्या कर का में कि में



よるともなるなるでしたるで かまのかに到えれるかののからのなかとのまま からあっるのかのを発達したまりまるのあるのがまります。 のなよなとれるがあるのでのからなる。



Pl.	

37.	Vănarāsana	38.	Syenāsana	
39.	Garuḍāsana	40.	Śūlāsana	
41.	Pādukāsana	42.	Sarpāsana	



Pl. 8

45. Parvatasana	44. iviatasana
45. Haṃsāsana	46. Dvišīrṣāsana
47. Pāśāsana	48. Ucchīrşakāsana

四年があってるまであるいのかかん のあるいいととうかりおりおかれるのののかが あっせるあらないなるおの節 あいおいかなりそのかん ತ್ಯೂ ಕ್ರಿ ಪ್ರಾತ್ರಾ ಬ್ರಿಂಸ್ ಕ್ಷ್ ಅವ್ಯ ಪ್ರತಿ ತಿನೆಗ できるとうなるのではなるは のもれがよるようなのよってのなっちの 四日かかいのみかれないかのはのかんなん ಎಕ್-ರಿ ದ್ವಾಯ ತಾಕ್ಷರ್ ಯಾಸಕ್ ಲಿ. ಭಾಸ್ತ € ಬೆಳೆಡ ಕೆಯ ದಿಕ್ಷೆಯ ಹಿಡ್ ಆಸಾಗಿ ಕಿಕ್ಷ. ಎಂತಿ 8 u-u 29 u ชู่ส์และเครื่อยรับสแ-แหกน 日本の利益のおおよなかのののかと のならかれるようなのかのはのかんか ಅಪಲುಕ್ಷಾನಲಿಗಳಾಬಳಿಕ್ಕಿದರುಂಗಿಂತಿ -క్రి శ్రీ శైకి కంటం జూను ప్రక్రి శ్రీ తన్నయని ప్రేశోటలు श्यान्त्र १०१० १० १० १० १० १०

Pl. 9	49. Urnanābhyāsana	50. Grahāsana
	51. Vimalāsana	52. Kubjāsana
	53. Utpīdāsana	54. Ustrāsana

संस्कृतक स्टिन स्



のなまでのものなどのないのかんと


ಕಿ ಪ್ರತ್ಯೆ ನಿರ್ಯಪ್ಪ ಕ್ಷಿಪ್ ಕ್ಷಿಪ್ ಕ್ಷಿಪ್ ಸ್ಪಪ್ರೆಗೆ ಕ್ರಿಪ್ ಕ್ಷಿಪ್ ಕ್ಷಿಪ

3228mm 12 50



のはなるまとなるのといろかがあるとのないなの

34-4-4-60 3 8/3/1-11 42 32 420 322

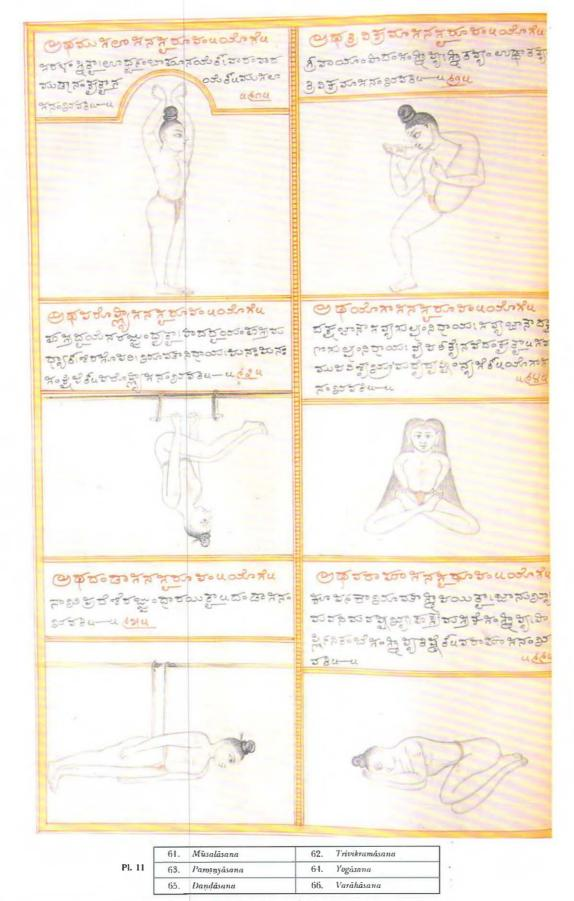






Pl. 10

55.	Tändaväsana	56.	Dhruvāsana
57.	Kapotâsana	58.	Dhenukåsana
59.	Svastikāsana	60.	Trnajaluhāsana





Pl. 12	67. Krauncāsana	68. Vafrāsana
	69. Hannasana	70. Savásana
	71. Šukāsana	72. Vṛntāsana



Pl. 13

	13.	Asvasaananasana	74.	CHanapaaasana	
•	75.	Sukhåsana	76.	Simhâsana	
	77.	Bhadrāsana	78.	Vīrāsana	

のあるおうながらないのかがある

మక్కురం వచ్చేశ్వరా ది దావి క్షమం చివాని విగా రాశండ మక్కో మోడం గా మొత్తూ గాగా కుం మీదాలయ్ది కారు లయి! ఈ ఇదా ప్రావాల మాత్రమాలయికు మహిస్తుం మీదే లచ్చుకుం ఈ ఇదా ప్రావాల మైదే మాత్రాముక్కుల మేదే లచ్చుకుంటాని




のおおかれからなったののかがれ




# ○東のちまり はなっない 第五 さいいのあれられてないない





@ ಹ ಕ ತು ತ ಬ ಹಾ ಗ ನ ಗ ಕಾಂ ಕಿಂಬರಗಳೆಬ ಉತ್ತಾನ ಕಂತು ಸಂ ಕಿಂಪ ಕ ಲೇಖತ್ರಾನ ಪ್ರಕ್ರಿಯೆಂಬ ಸ್ವಾಕಂಪಿಕ ಕ್ಷಾಕ್ಷ್ಮನಿಗಾಗ ಕುಬಂನ ಕುಂಬಿಕೆ ಗ ಕ ಪ ತ ರ ತಾಗಿ ಸಂಭಾಕ ಬ – ಒಪ್ಪಿ



కాం ఇం కాంక్ క్లో కాం ఇద్దార్లు ద్వాం అంటాంట్లు కాం కాంక్ క్లో కేం కాం ట్రాక్ కాం కాంటింట్ కిందుకంట్లో కాం కినం ప్రివర్శకు



	79.	Paamasana	
Pl. 14	81.	Vrzapādāksepāsana	
1	88	Kamabithacana	



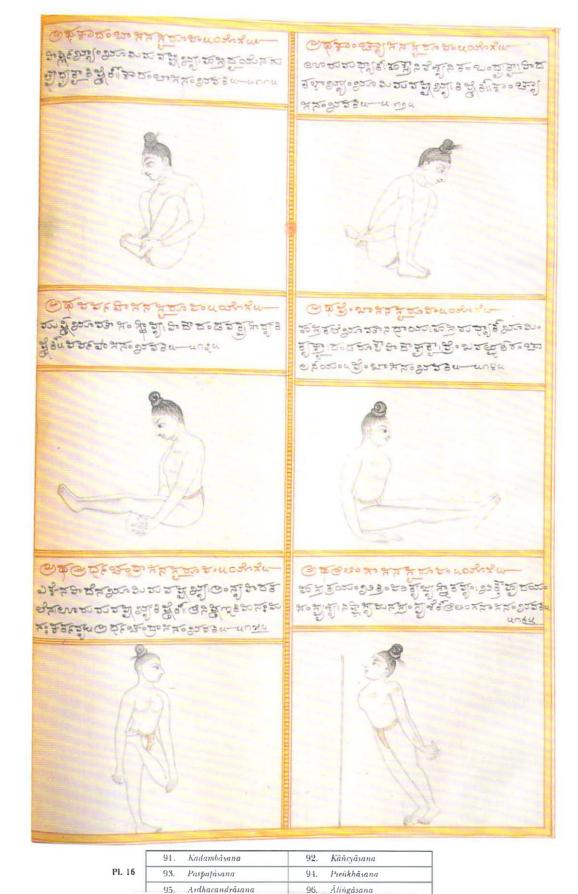
PI. 15

87. 89

Mesāsana Aronyacatakasana

90

Viharitanrtyāsana





102.

104.

Matsyendrapīthásana

Utkaţāsana

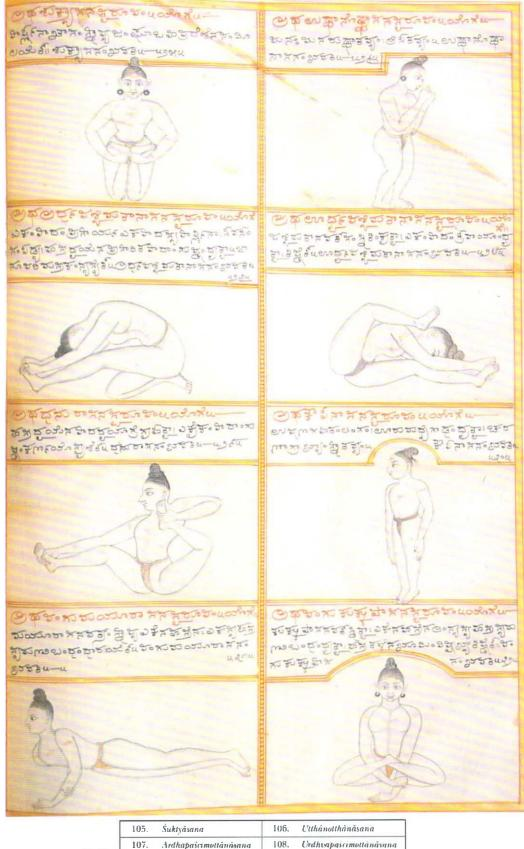
Pl. 17

101

103.

Svargåsana

Yonyāsana



110.

112.

Kaupināsana

Pangukukkuțâsana

Pl. 18

109.

111.

Dhanurâsana

Pangumayurasana



Pl. 19	113.	Garbhâsana	114.	Nyubjasana
	115.	Pādahastasaṃyogāsana	116.	Hastängulibaddhåsana
	117.	Hnjjanusamyogasana	118.	Preňkhásana
	119.	L'ddânâsana	120.	Kuţṭanatrayōsana

Medicogen and Best Houses Fast on were the second and Best House Second Contract of the sec



をあるなのようなとなるままでしょうで のからからなるなるにあるなるなるのといっている でまるののなのようなとなるという



のなるなるないないないないといるなるないないなるないないないないないないないのかのある कि सन्य का ही के निर्देश में के कार्य करें करें के का कि का कि का कि की कि मार् あいるまであるだいをあるとまでいるはんといることというというないをあるかのいますいとうまっ 如うきいがられるこのなるとのとのは、このとは、ないとうよってのかれたちのなりははか इक्रा था एक में के ही है। हा ही स्व त्या में कि व्हें की कि की स्व की का का ही से निक でいまりのながあってまりかられるのでったのできるのではなるのでとうないと कुंद्रा बन कुं कुं द्वा १० का की वी वे ० मही में कुं हु हु मा कुं कर रूपी मा म करें हि के よっとりおののは、そからはなっとりはいないののはんないれていれているのでいるのは、そのふうか かっていいまはの水のというよのまなのできないというできないからいからいかのかにあるからいかのかい ないあるましまないとりよりをあれるのでとうがあっているにはないとうよりをきま のは私のいかいかんなのないとというにはなっちなるというというないとのは、あるのできない できていることのはいることのはいいいのからいいというないというないとのできるこうではいる स्मिन्त्र के स्मिन्त्र के विक्रिक के विक्रिक कि विक्रिक



# INTRODUCTION

# THE YOGA TRADITION OF THE MYSORE PALACE

he yoga tradition that evolved through the patronage and participation of the Wodeyar royal family, rājās of the kingdom of Mysore, has today supplanted or affected a majority of the yoga teaching traditions primarily through the teachings of B.K.S. Iyengar and his students. This tradition is strongly preoccupied with the practice of asanas or yoga positions, appears to be distinct from the philosophical or textual tradition, and does not appear to have any basis as a tradition as there is no textual support for the asanas taught and no lineage of teachers. A translation of the "ŚRĪTATTVANIDHI" manuscript from the Mysore Palace from somewhere between 1811 and 1868 containing 121 illustrations of āsanas presented here indicates some sort of textual basis. An attempt to trace the tradition historically indicates a much older tradition and gives us a glimpse into the actual evolvement of the teachings of yoga from the time of Patañjali. This enables us to examine our ideas of "tradition" and the treatments of tradition by the adherents of the textual tradition, the ancient practitioners of yoga and the modern students of yoga who claim ancient authority. The attempt to study the asana tradition by comparing names of asanas with older sources and other traditions reveals a common fund and considers material that should give us a surprising and direct insight into dynamic living tradition—into the very essence of tradition that makes it a living tradition rather than a lineal historic tradition created and substantiated by academic tradition. Through the understanding gained in this process, it is possible to evaluate modern practices of yoga which have evolved towards therapy within a dynamic historical background. Through that, and the understanding gained from actual practices, it is possible to return to the oldest source, Patañjali, and re-interpret one of his sūtras in what must be a more complete manner; it makes the sūtra meaningful.

## THE NATURE OF INDIAN TRADITION

In order to understand the development of the yoga tradition, the nature of tradition itself within the context of Indian arts and scholarship must be examined. The term "tradition" evokes meanings or presuppositions that are often not quite applicable in the Indian context. For example, South Indian Music in its present form is more or less assumed to be a standard form that has origins in a distant past. But forms that were distinctly different, the thāye, which were performed less than fifty years ago have totally disappeared such that the nature of their performance is completely unknown today. However a manuscript exists in the Madras Music Academy of ninety-eight thāyes in full notation. The thāye again is the source of the modern tānam. Therefore a statement that South Indian Music is fifteen hundred years old could be made and the contrary statement that South Indian Music is less than fifty years old could be made with equal justice.

This point can be further illustrated in a more general context. There are students of music who are repositories of centuries-old musical performance traditions, there are scholars whose learning is based on the textual tradition and devotees/scholars of music, rasika-s, whose learning is based on musical theory connected with the performance tradition. Technical texts on music that were written only a few hundred years ago are now largely unintelligible. Historical scholarship based on the textual tradition gives a substantially different picture from the body of scholarship based on the performance tradition—but it is the performance tradition which is the "survivor" and not the textual tradition.

In other words, authority must be qualified according to point of view and learning. But the term "tradition" has been invested with a sense of the absolute. Lineal or historical tradition tends to superimpose its authority over dynamic or performance tradition. Performance tradition draws on the inert lineal tradition for authenticity. Where historical tradition is unable to superimpose its authority, it tends to exclude to maintain its own integrity.

## THE YOGA TRADITION

The yoga tradition is an illustration of the above noted point. The Sanskrit textual tradition from Patañjali, primarily based on Vyāsa's commentary, has had some serious commentary work but nothing compared

to Vedanta, for example. Even if the later hatha texts are considered to be part of that tradition, the amount of philosophic or scholastic activity around this school of thought is sparse. However, the philosophical school of yoga has attracted Indologists in the West who have examined the principles of the school and presented translations of the original works and their commentaries. James Haughton Woods' translation2—it could almost be said that this is the standard translation—is done on the basis of an exact word correspondence. In other words, it was not necessary to know the intention, perhaps even the meaning of the original, in order to make a meaningful translation. Bengali Baba did a translation<sup>2a</sup> using a number of psychological terms trying to explain the concepts in the sūtras in psychological terms. Hariharānanda Āranya<sup>3</sup> tried to realize the principles of the doctrine as a spiritual/philosophical discipline and translated taking account of his meditation experience. These translations and others, whose relation to the practice tradition can be quite tenuous, have been used carelessly by modern students of the yoga practice tradition as authority for their practices. Only Hariharānanda Āraņya's translation, which is the least known amongst students of yoga, has any relation to actual practice, and that practice is largely a revival based on learned philosophical contemplation of that text.

## TEXTUAL SURVEY OF THE YOGA TRADITION

The textual tradition from Patañjali from an estimated 150 BC is a dead textual tradition. Vyāsa, the first commentator on Patanjali, is generally considered to have lost touch with the tradition already — if there was one. There are well-founded opinions that the sūtras themselves are not the teaching of a complete consistent philosophical discipline but a collection of aphorisms of the different yoga practices in vogue at that time. Some scholars refer to indications of an older "SASTITANTRA" that was the "authentic" yoga text of which there is no extant manuscript. It is specifically brought up in response to the philosophical inadequacies of Patañjali's text. The classical commentators, sometimes with subtle qualifications, have treated Patañjali's YOGASŪTRAM as a philosophical whole. There has been one documented attempt to put the teachings of Patanjali into practice by Swami Hariharananda Āranya<sup>5</sup> who has written his own commentary on the sūtras. His contribution is an insistence on a philosophical whole and a "performance tradition". Since the distinction has been made between a performance and a textual or scholastic

tradition, it might imply that we could make a distinction between a philosophical tradition and a spiritual discipline tradition. Swami Hariharānanda's work is in specific contradiction to that. Vācaspati Miśra, the most renowned commentator on the YOGASŪTRAM, was reputed to be a great yogin and thus, at least according to legend, in specific contradiction of such a distinction as well.

The hatha yoga tradition is equally enigmatic. The main texts appear to date between 1400 to 1800. The HATHAPRADĪPIKĀ has the flavour of a text written by someone actually practising a spiritual discipline. The ŚIVA SAMHITĀ, the GHERANDA SAMHITĀ, the GORAKṢAŚATAKA and other texts have a distinctly literary or philosophical flavour. There is no tradition of actual practice coming from these texts although there have been serious attempts at revival or creation of a practice tradition based on these texts by Swami Kuvalayananda, founder of the Lonavla school. 11

The Nātha or Kanphaṭa yogins are often said to be the origin of the haṭha yoga tradition. <sup>12</sup> The legends about them, however, are replete with magical practices, narcotic drugs, rejection of society and initiation with a mantra. The Nātha tradition is difficult to reconcile with the haṭha yoga tradition which is commonly taken to refer to an intensive physically oriented discipline. Many of the great Nātha yogins, such as Matsyendranāth, are also claimed as Buddhist yogins.

A fascinating documentation of hatha yoga or tantric yoga practices does exist in the book *Hatha Yoga*<sup>13</sup> by Theos Bernhard which documents his learning that took place sometime in the 1940's. In his book, he supplements a traditional oral teaching with illustrative quotations from the standard hatha yoga texts. The content of the teachings he learned will be examined later. There are distinct similarities with the Nātha tradition and with ideas that developed in purāṇic times presumably from the Pataṇjali tradition. This is virtually the only documentation of a practice tradition and it is linked to the textual tradition by Theos Bernhard who supplements his oral teachings with the appropriate textual source for them.

Two collections of various texts on yoga are available — the YOGACINTĀMAŅI,<sup>11</sup> composed by the Royal Preceptor (*nājaguru*) of Gajapati Pratāparudradeva of Orissa (1497-1539), which is rich in purāṇic references and the YOGAKARŅIKĀ<sup>15</sup> entitled "An Ancient Treatise on Yoga" which draws primarily on tantric sources.

#### MODERN PRACTICES OF YOGA

The practice of yoga flourishes in almost every corner of the world today but not necessarily in the forms that might be expected. The meditation practices and spiritual disciplines practised today do not appear to look back to ancient tradition. Rather, they seem to be some sort of response to modern civilization. While practice of prāṇāyāma appears to be superficial and in decline, the practice of āsanas has blossomed. B.K.S. Iyengar has been the vital force in the popularization of āsanas all over the world. His book, Light on Yoga, first published in 1960 gives over two hundred āsanas with illustrations. This book served the popularization of āsanas as no other book did before that because of the number of āsanas shown, the clear no-nonsense descriptions and the obvious refinement of the illustrations. He dedicates his book and his learning to his guru, Krishnamacariar. The āsanas shown in this book can be traced to Krishnamacariar but not beyond him (this will be examined in detail later).

The āsanas themselves are not unknown, for a similar set of āsanas with different names <sup>17</sup> was shown by Swami Vishnudevananda, published in his book *The Complete Illustrated Book of Yoga.* <sup>IF</sup> He was a student of Swami Sivananda, a dravidian belonging to the Diksitar family, the traditional custodians of the Cidambaram temple. He must have inherited their traditions.

Swami Yogesvarananda brought out a book in 1970 entitled First Steps to Higher Yoga<sup>19</sup> containing 264 āsanas.<sup>20</sup>

Where do these āsanas come from? Legend speaks of 84,000<sup>21</sup> āsanas. Patanjali, the traditionally accepted and oldest source of the yoga tradition, has none. The *HATHAPRADĪPIKĀ*, the basic text on hatha yoga, has only 15 āsanas and the other texts have only a few more.<sup>22</sup> This total absence of connection between the traditional sources and modern traditions does not help us to understand the continuity of the yoga tradition.

The yoga textual tradition is not the basis of modern practices of yoga. In fact, scholars of the textual tradition distinctly denigrate or ignore modern yoga practices. But there is a strong, continuous and diverse movement of serious yoga practice which does demand attention. The modern tradition, as mentioned, is strong on āsanas. Are the āsanas really part of the yoga system or are they created or enlarged upon

in the very recent past in response to modern emphasis on movement? Modern practitioners of yoga have not been of much help. Most of them have indiscriminately alleged the support of ancient authorities in order to lend authenticity to their own practices. In fact, their practices have no real textual justification and there is no continuous tradition of practice that can be traced back to the texts on yoga.

# THE SUBJECT AND SOURCE OF THE PRESENT STUDY

The āsana tradition is the subject of this study. A study of the evolution of the āsana tradition, its relation to older yogic textual traditions, to yoga practice traditions and to exercise systems current during the period of our study that have contributed to that tradition as well as its relation to the particular textual tradition to be traced here provides insight into the history of the āsana tradition. Through that a further insight into the history of yoga itself is inevitable as the pattern of evolvement unfolds. The history of yoga lacks virtually any kind of historical continuity apart from that of the sparse texts on yoga which are far apart in time, lacking in substantial idea content between them, and without the context of a surviving practice or scholastic tradition. Perhaps this is why this area has not attracted serious historical attention.

The obvious direction to turn to is the performance tradition in the hope of establishing some sort of meaningful continuity through a reexamination of sources and through the reconstruction of performance tradition. Until now, no textual source for seriously documenting an āsana tradition has been uncovered. The textual source presented here is a part of the "ŚRĪTATTVANIDHI" manuscript in the Mysore Oriental Institute. The illustrations are from the Maharani's copy of the "ŚRĪTATTVANIDHI" and from the "HAŢHAYOGA PRADĪPIKĀ"23 both manuscripts from the Sarasvati Bhandar Library, the private library of His Late Highness Sri Jayachamarajendra Wodeyar, and presented here by the grace of His Highness Srikantadatta Narasimharaja Wadiyar. The illustrations are of 122 asanas found in the yoga section of the "ŚŖĪŢĄŢŢŲĄŊĮDHĮ". The "ŚŖĪŢĄŢŢŲĄŊĮDHĮ" is attributed to Mummadi Krishnaraja Wodeyar who lived from 1794 to 1868. The illustrations of āsanas are taken from the "HAŢHAYOGA PRADĪPIKĀ", a compilation of different yoga texts. The date of this manuscript is not ascertainable.<sup>24</sup> The illustrations of the yoga asanas in the "ŚRĪTATTVANIDHI" at the Oriental Institute are unfinished.<sup>25</sup> The figures have not been shaded and colour has not been added to the seats and the vibhūti marks as in

the other manuscripts. This text provides a unique documentation of a diversity of āsanas from an earlier date than the modern texts—approximately 150 years earlier. It is unique in its concentration on āsanas.

The Mysore Palace is not merely the repository of this important text on yoga; the Mysore Palace also patronized Krishnamacariar from whom the most popular yoga tradition and practices of modern times have arisen. This did not come directly through him but primarily through the teachings of B.K.S. Iyengar, his student.

This textual source and the historical material provide a vital link for the student of the history of yoga. However, they raise more questions than they answer.

Before beginning a more detailed examination of the history of yoga and āsanas, a description of the ŚRĪTATTVANIDHI and its origins is necessary. The manuscript is a compilation of dhyānaśloka-s, meditation verses, probably compiled from the Purāṇas, describing the iconographic details of deities that are worshipped or meditated upon. In addition, it contains sections on games, animals, music, ragas, yoga and so on. The manuscript, attributed to Mummadi Krishnaraja Wodeyar, initiates the Mysore School of Painting.

Mummadi Krishnaraja Wodeyar was the greatest patron of the arts in Mysore. The artisans and scholars of the Vijayanagara kingdom had fled to Mysore and Tanjavur with the collapse of that empire. During the reign of Mummadi Krishnaraja Wodeyar there was a renaissance in Mysore of painting, music, literary productions and architecture. Over sixty literary productions, many of them artistically illustrated, were attributed to the Maharaja alone. He assumed the throne at the age of five years and was deposed in 1831 by the British for incompetence. His predecessors and his successors all contributed to this period of intense artistic activity. The ŚRĪTATTVANIDHI is one of the finest products of the Mysore Royal Court. Standards of music and art initiated there continue even today. The Mysore court patronized Krishnamacariar whose yoga system, through B.K.S. Iyengar, has spread over the entire world. The ŚRĪTATTVANIDHI is indicative of a long tradition of interest in yoga prior to Krishnamacariar.

# DEVELOPMENT IN THE PHILOSOPHICAL YOGA TRADITION FROM PATAÑJALI

Yoga is one of the traditional orthodox philosophical disciplines in In-

dian thought. If its development as a school is to be considered, then the evolution or line of thought in other śāstras or philosophical disciplines could be examined to compile a set of expectations for the yoga śāstra as well. Each śāstra, in its beginning stages, tried to present a complete metaphysical system. For example, nyāya, or logic, presented a range of categories from gross matter to divinity. As this school of thought developed, however, many of these categories became mere appendices; the real concentration of the logic school was on the process of inference itself. In the case of Vedānta, the proofs of Brahman and the various corollaries of that dwindled in importance beside the establishment of mithyātva or illusoriness or absurdity of any conditional proposition.

In the scheme of the śāstras as awhole, yoga enjoyed a unique position. It was regarded as a metaphysical school or distinct philosophical position but it was also regarded as the means for pursuing virtually any metaphysical discipline. As a means though, the metaphysics of yoga, specifically the acceptance of duality in the form of *purusa* and *prakṛti*, was rejected by Vedānta<sup>27</sup> and *Nyāya*. The limbs or constituent parts of this yoga were given by Patañjali as:

yamaniyamāsanaprāṇāyāmapratyāhāradhāraṇādhyānasamādhayaḥ²\*

[the eight limbs of yoga are yama (restraints), niyama (observances), āsana (yoga positions), prāṇāyāma (breathing practices), pratyāhāra (withdrawal of the senses), dhāraṇā (concentration), dhyāna (meditation), and samādhi (realization)].

Speculation on the nature of the reduction to essential elements in the yoga śāstra comparable to the evolution in the other śāstras as outlined above, would remove yama and niyama, the restraints and observances, first. Āsana, or movement and stillness, which involves both the voluntary and the autonomic nervous system, would make yama and niyama superfluous. They are contained in the idea of movement itself. When the idea of movement is extended in this fashion, prāṇāyāma would probably either be considered as part of the concept of āsana or the culmination of āsana evolvement having as its scope the refinement of movement in the process of breathing. The other categories, pratyāhāra, dhāranā, dhyāna, and samādhi, could be subsumed under samādhi as, in fact, they are to a large extent in the text itself. In the text, they are treated as contributory practices to samādhi and ultimately become part of it. The next step would be the elimination of āsanas since prāṇāyāma would

be the conclusion or final stages of movement. As we have seen, from the very lack of textual information on them, from their treatment as subsidiary to either *prāṇāyāma* or *samādhi*, āsanas have had a doubtful status in the history of yoga as a whole. Then, if *samādhi* is the end of yoga, āsanas too could be eliminated and *samādhi*'s causal factor (yoga is, traditionally, a means after all), *prāṇāyāma*, could be considered the very essence of yoga.

YOGA CINTĀMAŅI by Sivananda Sarasvati states prānāyāma evābhyāsakrameṇa pratyāhāradhāraṇādhyānasamādhiśabdenocyate, 31 prāṇāyāma, merely by increasing its practice intensity, is called by the name pratyāhāra, dhāraṇā, dhyāna, and samādhi. This is quoted in the commentary IYOTSNĀ on the HATHAPRADĪPIKĀ.35 YOGACINTĀMANI gives as its support for this VASISTHA, 36 DATTATREYA, 37 and SKANDAPURANA 38 and goes on to quote exact measures and details for when prānāyāma becomes pratyāhāra, dhāraṇā and so on according to these purāṇic sources. These measures refer to the length of the kumbhaka or retention of breath in prāṇāyāma. Vijnāna Bhiksu in the YOGAVĀRTIKA<sup>39</sup> on YOGASŪTRAM 3.1, 2 and 3 refers to these ideas in his commentary on Patanjali on these terms and quotes the GARUDAPURĀŅA<sup>40</sup> as authority for these exact measures. In Hatha Yoga, Theos Bernhard makes reference to actual practices in which he was required to suspend the breath for one hour, the minimum requirement for samādhi. Theos Bernhard goes on to say "...it is easy to understand why samādhi is so seldom achieved. The discipline is too severe." The tradition of prānāyāma has largely died out in modern times since yoga has obtained the popularity of the masses: the decline in practice is due to the spread of an exacting discipline into the general population. However, the one limb that has flourished is the asana tradition.

# THE ASANA TRADITION

If āsanas are going to be the culmination of the yoga tradition or the touchstone through which the tradition has been preserved, they will have to be examined in detail, shown to have a solid basis and shown to have some sort of "mystique" that enables them to be considered as the legitimate vehicle of a tradition that must be taken seriously either by the mere fact of its survival or by the compelling nature of its present evolvement. A glance at the pictures in almost any of the myriad books on āsanas or yoga should be enough to make anyone suspect that they might

not make it to heaven or anywhere else they might be going on the āsanas illustrated there.

Furthermore, records of āsanas will need to be cross referenced in order to try and trace some kind of historical continuity that would serve as the basis for documentation of a historical tradition of āsanas. This will require tracing names and comparing the āsanas themselves, where possible, independently of the names.

What other sources could serve for such an investigation?

The vyāyāmaśālā-s, literally gymnasiums, are the indigenous exercise arenas in the older cities of India run by the ascetic orders and by the garadi or wrestler orders. These continue to be popular even today and represent a whole substrata of exercise that would be worthwhile examining. These vyāyāmaśālā-s are places of exercise routines that are primarily aerobic in nature. The movements practised in these places incorporate muscular contraction and repetition. The exercise systems of the West, coming from Grecian athletics, are based on muscular contraction. Grecian athletics itself had military origins; its aim was the development of musculature on a movable limb in order to impel a weapon effectively beyond the limits of the body. But the vogic system of movement is not based primarily on muscular contraction. It is based on stretching. Furthermore, it centres on the spine and not on the limbs. Muscular contraction does play a part in it, but only an initial part. Yogic movement requires that the initial movement develops into stretching and culminates in balance and relaxation.

The word for exercise in Sanskrit is  $vy\bar{a}y\bar{a}ma$  ( $s\bar{a}l\bar{a}$  in  $vy\bar{a}y\bar{a}mas\bar{c}l\bar{a}$  literally means "hall"). Etymologically, the word consists of two parts, the prefix vi, which indicates separation and the root i, which means "to go". Thus the word literally means something like "to go apart", something like "stretching". Is the distinctive nature of yogic movement inherited from an indigenous exercise system which preserves the clue to its basic nature only in its name today?

This concept of stretching can be examined through Patañjali's sūtram prayatnaśaithilyānantasamāpattibhyām:<sup>42</sup> (āsanas are accomplished) by relaxing or loosening the effort and by meditating on the endless. Effort or muscular contraction is required initially to acquire the position. This involves the conscious willing of the mind, the voluntary nervous system and then, in the accomplishment of that movement, the

autonomic nervous system, the unconscious, takes over. Every movement requires conscious volition and the unconscious content which determines exactly how that movement is accomplished.

As an aside, to extend the idea of the unconscious further, it might be added that the prime determinant of movement pattern is habit; habit is primarily the effect or consequence of all past influences on the body/ mind and matures as unconscious.

In order to get rid of or transcend these conscious and unconscious applications of the mind or nervous system on movement capacities, the sūtra, after referring to them through the word prayatna (desire to move being conscious and the action of moving being largely unconscious), calls for śaithilya, loosening, relaxing or letting go, for stretching beyond the trammels of the mind until we find balance, the awareness that is not "verted through constrictions or objects but is our basic nature, the state of unhindered perfect balance, Patanjali's anantasamāpatti or meditation on the endless. This is the only way that one can transcend the conditioning of past habits recorded in the unconscious or involuntary nervous system. The prerequisite for relaxation is effort, of course, as only a muscle that is worked is able to relax (that is, there is a distinction between dormancy and relaxation).

In other words, each movement begins with effort, matures into stretching to reach an ultimate position, then recedes from that to attain balance which is thus a form of transcendence or revelation. The basis of this conception of movement is the revelational method of learning employed in all Indian metaphysical philosophical systems. The metaphysical presuppositions that have made such an idea of movement possible are basic to most Indian religious-philosophical thought. Patanjali's sūtra explains the basic principle of yogic movement. It is a functional definition rather than descriptive or exclusive. Here "transcendence" serves as the necessary "mystique".

The very word "āsana", etymologically, means to sit, rest, to come to rest. 44 It is formed from the verbal root as meaning to sit. But the word "āsana" has been used far more promiscuously than this basic etymological sense. It is used to refer to positions in archery and wrestling. 45 It is also used generally to refer to a seat and occasionally to thrones. In fact, even in respect of yoga, only a few āsanas are referred to in older texts and most of these are āsanas that are conducive to meditation or seated

worship. However, the force of the word *prayatna*, in Patañjali's sūtra, seems to indicate something contrary to the idea of "coming to rest". However, it could not be construed as being in conflict with the definition given in the previous sūtra. Therefore the word would suggest a system of āsanas which includes more āsanas than the sedentary meditation positions found primarily in later texts.

The HATHAPRADĪPIKĀ<sup>46</sup> does refer to āsanas that would not be used merely for meditation. But the general thrust seems to be towards meditation in that work. It is not possible to postulate a developed asana practice from that text or other texts from which the hatha yoga tradition is assumed to have arisen. Theos Bernhard<sup>47</sup> used the asanas to build up skills in sustained effort and concentration that were related to later meditation practices. The asanas, extended for long periods of time, were used as thresholds. That is, a time limit or repetition limit was set for a specific practice; when that was accomplished one entered on the next practice. Often, a particular limit was presented as proof of the requisite strength, both physical and psychological, to continue on in the next phase of teaching. The extensions of time referred to in the purāna-s in regard to prānāyāma are here applied to āsanas as well. Bernhard's book is our only document of a yoga system in actual practice. Theos Bernhard lays the basis for the mystique of yoga, the powers and the meditation states, in the physical as one would expect in hatha yoga. The asanas become a vehicle or means for building up will power or determination, used as a goal that one must transcend by extraordinary physical and mental determination.

The Nāthas add an interesting dimension to the mystique:

What is the good of begging if a man has no belief? Only those in love with death can acquire jog. Good men subdue the passions by riding on the horse of patience and holding the reins of remembrance. Jog means to be dead when alive. One has to sing the song of nonentity using one's meagre body as an instrument. One's self has to be entirely absorbed. You will never be able to undergo jog. What is the use of asking for it? Child, listen, God has made his abode in this body of dust. He is in everything as a thread through beads. He is the breath of life in the living. He is, as it were, the spirit of bhang and opium. He is the life in the world as the (blue) colour in the indigo. He permeates everything as blood runs through all the bodies of men.<sup>48</sup>

One point should be noted here. It is the body which is the instrument through which spiritual aims are achieved. This is hatha yoga. The Nātha statement is an uncompromising insistence on a spiritual discipline. But the suggestions and viewpoints are very different from those of righteous and enthusiastic practitioners of hatha yoga today who treat the āsanas as a symbolic-magic complex under a pseudo-scientific garb.

It seems that the concept of āsanas as a medium of exploration of the conscious and unconscious mind has been lost sight of. As illustrated, Patañjali and the Nāthas seem to use that as the main vehicle of their doctrine. Theos Bernhard documents the practice of this concept giving descriptions and details of each of the thresholds as the purānic sages did. He even went one step further and gave his own evaluations after successfully completing each practice assigned to him.

One would have expected the development of yoga to have continued the direction of the thresholds as that set standards for the ultimate achievements of samādhi and the intermediary stages. Furthermore, in the natural evolution, one would have expected some kind of refinement in that practice. The most obvious concentration of the refinement would have been towards precision in āsanas. Even if the thresholds would have been abandoned because of their seemingly extreme demands or because of the loss of standards in the kaliyuga, precision in āsanas would have been an expected dimension of study for those still interested in yoga as a spiritual discipline. But we find few records indicating refinement, although a case for that could be made by critically considering the photographs of āsanas found in Theos Bernhard's book.

It is only recently, through the work of B.K.S. Iyengar, that this direction has been taken up. In fact, his work is a reformation of the āsana system that he was originally taught. He has re-ordered the āsanas considering the physiological nature of the movement in each āsana individually and insisted on a principle of precision that is not found or cannot be determined from the older texts on yoga or even in the modern books of his contemporaries. His western students have gone even further with the concept of precision drawing on the understanding of movement, muscle function and anatomy built up in the physiotherapy and functional anatomy schools of the West.

In other words, the asanas become complete in their own right, they have their own indigenous "mystique". The realization of that "mystique"

will be in the complexities of the movement itself — a suitable object considering the complex psycho-physical nature of movement, stillness and balance. This is in distinction to, but at the same time partakes of, the earlier mentioned symbolic-magic treatment of āsanas, the use of them as a means of exploration of the conscious and the unconscious and the use of them as thresholds or vehicles of transcendence.

In most popular books on yoga today there are persistent references to the therapeutic value of asanas. It is easy to understand why the therapeutic value of asanas has attained a place of prominence. Obviously, people will be attracted to a particular asana which promises certain curative results to say nothing of the religious concept of the healer. But this presupposes a direct cause-effect relation between an illness and an āsana. If āsanas are considered from a therapeutic point of view at all, then they must be considered within a holistic framework. The therapeutic cause-effect relation is a later superimposition on what was originally a spiritual discipline only. In a holistic system, instead of working with a particular symptom, the many asanas are used to cleanse the body and strengthen its defence system in order to eradicate sickness. Any attempt to use a specific āsana to alleviate a certain symptom is another use altogether of the asana system; it applies it with psychological placebo effects which, indeed, cannot entirely be discounted either. The many textual indications of therapeutic values and the experience of serious practitioners of yoga make this a prominent feature in yoga practices of today. The listing of therapeutic values in connection with asanas is really part of the phalasruti tradition of sastric and popular Indian thought; it supplies a good reason for doing some particular thing. There are much older yogic connections with medicine through such concepts as the prāṇa doctrine. 49

# THE MODERN ĀSANA TRADITIONS

Why is there such a paucity of textual information or any information on āsana traditions? It is possible to trace a sketchy line of evolution of the prāṇāyāma tradition through purāṇic times noting trends of refinement, classification and precision. But the āsana tradition is not so clear. A rich modern āsana school exists which has been refined, is carefully classified and has developed a precision which is manifest only when something is considered as meaningful in its own right. But between the modern schools and the textual material we have only Theos Bernhard's record.

## B.K.S. IYENGAR'S ĀSANA TEACHING

B.K.S. Iyengar in Light on Yoga<sup>50</sup> lists two hundred asanas. Many of these āsanas however are variations within a posture and by grouping such variants under a single asana the list could be reduced quite easily to about fifty principal asanas. 51 Twenty-three asanas are named after different objects like mountain, tree and so on. Another thirty-three are named after deities or legendary figures. Twenty-two are named after animals and eleven are named after different states of the mind. Seventeen are named after birds. Three are meditation positions. An overwhelming eighty-three asanas are simply descriptive of a particular position as "one foot in the air bow posture". 52 This is only a rough classification because some of them belong to one category but their variants have descriptions added that would make them belong to some other category. It would be expected that an emphasis on asanas and precision would favour mere descriptive names. Many of the animal or object names might be used to indicate a particular power in that being that is acquired from taking the position named thus. It would also be probable that legend names and other names would be retained to give authenticity and respect from an older tradition. This would lead one to suspect that the simple descriptive names might represent asanas that have been developed later.

How are we to trace our āsana system? Pattabhi Jois in Mysore teaches the same āsanas as B.K.S. Iyengar. The systems are different; B.K.S. Iyengar thoroughly reformed the system that he learned though the āsana content is common. Pattabhi Jois claimed that he, not Krishnamacariar, was Iyengar's guru. Krishnamacariar did have many different teachers working for him. They would have been teaching his yoga system though, therefore he would receive acknowledgement for that. Pattabhi Jois learned from T. Krishnamacariar for 18 years and claims to teach the same āsana system that he originally learned.

But, āsanas similar to those that Iyengar teaches occur in the book by Swami Vishnudevananda.<sup>53</sup> Swami Vishnudevananda claims Swami Sivananda as his guru. And there are āsanas in other traditions that are common with this fund as well.

Aside from that, there is a certain amount of historical material from the Palace that indicates older sources. These materials do not necessarily indicate a continuous tradition preceding Krishnamacariar from which he would have descended but they must be examined together with the modern books that seem to derive from other traditions.

# PATTABHI JOIS'S ĀSANA TEACHING

The āsana system taught by Pattabhi Jois is an arrangement of āsanas into three distinct groupings of primary, intermediate and advanced asanas<sup>54</sup> with their vinyāsa-s.<sup>55</sup> The vinyāsa-s are movements between āsanas. The first six vinyāsa-s are part of the sūryanamaskāra (sun salutation movement), the next few are the asana itself. The reversal of the first ones follows and then a repetition for both sides (for an asana done working on one side and then the other) adding up to a number of vinyāsa-s that varies depending on the particular āsana. 56 These vinyāsa-s become more elaborate in advanced asanas. The asanas are held for counts of breath which increase with skill and endurance. There is an elaborate and confusing system of inhalation and exhalation with each asana. Students learn the series and repeat the same asanas every day with their vinyasas and breath routines adding a new asana when capable. This usually involves about two and a half hours of continuous movement to complete one of the series and is very strenuous. Pattabhi Jois published a book in Kannada called the YOGAMĀLĀ.<sup>57</sup> The āsanas have virtually the same names as those given by Iyengar in his Light on Yoga.58

# B.K.S. IYENGAR'S REFORMATION OF THE JOIS/KRISHNAMACARIAR SERIES

Iyengar re-arranged the series into groups of standing āsanas, (lateral movements of the spine), forward bends, backbends, twistings, hand balancings and inversions. He discarded the *vinyāsa* systems and the breathing routines commenting in his book on *prāṇāyāma* that they distracted from the āsana itself.<sup>59</sup> He held the āsanas for extended periods of time. He eliminated the "continuous movement" sequences built up through the *vinyāsa*-s which were a prominent feature of the old system. He introduced ideas of precision, penetration and introspection into the āsana system.

## KRISHNAMACARIAR'S YOGA TEACHING

Krishnamacariar was appointed at the Mysore Palace in the early 1930's to teach yoga to the Arasu boys, the maternal relatives of the royal family. Through the patronage of Nalvadi Krishnaraja Wodeyar, he opened a Yogaśālā or Yoga School which continued until 1950. He worked intensively on this and on the promotion of yoga (called "propaganda work"

at that time). Already in 1945 there are complaints of lack of interest in the yoga school recorded in the Palace archives. The numbers of students declined until finally the school was closed.

During that time Krishnamacariar wrote his first book on yoga called YOGAMAKARANDA,<sup>60</sup> the publication of which was paid for by His Late Highness. There are no indications of where he originally learned yoga. However, in the Palace archives, there exists a copy of the original preface to his book. This preface was subsequently scrapped and replaced. It reads:

The author, while yet an urchin, had the unique privilege of being taught 24 āsanas and blessed by his Holiness, the late Sri Narasimha Bharati Swamigalavaroo of Śṛṅgeri Muṭṭ. What he had learnt during his boyish days the author kept in his memory and practice and in later years he had an opportunity of being trained in Yoga Śāstra in accordance with the prescribed canons of Prāṇāyāma and the several vinyāsas by Sjt Ramamohan Brahmacari Guru Maharaj of Mukta Narayan Ksetra (Banks of the Gandaki<sup>61</sup>).

(Mysore Palace Archives)<sup>62</sup>

The Śṛṅgeri Maṭha was definitely a place of learning in those days. Krishnamacariar may have attended the Pāṭhaśālā, the traditional Sanskrit school there and there may have been courses in yoga. One would not have expected serious yoga teachings though in this advaitin centre.

Theseries of over two hundred āsanas found with Iyengar and Pattabhi Jois are not shown in this book nor in his subsequent books. <sup>63</sup> Thirty-eight āsanas are illustrated. <sup>64</sup> Simple āsanas are shown together with very complex advanced āsanas. Pattabhi Jois also mixes āsanas indiscriminately in this way. Krishnamacariar shows standing āsanas, balancings, backbends and forward bends but not all that must have been known to him. It is stated in this book that this is the primary book on āsanas suggesting that he knew many more āsanas. <sup>65</sup>

He gives the therapeutic results<sup>66</sup> distinguishing the results for men and women. He gives details of the *vinyāsa-s*<sup>67</sup> to be done with each āsana and these compare with those given by Pattabhi Jois and with the breathing instructions. He states the length of time āsanas are to be held; sometimes ten minutes, sometimes fifteen.<sup>68</sup> This is a significant point as this becomes systematized to a single repetitive breath time common for all āsanas with Pattabhi Jois and with Krishnamacariar's later teaching.

Part of Iyengar's reform consists of holding individual āsanas for extended periods of time. The āsanas in his book do not compare with the primary series of Pattabhi Jois. Therefore it seems logical to assume that the form that we find in the series of āsanas with Pattabhi Jois was developed during Krishnamacariar's period of teaching. It was not an inherited format.

He gives a bibliography in his book.<sup>69</sup>

# KRISHNARAJA WODEYAR — STUDENT AND PATRON OF YOGA

The Wodeyars were closely connected with the British at that time. The British had restored the ancient Wodeyar royal family who had been living in seclusion in Mysore to the throne again in 1799 and they were politically indebted to the British as well as culturally impressed. They were particularly interested in reform of the education system and in the arts and music in an Indian context. They were impressed with British prowess and superiority. The exercise system prescribed for the development of the Crown Prince, Krishnaraja Wodeyar, was a combination of the indigenous Indian exercise system and western gymnastics. This seems to set the tone for the synthesis that will be illustrated later on and allow us to examine the previous records, specifically the "ŚRĪTATTVANIDHI" manuscript, with this concrete example in mind.

In order to understand the development and continuance of this yoga school or tradition, we must now turn to its foremost patron, Nalvadi Krishnaraja Wodeyar, the Maharaja of Mysore, at the time of the inception of the Yogaśālā in 1930.

Krishnamacariar was his yoga guru. Initially, he had been installed to teach yoga at the Palace. Eventually, as mentioned, Krishnaraja Wodeyar appointed him to establish and operate the Yogaśālā, an independent yoga institution. Subsequently Krishnamacariar taught yoga in the Pāthaśālā, the traditional Sanskrit college in Mysore.

ĀĻIDASWĀMYAVARU<sup>70</sup> describes the regular exercise routine of the Crown Prince, Krishnaraja Wodeyar, as a child. There are pictures of him with a set of parallel bars with his companions and a description of the exercise and gymnastics that he attended regularly. One further record of Krishnaraja Wodeyar's yoga practice exists; it is an eye witness account of his routine found in MAISŪRU MAISIRI,<sup>71</sup> an artificial verse

biography of Krishnaraja Wodeyar from 1933. It contains a description of āsanas done before Krishnamacariar's time. Unfortunately, there are no details or records of his learning under Krishnamacariar.

In fact, there are no Palace records earlier than 1897 of patronage or practice of yoga because of the fire of February 28, 1897 when large portions of the old Palace, including all the Palace archives, were destroyed. Therefore, even though the "ŚRĪTATTVANIDHI" manuscript comes from an earlier period, the accompanying records that would have documented an accompanying tradition, patronage or even the circumstances connected with the manuscript do not exist.

It appears that Krishnamacariar was given the old gymnastics hall containing gymnastic apparatus and ropes hanging from the ceiling as his yogaśālā. The Palace archive records show that Krishnaraja Wodeyar was interested in the promotion of yoga and continually sent Krishnamacariar around the country to give lectures and demonstrations. These lectures often included information on health and the therapeutic aspects of āsanas. Testimonials of persons cured were presented and such records are still found in the Palace archives. Krishnaraja Wodeyar provided funds for the publication of Krishnamacariar's book and funds as well for two thousand feet of film to be shot of B.K.S. Iyengar in Pune by Captain V.B. Gokhale. Iyengar was eventually deputed by the Maharaja to teach in Pune.

## THE MYSORE PALACE GYMNASTICS TRADITION

Fortunately, a manual of the gymnastics exercise system survives today, the VYĀYĀMA DĪPIKĀ,<sup>73</sup> Elements of Gymnastic Exercises, Indian System by S. Bharadwaj. Bharadwaj acknowledges the help of Veeranna, previously mentioned, in the Kannaḍa introduction (it is not mentioned in the English introduction) and it is probable that Bharadwaj was Veeranna's student. Nalvadi Krishnaraja Wodeyar's gymnastics teacher was Veeranna, installed at the Palace from 1892 to 1901. Bharadwaj claims the book is an attempt at the revival of Indian exercises.<sup>74</sup>

The VYĀYĀMA DĪPIKĀ is a compilation. Under the divisions of exercise Bharadwaj states that English exercise consists of gymnastics, trapeze, parallel bars and so on whereas the Indian system consists of bodybuilding, wrestling and the use of weapons.<sup>75</sup> In contradistinction to indigenous texts on exercise found in the Indian wrestling community

which tend to stress strengthening effects on different parts of the body in isolation, <sup>76</sup> Bharadwaj stresses the effects on body and mind of exercise and the specific effects of particular exercises. In other words he gives therapeutic results. Chapter 1 of the VYĀYĀMA DĪPIKĀ is on walking, running, hopping and jumping. Chapter 2 is on the danda exercises. The danda exercises are variations of push-ups. They are a very old series of exercises and occur in yoga as sūryanamaskāra-s. They can be broken down to include individual asanas such as tadasana, padahastasana, caturangadandāsana, and bhujangāsana. They appear to be the primary foundation for Krishnamacariar's vinyāsa-s. They are used by Indian wrestlers and are probably the core of indigenous Indian exercise. Chapter 3 is a series of kneebends or squatting exercises. Chapter 4 is a series of sitting leg exercises for strengthening the knees. Chapter 5 is a series of exercises "to make the body light" and Chapter 6 contains finger exercises, dumbbell exercises and calisthenics. Chapter 7 deals with parallel bars.

The text is a reflection of the spirit of the time which tried to draw the best from as many sources as it had access to and to give them some kind of reasonable explanation which followed the imported metaphysic of a sound mind in a sound body.<sup>77</sup> It is a compilation attempting to be a synthesis.

Chapter 5 of the VYĀYĀMA DĪPIKĀ is of particular interest here. It illustrates two variations of an exercise called *vālvarase*, exercise against the wall. The first of these is called *ūrdhvadhanurāsana*<sup>78</sup> in Iyengar's book and is a backbend done against the wall in Iyengar's system as a preparation for advanced backbends. The second variation does not have a specific name in Iyengar's book but is an exercise taught by him called "walking down the wall". 79 It is another of his preparatory exercises for advanced backbends. These are not shown in his book but are part of his actual teaching. There are two variations called neldamēlē kalpaņi and godemēlē kalpani<sup>80</sup> which are named mandalāsana in Iyengar's book but are done disparately on each side rather than continuously as in Iyengar's book, one from the floor and one from the wall. These probably originate from the wrestler's exercises done on an oiled post. The text also mentions a handstand against the wall called adhomukhavrksāsana by Iyengar. The text lists mayurāsana by that name. Mayurāsana is one of the āsanas referred to very early in yoga literature on āsanas.81 The text men-

tions a *kattari varase* which is referred to by Iyengar in balancings and other places as *aṣṭāvakrāsana*, this exercise being a half *aṣṭāvakrāsana* repeated on each side. *Maṅgaṇṇu*<sup>82</sup> is dropping back from a handstand and coming back up. This is one of the very important backbend movements taught by Iyengar but not shown separately in his book. Beside that is *hiṅgaṇṇu*,<sup>83</sup> the renowned *viparītacakrāsana* of Iyengar's system. This movement is perhaps the finest of Iyengar's movements and forms almost the centre of his teachings on backbends. Needless to say, it is not found in any other yoga book that shows āsanas. The illustration in the *VYĀYĀMA DĪPIKĀ* shows a student helping another in the movement.<sup>84</sup> This is exactly the way that the movement is taught by Iyengar. *Sidhivarase* is known as *bakāsana* in the yoga system and is included in the series of movements called balancings; *jhūla* is *lolāsana*. The *daṇḍa* movements illustrated in the text, as mentioned before, are most reminiscent of Krishnamacariar's *vinyāsa*-s and Iyengar's series called "jumpings".

It is quite clear that the yoga system of the Mysore Palace from Krishnamacariar is another syncretism drawing heavily on the gymnastic text, but presenting it under the name of yoga. Significantly, specific movements found in that text are taught in the yoga system but are not named — they form part of the preliminary, or "opening", exercises done before the main asanas in the series. Politically, the yoga exercise system is an exercise system that is indigenous like the danda exercises but less obviously foreign than the gymnastics system. Furthermore it has incorporated into it the major parts of the gymnastics system. But there is a more exotic element in the yoga system than the danda exercises popular amongst the wrestlers and quite as dull and out of vogue as pushups and sit-ups in the West. On the yoga exercise system, the whole metaphysics and mystery of yoga can be grafted on without question. This grafting had already occurred when Krishnamacariar wrote his first book. He drew on yoga literature as if it were part of his practice and his experience.

There is great distance between the intense reform movement presented here — the movement toward making yoga something for ordinary people and the traditional ideas of the ancient yogi superman. Perhaps one should recall the searches of Dayananda Sarasvati who spent 9 years in the late 1800's wandering through the Himalayas searching for yogis of the second sort without any success and having come across the

HATHAPRADĪPIKĀ and other texts threw them away considering them perverse. 85.

## THE MYSORE PALACE WRESTLING TRADITION

Before discussing the āsanas in the "ŚRĪTATTVANIDHI", we should look briefly into the exercise systems of the wrestlers. One of the few older texts on the wrestlers is the MALLAPURĀŅĀ. The manuscript of that text is dated 1640 but the text, according to the manuscript editors, is of a much older date, from the twelfth or thirteenth century. The wrestlers, originally armed brahmins from Gujarat, migrated to places where royal patronage was available, especially since they partook in royal ritual at the time of the dasara festival. Mysore was one of the places to which the wrestlers migrated and a community of Jeṭṭi-s settled in Mysore. The MALLAPURĀŅĀ gives the exercises that were done at that time, some of whose names can be traced to later texts and practices.

Chapter 10 of the MALLAPURĀNA gives details of sixteen groups of exercises called śrama-s. These are 1) Rangaśrama or wrestling itself; 2) Stambhaśrama or exercises on a pole or pillar. Four types of pole movements are listed; one group is on a large pole fixed in the ground and oiled, another on a pole which is like a stick, a third group is on a pole system with two more poles suspended from that and the fourth is with a long cane. These seem to have fallen into disuse in Mysore except for the large oiled pole in the ground which is used for practising grips in the garadi-stoday. 3) Bhāramanikaśrama (unknown); 4) Śvāsaþrenaikaśrama are exercises for stamina such as running, skipping and so on; 5) Sthapitaśrama, perhaps exercises done erect; 6) Uhāpohaśrama is said not to be an exercise; 7) & 8) Guru (heavy) and laghu (light) Gonitakasrama are stone rings or weights fastened on poles that are twirled around the body in various ways; 9) Pramada is exercises with the use of clubs; 10) Amardankiśrama seems to be a form of massage; 11) Asthadānaka is a danda exercise for the lower parts of the body; 12) Kundakarşank is some sort of calisthenics with circular movements; 13) Anyakrtkaraśrama (unknown); 14) Jalaśrama is swimming; 15) Sopānārohana is climbing steps and pyramid building; 88 16) Bhojanordhavabhramanika is assumed to be another type of calisthenics.

Of great interest in the MALLAPURĀŅA is a list of āsanas in Chapter eight. 89 One plus seventeen āsanas are listed here making a total of eigh-

teen (a manuscript confusion is mentioned in the notes to the text). This list contains āsanas found in the ŚRĪTATTVANIDHI and nowhere else. It also refers to śīrṣāṣana, (h) the headstand, which is not referred to in the HAŢHAPRADĪPIKĀ and is not only one of the most important āsanas in modern yoga systems but is claimed to be the very essence of yoga itself. This reference is doubly interesting because, in the midst of a text on indigenous exercise systems dating from the twelfth to sixteenth centuries, there is a distinct reference to āsanas. Āsanas have been referred to in Jaina and Veerasaiva texts from the twelfth century but not in such an extensive form as this. (9)

## THE YOGA SECTION OF THE SRĪTATTVANIDHI

The divisions in the ŚRĪTATTVANIDHI are curious. First of all, there is a section of eighty āsanas separated from the rest. The āsanas over and above the eighty āsanas are given as "additional āsanas". It is unlikely that the first could be considered a basic set as many of the established or traditional āsanas are found in the later section. Another text, a lexicon, the SAMKHYĀRATNAMĀLĀ found only in manuscript in the Oriental Institute which originally came from the Palace Library, lists its items on the basis of number. Under the number eighty, it lists āsanas but gives the HAŢHAYOGAPRADĪPIKĀ, mentioned earlier, as its source. But the HAŢHAYOGAPRADĪPIKĀ, a compilation of yoga texts in an illustrated manuscript in the Palace Library, contains the one hundred and twentyone āsanas found in the ŚRĪTATTVANIDHI as well as others.

There are other divisions in the ŚRĪTATTVANIDHI text that are demarcated. Āsanas 1 to 11 are "from the back". Āsanas 12 to 15 and 18 are "from the stomach". Āsana 52 and onward are called "standing āsanas". More divisions could be made from the text itself such as āsanas involving movement, āsanas done on ropes, āsanas which involve repetitive movement, āsanas with bird names and so on.

There are confusions in the text. Āsanas are referred to in the text that are part of an āsana that is illustrated. But the earlier base āsana is not shown as in āsana 111. Here, mayūrāsana, a very old āsana, is referred to but not shown in the text. In āsana 107, ardhapaścimottānāsana is mentioned but not paścimottānāsana, presumably prior to that by virtue of its name. Even more confusing, āsana 108 illustrates what is known as paścimottānāsana today but calls it garbhāsana. Āsanas 94 and 118, different āsanas, have the same name. Āsana 23 mentions rājāsana but that

āsana is not explained separately in the text. Āsana 34 mentions saralāsana and 35 mentions arghyāsana neither of which are mentioned elsewhere. The text is sometimes not understandable without the picture and is often less detailed than desirable. It should be mentioned that earlier texts that describe āsanas give a minimal description probably because they served more as mnemonic devices to direct teaching than as teaching manuals. But there appear to be even greater defects in the text here that would lead one to assume that the scribe might not be familiar with the āsana practices. Obviously more āsanas must have been known and a part of common heritage. Our text represents a very rich āsana tradition but it is not meant to be a complete exposition of all known āsanas.

Many of the movement āsanas are explained as a movement from one āsana to another and remind one of the vinyāsa movements. A series of āsanas involve repetitions, walking and crawling in particular positions which are reminiscent of the indigenous exercise system used by the wrestlers. The sūryanamaskāra or daṇḍa exercises are found in the text. There is a large number of bird āsanas and a number of āsanas performed on ropes.

The rope asanas are particularly interesting. As mentioned earlier, the wrestler's stambhaśrama included four kinds of pole props, one of which was suspended. There is an ancient art connected with the wrestlers called mallakhambha which is basically movements on a pole. Associated with this are asanas done on a rope. These have been lost in Mysore but were revived in Maharastra under the Peshva Bajirao II by Balambhatta Dada Deohar. The origins are traced to a text MĀNASOLHĀS from 1135 AD (unseen by author). The tradition has survived up to present time in Maharastra and competitions are held every year. 92 Furthermore, the photograph of the yogaśālā at the beginning of Krishnamacariar's book shows two ropes suspended from the ceiling.93 There is no reference to ropes in any of the gymnastics texts. To the author's knowledge, it is not used in kalaripayattu, the martial arts tradition from Kerala. Where it might have been used, however, is for practice in scaling walls of forts which must have constituted a part of British military training and possibly indigenous training. From Maharastra to Karnataka there is a legend, repeated in different contexts, that soldiers tied a rope around a lizard called an uda and threw it on the wall where it clung while the soldiers scaled the wall and entered the fort.94 The British did train a cavalry in Mysore and stormed the Srirangapatna fortifications only

<sup>15</sup>Nath Aghorananda, YOGA-KARNIKĀ (Delhi: Eastern Book Linkers, 1981).

<sup>16</sup>B.K.S. Iyengar, *Light on Yoga* (London: George Allen and Unwin Ltd., 1966).

<sup>17</sup>See Appendix I for an alphabetical list which has notes of comparison regarding names and āsana forms to Iyengar's āsanas and to the ŚRĪTATTVANIDHI.

<sup>18</sup>Swami Vishnudevananda, *The Complete Illustrated Book of Yoga* (New York: Harmony Books, 1960 & 1988).

<sup>19</sup>Rajayogacharya Bala-Brahmachari Shri Vyasadevji Maharaj now Brahmarshi Shri 108 Swami Yogeshvarananda Sarasvatiji Maharaj, *First Steps to Higher Yoga* (India: Yog Niketan Trust, 1970).

<sup>20</sup>See Appendix II for an alphabetical list.

<sup>21</sup> GHERAŅĀASAMHITĀ II.1 says there are as many āsanas as species of animals and that Śiva has enumerated 84,000 of them. II.2 goes on to say that 84 are good amongst those and that 32 of them have come to the world of men. GORAKṢĀŚATĀKĀ 1.6 mentions 84,000 of which 84 have been passed down and HAŢHĀPRĀDĪPIKĀ I.33 refers to 84 āsanas enumerated by Śiva.

<sup>22</sup>See Appendix III.

<sup>27</sup>This is not the text that we know by this title today but a compilation of different texts on yoga. This text has never been published and exists only in the Sarasvati Bhandar Library. It is not possible to determine whether it is earlier or later than the ŚRĪTATTVANIDHI.

<sup>21</sup>It does not appear to be in the list of sixty or so works attributed to Mummadi Krishnaraja Wodeyar.

<sup>25</sup>The Oriental Institute allowed me to take only four photographs in the yoga section of the ŚRĪTATTVANIDHI in their possession.

<sup>26</sup>There is an alternative school of thought here which claims that the evolvement of the yoga/sāṃkhya school of thought reached its culmination in Vedānta; for a sample of this see D.N. Sastri, A Critique of Indian Realism (Agra: Agra University, 1963). Śankara in BRAHMASŪTRAM2.1.3 allows the practices of yoga exclusive of the dualistic ultimate entities in that school thus not recognizing an evolution as such but indicating a parallel development with other śāstras.

<sup>27</sup>BRAHMASŪTRAM 2.1.3.

28 YOGASŪTRAM 2.29.

<sup>29</sup>This is based on an interpretation of Patañjali's sútra on the means of doing an āsana, namely, *prayatnaśaithilyānantasamāpattibhyām* (an āsana is accomplished by slackening the effort and meditating on the eternal). The principles of yogic movement are discussed in my article in *Namaskar*, Vol. 4, No. 4 (Bombay: Asia Publishing House, 1984) and further in this text under the heading "The Āsana Tradition".

<sup>30</sup>The limbs of yoga in the hatha texts are discussed by Dr. S.A. Shukla in "A Comparative Study of the Five Hatha Texts (with Special Reference to the Aṣṭāṅgas of Pataṅjali Yoga)" in Yoga Mimamsa, Vol. X, No. 3 (Lonavla: Kaivalyadhama, 1968), pp. 19-34. See also The Yoga Upanisads, ed. Pt. A. Mahadev Sastri (Adyar: Adyar Library, 1920 & 1968). There, for 8 limbs see TRIŚIKHIBRĀHMAŅOPANIṢAT, DARŚANOPANIṢAT, MAŅDALABRĀHMAŅOPANIṢAT, YOGATATTVOPANIṢAT, ŚĀŅDILYOPANIṢAT, and YOGACŪPĀMAŅYUPANIṢAT. For 6 limbs see AMŖTANĀDOPANIṢAT, KURIKOPANIṢAT, DHYĀNABINDŪPANIṢAT and for 15 limbs, see TEJABINDŪPANIṢAT. See also

DATTAPURĀŅAM, ed. Swami Vasudeva Sarasvati (Varanasi: Krishnadas Sanskrit Series 54, 1984), 4.2.2f, "AŞŢĀŊGAYOGA ITYEKE ŞADANGA ITYAPARE".

<sup>31</sup>As mentioned, the condition of the body and mind brought about by them is necessary for āsanas. If āsanas can be done directly without harm then the "restraints" and "observances" no longer have any purpose. See Theos Bernhard for an implementation of the purification practices which are more physical and appear to have supplanted these.

<sup>№</sup>For reconstruction of the actual practices of *prāṇāyāma* in Pataṇjali, see Swami Kuvalayananda, "Prāṇāyāma in Yoga Sūtras and Vyāsa Bhāṣya" in *Yoga Mimamsa*, Vol. VI, No. 1, 1956, pp. 41-54; Vol. VI, No. 2, 1956, pp. 129-145; Vol. VI, No. 3, 1956, pp. 225-257; "Prāṇāyāma in the Bhagavad Gītā" in *Yoga Mimamsa*, Vol. VI, No. 1, 1956, pp. 65-70; and "One More Sūtra on Prāṇāyāma" in *Yoga Mimamsa*, Vol. VI, No. 2, pp. 146-153. "*YOGASŪTRAM*, 3.4.

<sup>31</sup>Op. cit., p. 28.

<sup>35</sup>HAŢHA YOGA PRADĪPIKĀ (Adyar: Adyar Library and Research Centre, 1972), p. 52.

<sup>36</sup>VASIŞŢHA SAMHITĀ, ed. Swami Kuvalayananda and Swami Digambarji (Lonavla: Kaivalyadhama, 1969), chapter 5, verses 26 & 27.

<sup>37</sup>The reference to *DATTĀTREYA* in the text was not possible to trace with the library facilities available to me. This is an abbreviated title (it must be Dattātreyatantra, Dattātreyasaṃhitā or something such) of a text that is considered minor and thus not systematically collected and preserved.

The exact quote referred to has not been located in SKANDAPURĀŅA. The same meaning is found in KĀŚIKHANDA, verses 55 and 56. See Note 40.

\*\*\*PĀTAÑJALAYOGADARŚANAM, ed. Srinarayanamisra (Varanasi: Bharatiya Vidya Prakasan, 1971).

"GARUDAPURĀŅA, 218.21 & 22, 227.24 (untraced), and 227.25. Additional references to this are found in SKANDAPURĀŅA, KĀŚIKHAŅDA 55, 56. See also 85 for another interesting distinction.

<sup>11</sup>Op. cit., p. 58.

<sup>12</sup>YOGASŪTRAM 2.47.

<sup>15</sup>See my article "The Memory Eye" in *Journal of Indian Philosophy*, 14 (1986), pp. 195-213, which presents this theory as a means of understanding what the value or meaning of the śāstric learning systems could have been.

"See for an interesting aside, First Steps to Higher Yoga, p. 66 for asāsana, as being the root of the word from which the word "āsana" is derived. There it is translated as "rest or stay posture".

"See Vasista, *DHANURVEDASAMHITĀ*, ed. Gangavisnu Srikrsnadasa (Bombay: Venkatesvara Steam Press, Saka 1848).

<sup>16</sup>Op. cit.

<sup>17</sup>Op. cit.

\*Briggs, op. cit., p. 206. Theos Bernhard on p. 245 of his *Heaven Lies Within* describes the *cakrapuja* performed at the end of his yoga training in which he drank *bhang* as part of his experiences. This ties in directly with the above quote and the practices of contemporary sādhus.

<sup>10</sup>See Kenneth G. Zysk, "Magic, Myth, Mysticism, Medicine" in *Heinrich Zimmer*, Ed. M. Case (Princeton: Princeton University Press, 1994), pp. 95-6. See also his *Asceticism and Healing in Ancient India* (New York and London: Oxford University Press, 1990). Swami Kuvalayananda ran a yogic hospital in Lonavla starting in 1920 and reported much of his treatments which were connected with breathing practices in his *YOGA-MIMAMSA* journal over a number of years.

50Op. cit.

<sup>51</sup>B.K.S. Iyengar's book is easily available. This exercise can be done easily to achieve approximately the same figures mentioned here.

<sup>52</sup>This can easily be determined by the reader; see previous note.

<sup>55</sup>Op. cit. See also Appendix I.

<sup>54</sup>See Appendix IV.

The term "vinyāsa" is a term used (apart from its general usage and usage in commentatorial style) in vedic ritual and refers to the subsidiary factors around a mantra that are required to make the mantra effective. The term does not have any meaning in yoga and appears to be used to imply some kind of vedic sanction to yoga practices. The term is developed and used in MĪMĀMSĀ, the ancient Indian school of scriptural exegesis in which Krishnamacariar was originally trained.

36 For paścimottānāsana there are 16 vinyāsa-s as follows:

1, 2 and 3 are the *vinyāsa*-s of *uttānāsana* (that is 1 is *tāḍāsana*; 2 is *uttānāsana*, lift head and concentrate on tip of nose, inhale and hold; 3 exhale and bend head to knees, inhale)

4 is the 4th vinyāsa of caturangadandāsana (jumping back)

5 is the 4th vinyāsa of ūrdhvamukhaśvānāsana

6 is the 4th vinyāsa of adhomukhaśvānāsana

7 having inhaled and held the breath, jump and bring the legs in between the hands without allowing them to touch the floor and sit in line with the hands (dandasana) then stretch the arms and hold the toes

8 straighten the legs

9 exhale and bring the head down and forward to the legs

10 lift the head

11 lift the whole body in dandāsana

12 caturangadandāsana

13 ūrdhvamukhasvānāsana

14 adhomukhaśvānāsana

15 & 16 variations of uttānāsana

<sup>57</sup>I have not verified this by a recent examination of this extremely rare book in Kannada but have taken the reference from his yoga teaching course as outlined in Appendix VI.

<sup>™</sup>Op. cit.

<sup>36</sup>B.K.S. Iyengar, *Light on Pranayama* (London: George Allen & Unwin, 1981), p. 10, section 15.

<sup>64</sup>T.N. Krishnamacariar, YOGAMAKARANDA (Mysore: Mysore Palace, 1935). (In Kannada, 92 pictures, 144 pp. Tobe the first of four books on ARTHA, DHARMA, KĀ.WA and MOKṢA.)

<sup>61</sup>Iyengar has stated in my presence that Krishnamacariar had a Tibetan guru. This would seem to be supported by the reference to the Gandaki river, found in Nepal. However, I believe this refers to a river in Northern Karnataka on the Maharastra border called the Gandaki and also referred to as the Guduk by Kirmani. Hayavadana Rao in his *History of Mysore*, Vol. III, p. 710 refers to the Gandaki.

<sup>62</sup>File F 189 — Box 640, Sl. 2, Vol. 2.

<sup>67</sup>Two books on yoga were published much later — more than 30 years later. They are both written in Kannada. See Bibliography.

"See Appendix VII for an alphabetical list of these asanas.

<sup>65</sup>Op. cit., p. 127.

<sup>16</sup>For example, for utthitapārśvakoṇāsana he says, "the intestines will get a good blood supply and become strengthened. Pains in the abdomen, urinary infections, fevers and other diseases will be cured. The muscles will get a good blood supply and be strengthened. People with the disease parṇāmaśūle (violent indigestion) will be cured if they practise this with koṇāsana twice every day for a month." For tiryaṅmukhaikapādapaścimottānāsana he says that it prevents elephantiasis and removes the dirt between the nerves. It gives you the power to run and walk, cleans the pārśvanāḍi and stops the legs from going to sleep by giving an even flow of blood. If ladies practise this they will have an easy childbirth. They should practise it only before pregnancy as āsanas should be dropped during pregnancy and only prāṇāyāma practised.

67See note 36.

<sup>184</sup>caturangadandāsana should be held "not less than 10 minutes"; ūrdhvamukhaśvānāsana "not less than 15 minutes", p. 89.

"This bibliography is included here as it shows what sources Krishnamacariar considers authoritative and reveals his relation to tradition. The bibliography is a padded academic bibliography with works referred to that have nothing to do with the tradition that he is teaching in. He has included material on yogic practices from these academic sources in his text without knowing an actual tradition of teaching connected with the practice. For example, his recommendations for *vajrolimudrā* in his text can be cited where he calls for a glass rod to be inserted into the urethra an inch at a time. His recommendations show that he has most certainly not experimented with this himself in the manner he recommends.

HAŢHAYOGAPRADĪPIKĀ, BRAHMAYĀMILA, DHYĀNABINDŪPANIŞAT, RĀJAYOGARATNĀKARA, ATHARVAŅARAHASYA, ŚĀŅDILYOPANIŞAT, YOGASĀRĀVALI, PATAÑJALAYOGADARŚANA, YOGAPHALAPRADĪPIKĀ, KAPILASŪTRA, YOGAŚIKHOPANIŞAT, RĀVAŅANĀDI, YOGAYĀJÑAVALKYA, YOGA KUŅDALINYOPANIŞAT, BHAIRAVAKALPA, GHERAŅDASAMHITĀ, ĀHIRBUDHNYASAMHITĀ, ŚRĪTATTVANIDHI, NĀRADAPAÑCARĀTRASAMHITĀ, NĀDABINDŪPANIŞAT, YOGARATNAKARAŅDA, AMŖTABINDŪPANIŞAT, MANUNĀRĀYANĪYA, SATTVATĀSAMHITĀ (?), GARBHOPANIŞAT, RUDRAYĀMIKA, SŪTASAMHITĀ

"C.R. Venkatramaiah, ÄLIDASWÄMYAVARU (Mysore: 1941).

<sup>71</sup>T. Srinivasa Rangacarya, *MAISŪRU MAISIRI* (Mysore: 1933). Se e Appendix VII for a translation of the yoga section.

<sup>72</sup>See Appendix VIII for a photograph of the yogaśālā.

fifteen kilometres from Mysore when they attacked the armies of Tipu Sultan. Scaling walls with ropes and ladders would have been a necessary part of the training of the troops.

## CONCLUSIONS

There is a wealth of material that would enable us to begin putting together a history of yoga. We cannot regard this history merely as an academic history but must move into performance history or tradition as it has been carried on by the practitioners of yoga — the students of yoga who have made it a living tradition today.

If we are to look at the performance tradition, which by its very nature is not oriented towards texts, then we must look at āsana practices. Our sources for these are going to be texts that have either not been uncovered or not regarded as important, the names of āsanas and the actual performance tradition.

A serious search for such texts has not been made. There are a number of private libraries under the aegis of ascetic movements where yoga was practised. No earnest investigation of these sources has been made.

The names of āsanas traced in this text do indicate a connection between many different traditions. It seems that many āsanas were common to different schools possibly disseminated at such festivals as the *kumbhamela* or by wandering ascetics who were in contact with one another and with the mathas and private individuals where they sometimes congregated. Tracing the names of the āsanas has not been as valuable a method as might be expected because of the promiscuous use of names. But there does appear to be a means of grouping names that might prove useful in indicating dates or periods when more material is available in the future. At this point, it would only be possible to say that the names of the āsanas indicate that a process of amalgamation and borrowing has been a constant feature in the yoga tradition corresponding with the "reformation" that went on in the short period that we are able to examine historically and which has enabled us to question our sense of "tradition".

In respect of ancient performance traditions, yogins were often in attendance at the courts of the royal families in India. There has been no systematic attempt to use the various royal archives as a reference source to trace these traditions. Only these records and literary ones in local languages are likely to exist.

When we look at "tradition" we must look at it with a fresh eye. An example from music traditions was indicated. Dynamic tradition seems to imply openness to change, rapid adaptation and experiment—survival for other reasons than being "tradition". By natural selection, certain aspects of tradition become prominent as a response to changing environment and aspirations. In the case of the yoga āsana tradition we can see that it is a dynamic tradition that has drawn on many sources—traditional yoga texts, indigenous exercises, western gymnastics, therapeutics, and even perhaps the military training exercises of a foreign dominating power. And that says nothing in regard to the ideologies that make a culture or the ideologies of the foreign element to be assimilated. These too are part of the processes of change, enrichment and loss.

Textual sources such as Patañjali, the purāṇas, the hatha yoga texts, the ŚRĪTATTVANIDHI and so on 95 indicate that there is sufficient evidence to enable us to have some idea of the development of the yoga tradition. Comparison to the evolvement in other Indian śāstras enables us to speculate that the yoga tradition would have refined itself to include prāṇāyāma and āsanas and āsanas would be refined in terms of time limits and precision. This proposed development pattern is confirmed by textual tradition and practice tradition.

From Patañjali's YOGASŪTRAM, the sūtra explaining how āsanas were to be done was explained as a functional definition. If we are to attempt to understand the "inner moment" of a tradition we must then look with the same eyes towards the critical moment of function. There is no possibility of an external observer. Modern students of yoga have treated asanas symbolically, expecting some "mystical" result to occur from taking that position. The tendency of most students of yoga has been to follow a linear tradition instead of a dynamic tradition. It seems to me that lineal traditions are oriented towards accumulation and that dynamic traditions are vitally initiated by introspection. If evaluation had to be made on the evidence available, then it would be possible to say that the ŚRĪTATTVANIDHI indicates an attempt to synthesize an āsana tradition from various sources, that Krishnamacariar was creatively putting an āsana series together from his sources but treating them symbolically; Pattabhi Jois followed the linear tradition with only minor improvisations, still treating asanas symbolically; and that Iyengar changed the

perspective, re-arranged the series, treated the āsanas dynamically with his attention on precision thus returning to the theme idea, namely, a functional perspective on āsanas — the perspective which brings us back to Patañjali, back to the real essence of dynamic tradition. This is a perspective which would allow a tradition to evolve, to be creative; indeed, to survive.

That perspective is, indeed, an old message. It is the teaching of revelational knowledge, the only form of knowledge that allows us to transcend our own limitations. It does not teach an object content but a method of learning, a guide to correct thinking. In the case of yoga, it teaches that as a physical response. In fact, the yoga āsanas seem to be such powerful forms of physical response that they have survived and prospered even through enormous folly. This teaching is well known through the Bhagavad Gita exhortation to renounce results for the means.

What about the historical origins of some of the āsanas — for example the *viparītacakrāsana* which appears to have no basis in yoga but has been taken from gymnastics? From the yogic perspective of functional definition, nothing has the right to be called an āsana in itself. Someone doing a traditionally accepted āsana can be doing it in the way a weight-lifter—specifically a "muscle-contractor" would do it, or they may do it symbolically expecting some spiritual advantage to come from them taking that particular form. Neither comes under the scope of the definition — effort, letting go, balance and transcendence. The gymnastic-origin movement is done differently by a gymnast and differently by a student of yoga who has worked with his body (his conscious and unconscious) movement muscular patterns. And the āsana *luṇṭhāsana*, 22 in the ŚRĪTATTVANIDHI, must also be taken into account. It is possible that its source is not gymnastics but an older yoga tradition.

Who gains access to tradition in this fashion? Students of various gurus often do not have their guru's understanding but proceed in jealous lineage from him. A similar situation occurs in other Indian disciplines. A teacher with understanding appears rarely. When they do appear they treat tradition dynamically; often they are accused of disrespect for tradition, but they really continue the tradition by participating in it creatively. There is an oral verse in Sanskrit that describes the situation:

vidyānām iva veṣyānām mukhaṃ kair kair na cumbitam hrdayagrāhinās tāsām dvitrāh santi vā na vā Who indeed has not kissed the mouth of prostitutes? (as who has not made a beginning in the study of the śāstras or metaphysical philosophies) But the person who grasps the heart of these — are there two people, or perhaps three (in this world)? (Here philosophies really means the metaphysical knowledge traditions of which yoga is one.)

#### **Notes**

<sup>1</sup>A number of manuscript copies of the ŚRĨTATTVANIDHI exist as well as a number of lithographs (unseen by me). Venkateshvara Steam Press published an edition without the illustrations and there may be other printed editions as well.

<sup>3</sup>James Haughton Woods, *The Yoga-Philosophy of Patañjali*, Harvard Oriental Series 17 (Delhi: Motilal Banarsidas, 1914, 1972).

<sup>23</sup>Bengali Baba, *Patañjala Yoga Sūtra* (Kapurthala: Sham Sunder Mulkraj Puri, 1943).
<sup>3</sup>Swami Hariharānanda Āraṇya, *The Yoga Philosophy of Patañjali* (Calcutta: University of Calcutta, 1963).

'See A.B. Keith, A History of the Sāṃkhya System (New Delhi: Nag Publishers, 1975), pp. 69-74. Jun jiru Takakusu, "Sāṃkhya Kārikā: Edudiee a la lumiere de sa version chinoise" in Bulletin de l'Ecole française d'Extreme-Orient IV (Hanoi: 1904), pp. 1-65, 978-1064. M. Hiriyanna, "Ṣaṣṭitantra and Varṣagaṇya" in Journal of Oriental Research, III (Madras, 1929), pp. 107-112. F.O Schrader, "Das Ṣaṣṭitantra" in Zeitschrift fur deutsche morgenlandischen Gesellschaft (Leipzig: 1914), pp. 101-110. This list is not complete.

Op. cit.

<sup>6</sup>P.K. Gode, Studies in Indian Literary History, I, p. 379. Svātunārāma, HAṬHAPRADĪPIKĀ, ed. Swami Digambarji and Pandit Raghunath Sastri Kokaje (Lonavla: Kaivalyadhama, 1970), pp. 7 and 8. GHERAṇṇA SAMHITĀ, ed. Swami Digambarji and M.L. Gharote (Lonavla: Kaivalyadhama, 1978), pp. xv and xvi.

Op. cit. Note 6.

\*Srischandra Basu, SHIVASAMHITĀ (Calcutta: Heeralal Dhole, 1893). Shivasamhitā (Bareilly: Samskrti Samsthana, 1974).

Op. cit. Note 6.

10 "GORAKṢAŚATAKA" in YOGA MIMAMSA, vii, 1, pp. 65 to 70 and VII, 4, pp. 23 to 78, ed. Swami Kuvalayananda and S.A. Shukla (Lonavla: Kaivalyadhama, 1957).

"See his books, Swami Kuvalayananda, ASANAS (Lonavla: Kaivalyadhama, 1933). The spiritual lineage, the history of the Lonavla school of yoga, and a record of the particular contributions they have made to practice traditions of yoga are well documented in its journal the YOGA MIMAMSA referred to earlier.

<sup>12</sup>G.W. Briggs, Gorakhnath and the Kanphata Yogis (Delhi: Motilal Banarsidas, 1973), p. 1, regarding the Nāthas refers to "their traditional practice of Hatha Yoga". Pages 252-257 give a list of literature much of which is common to Nātha literature and Haṭha Yoga literature. HAṬḤAPRADĪPIKĀ, Verse 4 pays homage to the Nātha preceptors.

<sup>13</sup>Theos Bernhard, *Hatha Yoga* (London: Rider and Co., 1968).

<sup>11</sup>Sivananda Sarasvati, *YOGACINTĀMAŅI*, ed. Haridasa Vidyavagisa (Calcutta: Oriental Press, 1927).

<sup>7</sup>S. Bharadwaj, VYĀYĀMA DĪPIKĀ (Bangalore: Caxton Press, 1896).

<sup>71</sup>Op. cit., p. 3.

<sup>75</sup>Op. cit., p. 16.

<sup>76</sup>V.P. Varadarajan, MALLAYUDHA (Bangalore: Padmanabhan Printers, 1967, 1980).

<sup>77</sup>The book opens with: "A sound mind in a sound body" is a maxim the truth of which has been recognized by all nations ancient and modern.

<sup>78</sup>See photograph, Appendix VII.

<sup>29</sup>See photograph, Appendix VII.

See photograph, Appendix VII.

SISee notes on asana 32 in the SRITATTVANIDHI text.

See photograph, Appendix VII.

SiSee photograph, Appendix VII.

See Appendix VII.

See J.T.F. Jordens, Dayananda Sarasvati, His Life and Ideas (Delhi: Oxford University Press, 1978) and Autobiography of Dayananda Sarasvati, ed. K.C. Yadav (Ajmer: 1946).

\*\*MALLAPURĀŅA, ed. Bhogilal Jayachandbhai Sandesara and Ramanlal Nagarji Mehta, Gaekwad Oriental Series No. 144 (Baroda: Oriental Institute, 1964).

<sup>87</sup>B. Srinivas Jetty, "The Jetty Community of South India and its Migration from Modhera" in *Journal of the Mythic Society*, Vol. 50, No. 2, 1960.

"See photograph, Appendix VIII from Krishnamacariar's yogaśālā.

<sup>™</sup>p. 34, verses 16-21:

astādašaprakāreņa širahpūrvakamāsanam ugrāsanam ca prathamam paścādāsanamapyatha madhyāsanam tathaivānyat siṃhāsanamapīksate kūrmāsanamapi śrestham dardurāsanamucyate gujāsanam samuddistam tatordhvāsanamucyate śirāsanam tu vijrīeyam kakṣāsanam atah param grīvāsanam ca paramam bhujāsanamihocyate dvibhujāsanamapyatra kukkuṭāsanamuttamaṃ phaṇaguptāsanam caiva garuḍāsanam eva ca udarāsanamityevam kathitaṃ daśasaptadhā

<sup>30</sup>.Śīrṣāsana, the headstand, is not referred to in older texts on yoga. Most interesting is the reference to it in the MALLAPURĀŅA text quoted in the previous note. A viparītakaraṇi, an inversion that is later illustrated as an inversion but not a headstand is referred to in the HAŢHAPRADĪPIKĀ, III, 78-80. Headstands are found in erotic sculpture on temples from early dates; as early as the 10th century in Bengal.

<sup>91</sup>T.G. Kalaghatgi, "Yoga in Jainism and Virasaivism" in *Journal of Karnatak University*, 8(2), 1964, pp. 1-12.

<sup>92</sup>See Appendix X for an article that appeared in the December 31, 1989 Times of India in Bombay. See also *VYĀYĀMA JÑĀNĀKOṢĀ*, Khaṇḍa 3, 1936 for an extended exposition of the practices of *mallakhambh*.

<sup>83</sup>See Appendix X for the photograph showing the yogaśālā.

"The udas that I have seen are very large, could not be thrown by a man and would never permit it unless beaten or dead. This popular implausible legend seems to me to

be practically suspect. I could understand a rope being tied to an uda that was held down which then ran up the wall as an adventurous stroke of luck. I have heard the legend as noted in the context of three different forts.

<sup>35</sup>A small Nātha yoga text with eighty-four āsanas is in my possession, NAVANĀTHA CAURĀSISIIDHA BĀLASUNDARI YOGAMĀYĀ (Pune: Akhila Bharatavarsiya Yogapracarini Mahasabha, Śaka 1890). This is a copy from an older text which appears to be from Jodhpur. I applied for grants to search the private libraries and palace records of India where yoga may have been patronized but was not selected for this. These records, if they exist, are not easily obtainable and will most likely disappear entirely in the next few years.



# TRANSLATION OF THE ŚRĪTATTVANIDHI TEXT

#### **ĀSANAS FROM THE BACK**

1. Lie down on the back. Place either foot behind the head. Take the toes with the opposite hand and stretch the other hand and foot out. This is anantāsana, the āsana of the endless.

Notes: The word "ananta" is also the name of the legendary cosmic serpent. The word is used in Patañjali's sūtra 2.47 in descriptive reference to āsanas. Vyāsa states anante vā samāpannam cittam āsanam nivartayati, the mind, engrossed in ananta, completes the āsana. Vācaspati says it refers to the cosmic serpent as a "steady" object of meditation. Vijnāna Bhikṣu gives this interpretation and the alternative interpretation, namely, the endless or the inconceivable object (adṛṣṭa).

Iyengar has an anantāsana that is not like the illustration in this text. This āsana appears to be like Iyengar's suptapādāṅguṣṭhāsana and his bhairavāsana. It is slightly different from both.

2. Having made the body like a corpse, keep the knees together and bring them up to the navel. Wrap the arms around the neck and rock back and forth. This is uttānāsana, facing-up āsana.

Notes: Iyengar has an *uttānāsana* which is quite different from this. He has nothing taking this form.

3. Lie on the back. Place one leg behind the head. Place the hand from the opposite side at the base of the ear. Place the elbow of the same side (as the bent leg) on the floor and straighten the arm and the leg. This is ankuśāsana, the elephant goad.

Notes: This form is identical to *bhairavāsana* in Iyengar. The name does not occur in Iyengar.

4. Lie on the back. Place the two elbows on the ground and the hands on the buttocks. Lift the head, thighs, calves and feet. This is naukāsana, the boat.

Notes: This āsana does occur in Iyengar and has the same form. The name there is  $n\bar{a}v\bar{a}sana$  which means "the boat" as well.

5. Lying on the back, place the palms of the hands and the soles of the feet on the floor. Then raise up the middle portion of the body. This is paryankāsana, the couch.

Notes: Iyengar has a paryankāsana which has a similar idea of raising the mid portion of the back from the floor. However the feet are in padmāsana position and the arms are folded behind the head so that the elbows and forearms form the base at the front. The positions described and illustrated here would be dhanurāsana in Iyengar.

6. From *vetrāsana* (9), withdraw the hands and feet and bring them upwards. Allow the spine to come to the floor. This is *kandukāsana*, the ball.

Notes: This asana name is not found in Iyengar nor is the position. However, this is a position known to Iyengar and used to close the back after backbends. It is known in many other yoga schools as well and is perhaps a natural relief giving movement that is popular in general.

7. Like naukāsana (4) but on one side, place the neck, shoulders and elbows on the ground and the feet in the air like the head. This is dhvajāsana, the banner.

Notes: This name is not found in Iyengar but the position in the illustration is somewhat similar to his sarvāṅgāsana variation pārśvasarvāṅgāsana. This could also be compared to the vipaātakaraṇi referred to in the HAṬHAPRADĪPIKĀ. The text referring to naukāsana here appears incongruous. There are other instances where the text and the illustration are not entirely consistent. Instead of assuming that the text has been created by someone who does not know quite what they were saying, it would probably be more accurate to assume that the text has become corrupt while being passed down. This would support the idea of an older source.

8. Place the neck and head on the ground and lift the feet off the ground. This is narakāsana, the āsana of hell.

Notes: This name does not occur in Iyengar. This type of headstand, determined by the position of the hands, is used in his balancing series. See Introduction, note 81 and notes on *kapālāsana* (31).

9. From paryankāsana (5), bring the hands and feet together. This becomes vetrāsana, the reed.

Notes: This āsana name or form is not found in Iyengar. This is a common gentle stretching movement however that is generally known by people who work on exercise systems that originate from the floor.

10. Lie on the back. Place the soles of the feet on the ground and stand up. This is *vṛkāsana*, the wolf.

Notes: Unknown in Iyengar and seemingly physically impossible. See note on āsana 7. It is possible that the artists are illustrating the text without knowledge of the āsana tradition.

11. Lie on the back keeping the legs together and stretched out. Keep the buttocks on the ground and place the hands on the neck. Then remain and perform *kumbhaka* (retention of breath). This is *parighāsana*, the iron doorlock.

Notes: The name *parighāsana* is found in Iyengar but the form of the āsana is different. This āsana is not found. The instructions to perform retention of breath would be inimical to the Iyengar system but not necessarily with the system of Krishnamacariar.

#### **ĀSANAS FROM THE FRONT**

12. Lie on the stomach keeping the navel on the ground. Support the body with the two hands like posts and then whistle. This is sarpāsana, the serpeņt.

Notes: This āsana is called *bhujangāsana* in Iyengar which means the same thing. It is described in *GHERANDASAMHITĀ* II, 42 & 43.

13. Lie on the stomach. Place the toes and the palms of the hands on the floor, raise the buttocks and let the head hang down between the arms, the nose on the ground where the navel was originally. Bring the nose forward as far as the palms of the hands. This should be repeated again and again. This is gajāsana, the elephant.

Notes: This āsana name is not found in Iyengar. However the form is adhomukhaśvānāsana. This name and a form consistent with this is found in First Steps to Higher Yoga. The name gajāsana is also found in the list of 17 āsanas found in the MALLAPURĀŅĀ, see Introduction, note 80. The ideas of repetitive movement in the āsana in this and subsequent āsanas are consistent with the system taught by Krishnamacariar.

14. Lie face down. Bring the two elbows up by the sides and place the

palms of the hands on the ground. Raise the body up again and again. This is matsyāsana, the fish.

Notes: This āsana name is known in Iyengar and in the *GHERANDASAMHITĀ* II.21. The āsana form in both of these texts is similar and the form illustrated here is different.

- 15. In the gajāsana (13) position, he should bring his head again and again towards the right and left armpit. This is tarakṣvāsana, the hyena.
- 16. Lie on the back. Place the elbows on the navel. Then stretch each hand up within a thumb's breadth from the nose lifting the hips up with that movement. This is paraśvadhāsana, the axe.
- 17. From narakāsana (8), bring the feet down to the floor at the level of the nose and stretch the two hands together on the floor from the neck. This is lāṅgalāsana, the plough.

Notes: This name is not known in Iyengar but the form is the same as halāsana and "hala" also means plough.

18. With each leg contracted in turn, he should do gajāsana (13). This is rkṣāsana, the bear.

Notes: This name is not known in Iyengar nor is the form. This however appears to be the same form as part of the movements in the *sūryanamaskāra* series or those that are sometimes called the *candranamaskārāsana* series. Present legend has it that yogis learned this position from watching a tiger stretch in the morning.

- 19. Lie on the back. Bring the knees up to the chest wrapping the arms around the thighs and the calves. Then roll to the left and the right. This is dṛṣadāsana, the stone.
- 20. Lie on the back. Throw the feet over the head and place them on the floor such that the body becomes face down. Then this should be repeated from the face-down position. This is *lunthāsana*, the rolling āsana.

Notes: This name is not known. As a descriptive name here it does not quite fit as the movement appears to be a jumping movement rather than a rolling movement. Could this be taken as a reference to the āsana form in *vipanītacakrāsana* illustrated in the *VYĀYĀMADĪPIKĀ* in Appendix VII and found in Iyengar. See also the "Conclusions" section of the Introduction for reflections on this āsana.

- 21. Lie on the back. Place the soles of the feet and the elbows on the ground and lift the buttocks up. This is *trikūṭāsana*, the āsana of the three peaks.
- 22. While standing, touch each buttock by lifting the heel to that repeatedly. This is śańkvāsana, the arrow.
- 23. From *rājāsana* position, bring each leg forward and rotate it. This is *rathāsana*, the chariot.

Notes: The start position,  $r\bar{a}j\bar{a}sana$ , is not explained in the text. The name  $rath\bar{a}sana$  is unknown. This type of movement is often taught in the Okiyoga schools in Japan where repetitive rotations of joints are taught. Okiyoga was born in a samurai family and received training in zen. He learned yoga and meditation from Otama Bhikku of Burma. Subsequently he travelled in China, Tibet and India and claims to have learned yoga again under Mahatma Gandhi. His yoga teachings are influenced by his learnings in traditional medicines, yoga disciplines, martial arts and zen.

24. Standing in gajāsana (13), bend the knees again and again. This becomes śaśāsana, the horn.

Notes: Name and form unknown. This appears to be a variation of kneebends which would likely belong to the wrestler's exercise routines or the indigenous exercise system. See text of introduction for an outline of these and references.

25. Standing in gajāsana (13), throw the legs in the air and touch the ground with the head. This is ajāsana, the goat.

Notes: This name is unknown. This appears to be a handstand movement, called adhomukhavṛkṣāsana in Iyengar. The movement is not repetitive there.

- 26. Place the hands and the forearms up to the elbow on the ground. Draw the knees up to the navel and remain in that position. This is cātakāsana, the sparrow.
- 27. Place the hands and forearms as in  $c\bar{a}tak\bar{a}sana$  (26). Touch the ears with the knees and hold the arms with the thighs. This is  $k\bar{a}k\bar{a}sana$ , the crow.

Notes: The name *kākāsana* is not found in Iyengar. But this āsana looks very much like *bakāsana* in Iyengar or as a form that develops into *bakāsana* where the body is lifted off the ground. This āsana is found in *First Steps to Higher Yoga* in this form and called *kākāsana*. See however *bakāsana* (30) below. *Kākāsana* is referred to in the *MALLAPURĀŅA* list of āsanas, introduction note 80.

28. Place the feet in padmāsana (79), the lotus. Place the hands on the floor and lift the feet upwards in padmāsana. This is bhāradvājāsana, the crow pheasant.

Notes: Bhāradvāja is the name of the bird, the crow pheasant, whose sight is considered auspicious. Bhāradvāja was also the father of Droṇa, the guru of Arjuna and preceptor in military strategy of both the Kauravas and the Pāṇḍavas. The āsana shown in the illustration is completely different from what Iyengar shows under that name. The āsana as shown is closer to padmamayūrāsana. In fact, the āsana as illustrated would be physically impossible.

29. Take the kākāsana (27) position. Keep the thighs and calves together and raise the back end up. This is tittīryāsana, the red-wattled lapwing.

Notes: This name is not found in Iyengar. The āsana form appears somewhat like gaṇḍabheruṇḍāsana.

30. Place the hands on the ground. Draw the knees in towards the navel holding the thighs and calves up. This is bakāsana, the heron.

Notes: This āsana name occurs in Iyengar and the form is identical. See notes also on  $k\bar{a}k\bar{a}sana$  (27).

31. Place the head on the ground. Raise the feet up. This is the head-stand, kapālāsana.

Notes: The name kapālāsana is not found in Iyengar but kapālāsana means headstand. It is called sīrṣāsana in Iyengar. See narakāsana (8) for further notes regarding this āsana. This āsana is considered to be almost the centre of premodern yoga representing the reversal of the body, the reversal of the body processes through the inversion. Modern yoga practices regard inversions with suspicion; Arthur Kilmurray, Yoga Journal, November, December 1983, p. 24 speaks of "the recent backlash against inversions...". Interestingly enough, siraļāsana is referred to in the MALLAPURĀŅA list, Introduction, note 80. See also George Feuerstein, The Inverted Pose (Viparītakaraṇi Mudrā) according to the Sanskrit Texts (Durham: Yoga Research Centre).

32. Place the palms of the hand on the ground. Place the elbows on the navel and hold the body up. This is mayūrāsana, the peacock.

Notes: Name and form are the same in Iyengar. HAŢHAPRADĪPIKĀ I.31 refers to this and GHERANDASAMHITĀ II.30.

33. Place the feet on the thighs, each foot on the opposite side. Cross the hands behind the back and take hold of the toes. This is

34. Do saralāsana face downwards. Place the feet on the ground and stand up. This is khadgāsana, the sword.

Notes: The base āsana, saralāsana, is not mentioned in the text.

35. Take the arghyāsana position. Place the palms of the hands on the ground. This is cakrāsana, the wheel.

Notes: The base āsana, arghyāsana, is not explained in the text.

Iyengar does not have a cakrāsana in his series. However he does have a viparītacakrāsana referred to in the Introduction which name would seem to imply that there must have been a cakrāsana originally from which the qualification, the backward cakrāsana, would come from. The form of this āsana is considered a variant of vṛścikāsana by Iyengar. Visnudevananda calls this, Iyengar's ūrdhvadhanurāsana, cakrāsana. First Steps to Higher Yoga has an āsana called cakrāsana which is the same as Iyengar's triangmukhottānāsana.

36. Take the padmāsana (79) position. Place the arms between the thighs and the legs onto the floor. This is kukkuṭāsana, the rooster.

Notes: The name and form of this are the same in Iyengar and it is well known in many books on yoga. This is found in the *MALLAPURĀŅA* list, Introduction, note 80, and it is found in *HAŢHAPRADĪPIKĀ* I.23 and *GHERAŅDASAḤHITĀ* II.31.

- 37. Place the knees together on the ground. Stand upright on them and clasp the arm with the opposite hands. This is *vānarāsana*, the monkey.
- 38. Take the position of *vipantanṛtyāsana* (90). Touch the nose on the ground and bring it up again. This is śyenāsana, the hawk.
- 39. Place the ankle of the other foot at the base of the thigh and the same knee on the heel. Bring the hands together. This is garuḍāsana, the eagle.

Notes: This name and a comparable form is found in Iyengar and in *First Steps to Higher Yoga*. The name is found in the *MALLAPURĀŅA* list, Introduction, note 80. *GHERAŅĀASAMHITĀ* II.37 uses this name but has an entirely different asana shown.

40. Place the elbows on the ground. Hold the chin with the hands. This is  $\tilde{sulas}ana$ , the spike.

Notes: This name is unknown in Iyengar but the āsana form is śayanāsana in Iyengar.

41. Grasp the soles of the feet with the palms of the hands and then walk. This is *pādukāsana*, the sandal āsana.

Notes: This name is not found in Iyengar. The āsana form is found as  $p\bar{a}dahast\bar{a}sana$ . In this āsana in Iyengar there is no tradition of walking. Walking in these positions is a common feature of the wrestler's and indigenous  $vy\bar{a}y\bar{a}ma$  exercise systems.

42. Lie on the stomach and place the hands by the hips. Stretch the legs back together and wriggle forward like a snake. This is *sarpāsana*, the snake.

Notes: This name is not known in Iyengar but there is an āsana with a name of the same meaning, namely, bhujangāsana. This may be referred to in the MALLAPURĀŅA as bhujāsana, that being from a corrupt text. Bhujangāsana is also found in GHERAŅDASAMHITĀ II.42. The form as shown here is not found in Iyengar and other places.

43. Twine the legs together and place them on the floor. Sit on them with the thighs and then the buttocks. This is parvatāsana, the mountain.

Notes: This āsana name is not known in Iyengar. However, a parvatāsana is found in Visnudevananda's book and in First Steps to Higher Yoga. These are similar to gorakṣāsana in Iyengar and to the form shown here.

44. Place the hands on the ground and the knees on the shoulders. Raise the ankles and the thighs. This is mālāsana, the garland.

Notes: This name is found in Iyengar but the āsana is different. The āsana form is the same as *tittibhāsana* in Iyengar.

45. Take the *kukkuṭāsana* (36) position. Bring the thighs to the shoulders. This is *hamsāsana*, the goose.

Notes: The name is found in Iyengar but the āsana illustrated is different. This āsana form is called *kukkuṭāsana* in Iyengar.

- 46. Push the shoulder up as high as the head. This is dviśīrṣāsana, the two head āsana.
- 47. Place the feet on the ground. Place both knees by the chest and the hands backward binding the thighs together with the ankles. This is  $p\bar{a}s\bar{a}sana$ , the noose.

Notes: This name is found in Iyengar and an āsana, more difficult than what

is indicated here but similar, is shown in Iyengar.

- 48. Place each foot in the armpit. This is *ucchīrṣakāsana*, the cushion. Notes: This name is not found in Iyengar. The āsana form could be compared to *yogadandāsana* found there.
- 49 Take kukkuṭāsana (36) position. Ascend a rope with the two hands. This is ūrṇanābhyāsana, the spider web.

Notes: Name and form not found in Iyengar. See Introduction for information on the "rope" āsanas and Appendix VIII for a photograph of the yogaśālā in Mysore with ropes.

- 50. Place the soles of the feet flat on the floor. Place the elbows between the knees and grasp the ankles with the hands. This is *grahāsana*, the planet.
- 51. Place one foot on the ground. Bring the buttocks to the level of the knee. The second foot should be placed on the knee. This is *vimalāsana*, the āsana of purity.
- 52. Place the chin on the navel. This is kubjāsana, the humpback.

### STANDING ĀSANAS

- 53. Bring the heels together. Lower the buttocks to the level of the knees. This is utpūdāsana, the press.
- 54. Stand on the toes and stretch the arms in the air. This is uṣṭrāsana, the camel.

Notes: This name is found in Iyengar but a different āsana is given under the name. The form of this āsana is not found.

- 55. Stand on the foot with the other raised. This is tāṇḍavāsana, the āsana of the fierce dance of Śiva.
- 56. Hold the tip of one foot and keep that leg stiff and straight. Stand on the other leg and rotate quickly. This is *dhruvāsana*, the pole star. Notes: This name is not found in Iyengar but the form is illustrated under *utthitahastapādānguṣṭhāsana*.
- 57. Keep the feet flat on the floor. Bring the hands down backwards as far as the knees. This is *kapotāsana*, the pigeon.

Notes: The name is found in Iyengar but a different āsana is illustrated. This āsana form is not found in Iyengar.

- 58. Place the right ankle on the left backside and the left on the right backside. This is *dhenukāsana*, the cow.
- 59. Place one foot on one thigh and sit on the other normally. This is svastikāsana, the auspicious.

Notes: These "meditation" āsanas are commonly referred to in most of the yoga texts with variations.

- 60. Hold the top of a rope with the toes and the lower part with the hands ascending (upside down). This is tṛṇajalukāsana, the caterpillar.
- 61. Stand up straight. Raise the arms again and again. This is mūsalāsana, the pestle.
- 62. Place one foot on the neck and stand up. This is trivikramāsana, the āsana of the three steps of Vishnu.

Notes: This name is found in Iyengar but the asana illustrated is called durvasana.

- 63. Take hold of a rope with two hands and bring the feet through the hands above the head and onto the floor again and again. This is paroṣṇṇāsana, the cockroach.
- 64. Place the left ankle on the right knee and the right ankle on the left knee. Do the sacrificial altar reversal. Place the eyes between the eyebrows. This is yogāsana.

Notes: The name is not found in Iyengar but a yogamudrā, technically not an āsana, similar to this is commonly known. The yogamudrā position is a padmāsana leg position and incorporates movements of the upper body and breathing restrictions. It might be considered, then, that it belongs to the same āsana family as this and thus related to or derived from this.

65. Support the body on a rope running under the navel. This is daṇḍāsana, the stick.

Notes: This form (with the rope) is not found but there is an āsana called daṇḍāsana in Iyengar that is different from this. There are many variations of the daṇḍāsana and the one where the body is held in the same position is called caturaṅgadaṇḍāsana. The vyāyāma exercises have a series involving the sūryanamaskāra movements (one of which is similar to this) that is popularly called the daṇḍa exercises.

- 66. Place the elbows and knees on the ground, the hands on the head and the heels on the buttocks. This is *varāhāsana*, the boar.
- 67. Open the closed fists between the thighs and knees and take hold of a rope with them. Hold a weight in the teeth and ascend the rope. This is krauncāsana, the crane.

Notes: This name is found in Iyengar but a different asana is illustrated there.

68. Press the perineum with one heel and the penis with the other. This is vajrāsana, the diamond.

Notes: Suptavajrāsana is found in Iyengar but the base vajrāsana is not. These meditation asanas are referred to in many texts and the descriptions vary somewhat. It appears that vajrāsana refers to the position where the legs are folded back and sat on or between. Iyengar seems to call this position  $v\bar{v}r\bar{a}sana$  and his book is not entirely clear as there are contrary indications when the variations are considered. For example, his *suptavajrāsana* really appears to be a variation of matsyāsana. Even though he has the vīrāsana series as above, he has a laghuva jrāsana which does adopt the leg position and would awaken the expectation of a basic vajrāsana. YOGA-MIMAMSA III.2, p. 135 states: "The name Vajrāsana is often used for Siddhāsana...When we remember the meaning of the word Vaira in Yogic literature and also take into consideration that in Siddhāsana one of the heels is set at the root of the penis, we can understand why ...(siddhāsana)...is also called Vajrāsana." Vajrāsana is described in GHERANDASAMHITĀ II.12 as having feet on either side of the buttocks. In YOGAKUNDALINYUPANIŞAT the variation with a heel under the penis is described. According to HATHAPRADIPIKA it is another name for siddhasana.

- 69. Jumping up, kick the buttocks with the heels. This is hariṇāsana, the deer.
- 70. Lie down on the floor like a corpse. This is śavāsana.

Notes: Name and form the same in Iyengar and most yoga schools including HAŢHAPRADĪPIKĀ 1.32.

71. Grasp a rope with the hands and then place the feet on them. This is śukāsana, the parrot.

Notes: This name is found in *First Steps to Higher Yoga* but a different āsana is illustrated.

- 72. Grabbing a rope with one hand, ascend. This is *vṛntāsana*, the caterpillar.
- 73. Put the little fingers on the ground and place the feet on top of

them. Move the body like a horse. This is aśvasādhanāsana, the horse-maker.

74. Stretch the two legs to the side. This is *uttānapādāsana*, the āsana with the legs outstretched.

Notes: This name is not found in Iyengar but the asana form is called samakoṇasana there. This name is found in First Steps to Higher Yoga but a different asana is illustrated.

- 75. Place the right hand on the right knee and the left hand on the left knee. Do the saccid mudrā. Keep the eyes half closed. This is sukhāsana, the āsana of happiness.
- 76. Place the left ankle on the right side of the perineum and the right ankle on the left side. Place the hands with extended fingers on the knees and gaze at the tip of the nose with the mouth open. This is simhāsana, the lion.

Notes: This name occurs in Iyengar but a different āsana is shown under that name. *HAṬHAPRADĪPIKĀ* II.50-52 and *GHERAŅDASAḤHITĀ* II.14 & 15 describe a *siṃhāsana* almost identical to this. *First Steps to Higher Yoga* has a similar āsana. The name is found in the *MALLAPURĀNA* list, Introduction, note 80.

77. Place the left ankle on the right side of the perineum and the right on the left side of the perineum. Hold the sides of the feet firmly with the two hands. This is *bhadrāsana*, the fortunate āsana.

Notes: HATHAPRADĪPIKĀ I.53 & 54 and GHERANDASAMHITĀ II.9 & 10.

78. Place one foot on the thigh and the other foot on the other thigh. This is *vīrāsana*, the āsana of the hero.

Notes: See notes on vajrāsana (68) above.

79. Put the right leg over the left thigh and the left leg over the right thigh. Cross the hands inversely and take hold of the big toe firmly. Place the chin firmly on the chest and look at the tip of the nose. This is padmāsana, the lotus.

Notes: This asana is listed in many places.

80. Place the left ankle below the penis and the right above it. Maintain balance and look at the space between the eyebrows. This is *siddhāsana*, the āsana of accomplishment.

Notes: As above.

#### ADDITIONAL ĀSANAS

- 81. Lie on the back. Place the hands together behind the neck. Keep the elbows together and the buttocks on the ground. Stretch one leg out and rotate the other to the left and the right. This is vṛṣapādākṣepāsana, kicking the bull-foot.
- 82. Take the position of śvottānāsana (the upside-down dog). Touch the ears with the knees one by one. This is the upside-down cat, mārjārottānāsana.

Notes: The base āsana, śvottānāsana, is not found in the text.

83. Lie on the back. Put the turned up hands on the feet and raise the back side up. This is kāmapīthāsana, the seat of love.

Notes: This name is not known. The form is not usually regarded as an āsana but it is a common stretching position known to many practitioners of yoga.

84. Having taken the position of naukāsana (4), bring the tips of the feet upwards. This is the horizontal boat, tiryannaukāsana.

Notes: The form is similar to viparītakaraņi. See notes on narakāsana (8) above.

85. Place the feet in *padmāsana* (79), and push the hands between the thighs and the knees and hold the neck. This is *uttānakūrmāsana*, the tortoise on his back.

Notes: Same form and name in *HAŢHAPRADĪPIKĀ* I.24 and *GHERAŅPASAŅHITĀ* II.33. The same āsana in an upright position is found in *First Steps to Higher Yoga*. This upright position is called *garbhapiṇḍāsana* in Iyengar.

- 86. Place the calves on the floor, then bring the calves and the thighs (the belly of the leg) together and lift the backbone again and again. This is *viratāsana*, the āsana of the end.
- 87. Take gajāsana (13) position. Strike the floor with each arm. This is the ram, meṣāsana.

Notes: This type of practice is reminiscent of the exercises in the wrestler's system.

88. Place the palms of the hands and the soles of the feet on the floor. Raise up and fall on the floor again and again. This is kukkuṭodānāsana, the flying rooster.

89. Put one leg on the neck and the other on top of that. Support the body with the two hands. This is aranyacātakāsana, the forest sparrow.

Notes: This name is not known but the āsana form is dvi pādašīrṣāsana in Iyengar.

90. Place the hands on the ground and bring the feet up into the air. Dance on the hands. This is *viparītanṛtyāsana*, the reverse dance.

Notes: A handstand is shown in Iyengar. A more difficult one-handed handstand is taught occasionally. A *vṛścikāsana* is also done from the handstand position.

- 91. Place the heels on the ground. Grip the ankles with the two hands. This is *kadambāsana*, the goose.
- 92. Pass the hands between the thighs and over the buttocks. Stand on the feet on the floor. This is  $k\bar{a}\bar{n}cy\bar{a}sana$ , the hip girdle.

Notes: This name is unknown but mālāsana in Iyengar has a form similar to this.

93. Place the hands on the ground. Hold the legs stiffly. This is parpaṭāsana, the medicinal herb.

Notes: This is similar to dandāsana in Iyengar.

94. Place the hands on the floor. Hold the legs stiffly and make the body shake. This is *prenkhāsana*, the shaker.

Notes: As below.

95. Place one foot on the ground and the other on the thigh. This should be repeated again and again. This is the half moon, ardhacandrāsana.

Notes: The name is found in Iyengar but a different āsana is illustrated there. The form with this name in Iyengar is *vṛkṣāsana*.

- 96. Step three hastas (a hasta is the distance from the tip of the finger to the elbow) from the wall. Touch the wall with the chest and exhale again and again. This is ālingāsana, the embracer.
- 97. Embrace one knee on the chest. This is the child embracer, bālālingāsana.
- 98. Stretch the hands out and rotate them. This is kulālacakrāsana, the potter's wheel.
- 99. Place the buttocks on a rope and remain stiff as a stick. This is  $bh\bar{a}r\bar{a}sana$ , the load.

- 100. Holding a rope with two hands, ascend. This is *nāradāsana*. Notes: Nārada is a mythological figure considered to be a celestial busybody.
- 101. Take padmāsana (79) position. Ascend a rope with the two hands. This is svargāsana, the āsana of heaven.
- 102. Place the left heel on the navel and the other foot on the thigh. Wrap the left hand arm around the right knee and take hold of the toes of the left foot. This is matsyendrapīṭhāsana, the throne of Matsyendra.

Notes: An āsana similar to this is found in Iyengar called matsyendrāsana. That name is also found in HAŢHAPRADĪPIKĀ I.26. GHERAŅDASAŅHITĀ II.22 & 23 is somewhat different. Matsyendra was a famous yogin claimed both by the Buddhists and the Nāthas. His kuṇḍaliṇīwas said to have gone up in this āsana.

103. Draw the feet together and draw the toes into the base of the body. Bring the heels under the penis. Bring the soles of the feet together. This is yonyāsana, the womb.

Notes: In Iyengar this is either baddhakoṇāsana or mūlabandhāsana. GHERAṇṇASAṇHITĀ III.33-38 has a yonimudrā. First Steps to Higher Yoga has an āsana of this name (59).

104. Place the soles of the feet on the ground and bring the knees to the base of the ears. This is *utkaṭāsana*, the haughty.

Notes: This name is found in Iyengar but a different āsana is illustrated here. GHERAŅĀASAMHITĀ II.27 describes a different āsana. Still another āsana is illustrated in First Steps to Higher Yoga.

105. Bring the heels onto the navel and then bring the thighs together. This is śuktyāsana, the womb.

Notes: See 103 above. The form and description are comparable to *kadambāsana* in Iyengar.

106. Sit down and stand up again and again. This is utthānotthānāsana, standing repeatedly.

Notes: These are kneebends as shown in the wrestler manuals.

107. Stretch one foot out and press the perineum with the heel of the other foot. Extend the arms and grip the toes of the foot. Place the head above the knee. This is ardhapáscimottānāsana, the half back stretcher.

Notes: This is similar to the paścimottānāsana variations shown in Iyengar but

it is not quite the same as any of them. The basis of this, paścimottānāsana, has not been mentioned in this text.

108. Take the paścimottānāsana position. Place one foot behind the neck. This is ūrdhvapaścimottānāsana, the upper back stretcher.

Notes: The name of the base āsana, paścimottānāsana, which name is well known, is not found in the text. There is an ūrdhvamukhapaścimottānāsana in Iyengar but it is different from this. The āsana closest to this in form is skandāsana.

109. Take the tips of the toes with the two hands and touch the ears with the toes. This is *dhanurāsana*, the bow.

Notes: The *dhanurāsana* in Iyengar is different from this. The closest one to this form is *ākarṇadhanurāsana*.

- 110. Hold the testicles and penis firmly between the legs and stand up. This is kaupīnāsana, the oriental jock strap.
- 111. Take the mayūrāsana (32) position. Hold the wrist of one hand with the other hand. This is pangumayūrāsana, the lame peacock.
- 112. Take kukkuṭāsana (36) position. Take the wrist of one hand with the other hand and raise the body with one hand. This is paṅgukukkuṭāsana, the lame rooster.

### THE PERMANENT OR STANDARD ASANAS

113. Stretch the legs like a stick on the ground and hold the toes with the hands. Then rest the forehead on the knees. This is *garbhāsana*, the embryo.

Notes: This āsana is what is commonly known as paścimottānāsana in Iyengar and others, GHERAŅŅASAMHITĀ II.26 and HAŢHAPRADĪPIKĀ I.28. See 107 and 108 above.

114. Lie face down. Cross the heels and take hold of the toes with the hands and roll. This is *nyubjāsana*, the face-down āsana.

Notes: This is similar to some of the dhanurāsana variations in Iyengar.

115. Lie face down. Bring the two heels to the neck grasping the ankles with the hands. This is *pādahastasaṃyogāsana*, the hand and foot connection āsana.

Notes: A similar name to this, pādahastāsana, does occur in Iyengar but a different āsana is illustrated. This āsana also appears similar to the dhanurāsana in Iyengar.

- 116. Bind the fingers of the two hands. Pass the whole body through the arms and then wring the body. This is hastāṅgulibaddhāsana, the bound finger āsana.
- 117. Place the knee in front of one side of the chest. Place the ankle in front of the other. Hold it with the hand. This is hṛjjānusaṃyogāsana, the heart-knee connection āsana.

Notes: This asana name is not found in Iyengar. The form or movement is used as a preliminary for loosening the hip for padmasana.

- 118. Take the *prenkhāsana* (94) position. Bring the feet over the head keeping the buttocks on the ground. This is *prenkhāsana*, the shaker.
  - 119. Bind the two hands together. Hop in and out leaping beyond the body. This is *uddānāsana*, the flying-up āsana.

Notes: This movement is very similar to movements used by the wrestlers.

120. Strike the arms. Strike the thighs. Strike the sides of the body and so on. Strike with the fist, the arm and the heel on the floor. This is kuttanatrayāsana, the triple strike.

Notes: This is very similar to movements used by the wrestlers.

121. Fold the arms and the legs. Hold them up level and place a meditation band held by the loose fingers. This is yogapattāsana.

Notes: There are sculptures of figures seated with a meditation band on the Nanjangud temple which was patronized by the Mysore royal family. These figures are seen elsewhere in sculpture and painting. Even though entirely out of use today, it appears that this was the alternative to the meditation positions for attaining stability and support for the back.

122. Place the knees on the ground and the two hands on the heart. This is an is an

Notes: This āsana must have been considered a fitting maṅgalam for the end of the treatise. A similar āsana called parvatāsana, but with the legs in padmāsana, is found in Iyengar.

. 

-

# APPENDIX I

Alphabetical list of asanas from The Complete Illustrated Book of Yoga

Abbreviations:

- ( ) Āsana number
- I Iyengar
- Ś ŚŖĪTATTVANIDHI
- F First Steps to Higher Yoga (the cross-references to this text are occasional only)

The spellings of the āsana names have been standardized. Where āsanas have different names from I, this is indicated by notation. Where āsanas correspond to or differ from Ś, this is indicated by notation.

```
ākarnadhanurāsana (includes variations; similar shown in I)
ānjaneyāsana (2?) (I—hanumānāsana)
ānjaneyāsana (similar to ekapādarājakapotāsana II in I)
ardhamatsyendrāsana
ardhaśalabhāsana
baddhapadmāsana
bekāsana (misspelling for bhekāsana; called dhruvāsana in I)
bhadrāsana (I—baddhakoṇāsana)
bhujangāsana (variation 3, I—rājakapotāsana)
cakrāsana (I—ūrdhvadhanurāsana; includes variations named
   triangmukhottānāsana and ustrāsana in I)
dhanurāsana (variation 4, I—bhekāsana)
dvipādašīrsāsana (I—yoganidrāsana)
ekapādacakrāsana (I—ekapādordhvadhanurāsana)
ekapādahastāsana (I—rucikāsana)
ekapādasīrṣāsana (includes variations named skandāsana, bhairavāsana,
   suptapādānguṣṭhāsana and another not shown in I)
garbhāsana (I—garbhapindāsana)
```

```
garudāsana (I)
gomukhāsana (similar āsana shown in I)
gorakṣāsana (not shown in I)
guptāsana or muktāsana
halāsana
hastapādāsana (I—upavistakonāsana)
jānušīrṣāsana (includes the variation named
   parivṛttajānuśīrṣāsana by I and another that is not shown in I)
kākāsana (I—bakāsana)
kandapīdāsana (I-mūlabandhāsana)
kapotāsana (I—called ekapādarājakapotāsana)
karnapīdāsana
kṛṣṇāsana (I—kālabhairavāsana)
kukkutāsana
kūrmāsana
mankukāsana (not shown in I)
matsyāsana (variation 4 not found in I)
mayūrāsana (includes variations not shown in I)
muktāsana or guptāsana
nābhipīdāsana (I—kandāsana)
națarājāsana
omkārāsana or praņavāsana (called virañcyāsana in I)
pādahastāsana (variation 2 called pārśvottānāsana in I)
pādāngusthāsana (I—not shown)
padmāsana
pārśvakākāsana (I—pārśvabakāsana)
parvatāsana (I—gorakṣāsana)
paścimottānāsana (includes variations named
   ūrdhvamukhapaścimottānāsana and pūrvottānāsana in I)
pranavāsana or omkārāsana
pūrņadhanurāsana (similar to pādāngusthāsana in I)
pūrnamatsyendrāsana
pūrņasuptavajrāsana (called kapotāsana by I)
śakticālinī (I—preliminary to mūlabandhāsana)
śalabhāsana (includes variations not shown by I)
sarvāngāsana
śavāsana
setubandhāsana
```

```
siddhāsana
simhāsana (similar to simhāsana in I)
śirānguṣṭhāsana (not found in I)
sīrṣāsana (includes variations named separately by I)
sukhāsana
suptavajrāsana (called suptavīrāsana by I)
sūryanamaskāra (this is not shown as a sequence in I but the separate
   āsanas which comprise this old unit of āsanas are shown by him)
svastikāsana
tolāngulāsana (similar to ardhanāvāsana in I, F-no. 180)
trikoṇāsana (variation 2 called parivṛttatrikoṇāsana & other variations not
   found in I)
ūrdhvapadmāsana (shown as śīrṣāsana variation in I)
utthitakūrmāsana (I—called dvipādasīrsāsana)
vajrāsana
vakrāsana (I—dvipādakaundinyāsana & variation 2 is astāvakrāsana)
vātyānāsana (this is probably a misspelling for vātāyanāsana and is the
   same as I's)
vātāyanāsana (this āsana is not found in I and another āsana has the
   name assigned to this one)
vīrāsana (I—gomukhāsana)
vrścikāsana
yogadantāsana (I—named yogadandāsana)
yogamudrā (I—not shown, but Pattabhi Jois does teach an āsana similar
   to this)
```

# APPENDIX II

Alphabetical list of asanas from First Steps to Higher Yoga

( ) refers to asana number

I

Abbreviations:

bhujadandāsana (192) cakorāsana (241) cakrāsana (48) cakravākāsana (245)

movement

refers to Iyengar refers to ŚRĪTATTVANIDHI Spellings have been standardized. "?" indicates dubious Sanskrit. Notations indicate similarities and differences to asanas and names. Where no notation is made, the asana is not found in other texts. apānāsana (140) ardhacakrāsana (214) ardhacandrāsana (260) similar to kapotāsana in I ardhamatsyendrāsana (15) ardhotthitāsana (88) asāsana (18) similar to yogadandāsana in I astāvakrāsana (112) this is different from the āsana of this name in I baddhapadmāsana (9) bakapādaprasaraņāsana (124) I-ekapādabakāsana bakāsana (33) bakoddīyānāsana (189) I—dhruvāsana bhadrāsana (60) bhagāsana (59) I—preparation for mūlabandhāsana bhairavāsana (256) I—similar to vīrabhadrāsana I; I shows another āsana under this name bhrngāsana (163)

90

candranamaskārāsana (74) this is similar to the well known sūryanamaskāra

```
cātakāsana (197) this āsana position is not found in I but is found in the
   later book of T. Krishnamacariar
catus pādāsana (210)
chamagadarāsana? (116) this is similar to kūrmāsana in I.
dandāsana (76)
dhanurākar sanā sana? (23) similar to I's ākarnadhanurāsana
dhanurāsana (82)
dhruvāsana I & II (110) similar to vņķsāsana
dvihastabaddhasuptaikapādajānusparšāsana (247)
dvihastacakrāsana (153)
dvihastaikapādotthitāsana (246) I—ekapādabakāsana
dvihastotthitapādaprasaraņāsana (181) I—tittibhāsana
dvikonāsana (170)
dvipādabhujottānāsana (244)
dvipādacakrāsana (109)
dvipādagrīvāsana (55) I—dvipādašīrsāsana
dvi pādaikahastasthitordhvahastāsana (262) I—viśvamitrāsana
dvipādanāsāgrasparšāsana (206)
dvi pādāngusthasthitāsana (226)
dvipāršvaprsthābhimukhāsana (220)
dvipāršvāsana (81) I—pāršvadhanurāsana
ekahastadandāsana (191)
ekahastaprsthakonāsana (177)
ekahastaśarīrotthānāsana (211)
ekapādadvihastabaddhāsana (101)
ekapādagrīvādaņdāsana (30) similar to I's kālabhairavāsana
ekapādagrīvāsana (92) I—ekapādasīrsāsana
ekapādahastadandāsana (212)
ekapādajānubaddhāsana (183)
ekapādāngusthāsana (69)
ekapādāsana (136) I—vīrabhadrāsana
ekapādasīrṣāsana (201) this name is used by Iyengar for F's no. 92
ekapādaviparītamastakasparšāsana (259) I—ekapādarājakapotāsana
ekapādavirāmāsana (99) similar to I's vṛkṣāsana
ekapādotthānacakrāsana (261) I—ekapādaviparītadandāsana
ekapādotthānajānušīrṣāsana (144) I—krauncāsana
ekapādotthitahastapādaprasaraņāsana (110)
ekapādotthitārdhabaddhapadmāsana (110)
```

```
ekotthitaikapāda prasaraņāsana (258) I—ekapādakauņģinyāsana
gajāsana (56) see Ś 13
garbhāsana (53) I—yoganidrāsana
garudāsana (42) same name in I
gomukhāsana (6) similar to I's gomukhāsana
gorakṣāsana (14) I—baddhakoṇāsana
grīvacakrāsana (154)
guptāsana (16)
halāsana (28) same in I
hamsāsana (34) similar to bakāsana in I; another āsana has this name in I
hastabaddhapadmāsana (149)
hastabaddhasirapādāsana (130)
hastabhujāsana (86)
hastadhārordhvapādavakrāsana (263) I—adhomukhavrksāsana
hasta pādabaddhāsana (146)
hastapādaguptāsana (13)
hasta pādamerudandāsana (227)
hastapādatrikonāsana (217)
hasta pādavistrtāsana (175)
hastasīrsacakrāsana (157)
hastasīrsāsana (147) I—adhomukhavrksāsana
hastasthitapādotthānāsana (117)
hastasthitatiryakūrdhvāngāsana (228)
hastasthitordhvapadmāsana (161)
hastotthitordhvapādaprasaraņāsana (121)
hastotthitordhvapādatālasamyuktāsana (143)
jānubaddhapādāngulāsana (106)
jānu prsthabaddhapadmāsana (179)
jānvāsana (62) I—vātāyanāsana
kākāsana (36) similar to bakāsana in I
kalyānāsana (41)
kamalāsana (5)
kandapīdāsana (131) same name and āsana in I
kandapīdordhvanamaskārāsana (254) as above
kapotāsana (184) this āsana is not found in I but a different āsana with
this name is found
karnapīdāsana (29) same āsana, same name in I
khagāsana (97)
```

```
khanjanāsana (195) similar to tittibhāsana in I
konāsana (77) I—parivrttapāršvakonāsana
krauncāsana (89) this is a preliminary position for bakāsana in I. He uses
   this name for another asana
krauncoddīyānāsana (229) similar to bakāsana in I
kukkutāsana (24) same in I
kūrmāsana (22) this āsana is not found in I but a different āsana there
   has this name
latāsana (38)
mahāvīrāsana (105)
makarāsana (57) I—caturangadandāsana or nakrāsana
mandūkāsana (11)
māṇḍūkyāsana (221)
matsyāsana (37) same in I
matsyendrāsana (20) same in I
mayūracalāsana (178)
mayūrāsana 1, 2 & 3 (39) similar to I but includes variations not found
   in I and which have different names
mayūryāsana (40) I—padmamayūrāsana
merudandavakrāsana (102)
mṛgāsana (134)
mūdhagarbhāsana (61) I—garbhapiņdāsana
muktāsana (12)
mūlabandhanābhitādanāsana (239)
mūlapīdabhūnāmāsana? (83)
mustibaddhahastacakrāsana (151)
nābhidaršanāsana (118) I—pūrvottānāsana
nābhipīdāsana (90)
nābhyāsana (132) similar to kandāsana in I
naukāsana (152) similar to ardhanāvāsana in I
pādagumphitotthitānāsana (199)
pādahastacatuskoņāsana (91)
pādahasta prsthacakrāsana (141) I—ka potāsana
pādahastāsana (84) same in I
pādakuncanāsana (237)
pādanamaskārāsana (148) halāsana (?) in I
pādāngusthasikhās paršāsana (135) I—natarājāsana
pādāngusthasthitanitambāsana (186)
```

```
pādāngusthotthitāsana (108)
pādaprasaranakacchapāsana (58) I—kūrmāsana
pādaprasaranasarvāngatulāsana (26) dandāsana (?) in I
pādasancalanāsana (150)
pādasantulanāsana (104)
pādatālasamyuktabhūnamanāsana? (188)
pādatālasamyuktamūrdhasparšāsana (238)
pādatrikonāsana (114)
pādavakrapālyāsana (202)
pādavikalāngāsana (249)
padmajānubaddhotthitāsana (234) I—kukkuţāsana
padmāsana (2) same in I
padmaśirāsana (98)
pārsņipīdāsana (213)
pārśvakākāsana (113) I—pārśvabakāsana
pārśvatrikoņāsana (257) I—pārśvakoņāsana
parvatāsana (17) similar to gorakṣāsana in I
paryankāsana (31) this āsana is not found in I; another āsana with this
   name is found in I
paścimottānāsana (19) same as in I
   Variations:
   ardhabaddha padma
   dvihastaprasarana
   ekapāda I—triangmukhaikapādapaścimottānāsana
   jānubaddha
   jānuprsthabaddha I—marīcāsana
   pādabaddha
   pādagrīva I—skandāsana
   pārṣṇibaddha similar to paścimottānāsana in I
   prsthabaddha
   prsthamustibaddha
   viparītapāda prasaraņāsana I—u pavistakoņāsana
patangāsana (223)
pavanamuktāsana (21)
pikāsana (68)
prāṇāsana (166)
prsthabaddhaikapādajānusparšāsana (243)
pṛṣṭhabaddhajānubhūnamaskārāsana (126)
```

```
prsthabaddhajānus paršāsana (216)
prsthabaddhapādāngusthanāsikāsparšāsana (85)
pṛṣṭhabaddhapādaprasaraṇāsana (75)
prsthabaddhāsana (248)
prsthapādasthitāsana (182)
pūrņasuptavajrāsana (50) similar to suptavīrāsana in I
pūrņaviśrāmāsana (250) I—śavāsana
pūrvottānāsana (80) I—halāsana; another āsana has this name in I
sahajāsana (251)
śakuñyāsana (222)
śalabhāsana (120) same name and āsana in I
samānāsana (127)
sankatāsana (43)
sankocāsana (174)
sarangāsana (171) I—gandabherundāsana
sārikāsana (67) I—bakāsana
sarpāsana (71) I—bhujangāsana
sarvāngabaddhāsana (165)
sarvāngacakrāsana (156)
sarvāngāsana (27) same āsana and name as in I
sāstāngadandavatāsana (208)
satpādāsana (122)
śavāsana (218) similar to śavāsana in I
śayanapādasañcalanāsana (264)
śayanotthānāsana (198)
setubandhāsana (138) same in I
siddhāsana (1) same in I
śīlāsana (103)
simhāsana (63) similar to the same āsana in I
śirapīdāsana (95)
śiraprsthapadmāsana (232) I—pindāsana in sarvāngāsana
šīrsabaddhotthitajānusparšāsana (169) similar to nāvāsana in I
śīrsacakrāsana (158)
sīrsapādāsana (253)
sīrsāsana (72) same in I
skandasañcalanāsana (142)
sthitordhvapādavistrtāsana (167).
śukāsana (52)
```

```
sukhāsana (4) same in I
suptaikapādākarsanāsana (119)
suptaika pādašīrsāsana (87) I—yoganidrāsana
suptaikapādordhvāsana (125)
suptapādāngusthāsana (252)
suptapādāngusthāsana (96)
suptavajrāsana (49) I—suptavīrāsana
sūryanamaskārāsana (73)
sutarmṛgāsana? (47)
svastikāsana (3)
tādāsana (51) this āsana is not found in I and a similar āsana with the
   same name is found
tittibhāsana (230) this āsana is not found in I but a different āsana with
   this name is found
tolāngulāsana (180) this āsana is not found in I; it is similar to
   ardhanāvāsana in I; this is found in Swami Vishnudevananda's book
trikonāsana (78) same in I
tulāsana (25) I—lolāsana (?)
ugrāsana (164) I—upavistakonāsana
ulūkapādaprasaranāsana (155)
upādhānāsana (100) I—bhairavāsana
ūrdhvaikapādāsana (205)
ūrdhva pādatālasamyuktāsana (176)
ūrdhvapadmamukhabhūsparšāsana (231)
ūrdhvapadmāsana (194) given as sīrṣāsana variation in I
ūrdhvavajrāsana (240)
ūrdhvotthānāsana (128)
ustrāsana (35) same in I
utkatāsana (32)
uttamāngāsana (225) I—kukkuţāsana
uttānakūrmāsana (70) I—garbhapindāsana
uttānamandūkāsana (44)
uttānapādāsana (54)
utthistapadmāsana (193) similar to parvatāsana in I
utthitabhujotthānāsana (129) similar to tittibhāsana in I
utthitadvijānuśirasparśāsana (172)
utthitadvipādagrīvāsana (45) dvipādasīrṣāsana
utthitahastadvi pāršvapāda prasaraņāsana (187)
```

```
utthitahasta pādatrikonāsana (185)
utthitahastaprasaraṇāsana (207) I—parivṛttatrikoṇāsana (?)
utthitaikapādagrīvāsana (236) I—cakorāsana
utthitaika pādahastāsana (46)
utthitaikapādajānusīrṣāsana (137) I—trivikramāsana
utthitaikapādākarsanāsana (204)
utthitajānuśirasamyuktāsana (123) I—uttānāsana
utthitakumbhakāsana (107)
utthitapādahastabaddhabhūnamaskārāsana (173)
utthitārdhacakrāsana (139)
utthitasīrṣāsana (159) I—piñchamayūrāsana
vajrangāsana (64)
vajrāsana (7) I—vīrāsana
vakrāsana (168) I—astāvakrāsana
vaksassthalajānupīdāsana (93)
vāmadakṣiṇapārśvaśvāsāgamanāsana (111)
vāmanāsana (235)
vikasitakamalāsana (115)
vikaţāsana (196) I—hanumānāsana
vi parītahastabhūnamanāsana (94)
viparītahastapādāsana (200)
viparītakaranāsana (215)
vi parītapādamastakasparšāsana (133) I—rājaka potāsana
vi parītapādāngusthasirasparsāsana (233) I—dhanurāsana variation
viparītapāda prasaranāsana (79) I—samakonāsana
viparītapadmašayanordhvamukhāsana (224)
viparītordhvapadmāsana (203)
vīrāsana (8) a different āsana with this name is shown in I
vistrtahastapādacakrāsana (219) I—viparītašalabhāsana
vistrtapādahastasparšāsana (209)
vistrtapādapāršvabhūnamaskārāsana (162)
vistrtapādāsana (160) I—upavistakoņāsana
vistrta pādordhvanamaskārāsana (255) I—samakonāsana
vivrtakaranāsana (242)
vrkṣāsana (65) another āsana has this name in I
vṛścikāsana (66) same in I
yānāsana (190)
yānoddīyānāsana (145)
yonyāsana (59) I—variation of mūlabandhāsana
```

# APPENDIX III

# a. Alphabetical list of āsanas from the HAŢHAPRADĪPIKĀ

bhadrāsana 1.54 dhanurāsana 1.25 gomukhāsana 1.20 kukkutāsana 1.23 kūrmāsana 1.22 matsyendrāsana 1.26 mayūrāsana 1.30 padmāsana 1.44 baścimottānāsana 1.28 śavāsana 1.32 siddhāsana 1.35 simhāsana 1.50 svastikāsana 1.19 uttānakūrmāsana 1.24 viparītakarani 3.78 vīrāsana 1.21

# b. Alphabetical list of āsanas from the GHERANDASAMHITĀ

bhadrāsana 2.9 bhujangāsana 2.42 dhanurāsana 2.18 garuḍāsana 2.37 gomukhāsana 2.16 gorakṣāsana 2.24 guptāsana 2.20 kukkuṭāsana 2.31 kūrmāsana 2.32 makarāsana 2.40

mandūkāsana 2.34 matsyāsana 2.21 matsyendrāsana 2.22 mayūrapīthāsana 2.29 mayūrāsana 2.30 muktāsana 2.11 badmāsana 2.8 paścimottānāsana 2.26 śalabhāsana 2.39 sankatāsana 2.28 śavāsana 2.19 siddhāsana 2.7 simhāsana 2.14 svastikāsana 2.13 ustrāsana 2.41 utkatāsana 2.27 uttānakūrmāsana 2.33 uttānamandūkāsana 2.35 vajrāsana 2.12 vīrāsana 2.17 vrksāsana 2.36 vrsāsana 2.38 yogāsana 2.43

# c. Alphabetical list of āsanas in the ŚIVASAMHITĀ

padmāsana siddhāsana svastikāsana ugrāsana d. Alphabetical list of  $\bar{a}$ sanas in the GORAKSASAMHITA

padmāsana siddhāsana e. Other texts such as BRHAD-YOGIYĀJÑAVALKYA, VASIŞŢHA-SAMHITĀ, do not contain āsanas at all.

# APPENDIX IV

List of āsanas (not alphabetical) in the order taught by Pattabhi Jois at his Aṣṭāṅga Yoga Research Institute in Mysore. Spellings have been standardized.

- 1. Sūryanamaskāra A-9 vinyāsa-s
- 2. Sūryanamaskāra B-17 vinyāsa-s

### Primary Āsanas

- 1. pādāngusthāsana
- 2. pādahastāsana
- 3. utthitatrikonāsana
- 4. utthitapārśvakoṇāsana
- 5. prasāritapādottānāsana
- 6. pārśvottānāsana
- 7. utthita pādāngu sthāsana
- 8. utthitapārśvasahitāsana
- 9. ardhabaddhapadmottānāsana
- 10. utkaţāsana
- 11. vīrabhadrāsana
- 12. paścimottānāsana
- 13. pūrvottānāsana
- 14. ardhabaddhapaścimottānāsana
- 15. tiryanmukhaikapādapaścimottānāsana
- 16. jānušīrsāsana
- 17. marīcāsana A
- 18. marīcāsana B
- 19. marīcāsana C
- 20. marīcāsana D
- 21. nāvāsana
- 22. bhujapīdāsana
- 23. kūrmāsana
- 24. garbhapindāsana

- 25. kukkutāsana
- 26. baddhakonāsana
- 27. upavistakonāsana
- 28. suptakonāsana
- 29. suptapādāngusthāsana
- 30. suptapāršvasahitāsana
- 31. ubhayapādānguṣṭhāsana
- 32. ūrdhvamukhapaścimottānāsana
- 33. setubandhāsana

### Intermediate Āsanas

- 1. pāśāsana
- 2. krauncāsana
- 3. śalabhāsana
- 4. bhekāsana
- 5. dhanurāsana
- 6. pārśvadhanurāsana
- 7. ustrāsana
- 8. laghuvajrāsana
- 9. kapotāsana
- 10. suptavajrāsana
- 11. nakrāsana
- 12. bakāsana
- 13. bhāradvājāsana
- 14. ardhamatsyendrāsana
- ekapādašīrṣāsana
- 16. dvipādašīrṣāsana
- 17. yoganidrāsana
- 18. tittibhāsana

19. piñchamayūrāsana suptatrivikramāsana 32. samānāsana 20. mayūrāsana 21. karandāsana 33. parvatāsana 22. vajrāsana 34. utthitasvastikāsana 23. urdhvadhanurāsana 35. hanumānāsana 24. ekapādasarvāngāsana Part II (Advanced Āsanas) 25. nirālambasarvāngāsana 1. simhāsana 26. parighāsana 2. vrksāsana 27. gomukhāsana 3. viparītacakrāsana vātāyanāsana 4. marīcāsana E. F. Advanced Āsanas 5. marīcāsana G, H 1. viśvāmitrāsana yogāsana 2. vasisthāsana bhadrāsana 3. kaśya pāsana 8. siddhāsana 4. cakorāsana adhomukha padmāsana skandāsana 10. bhujangāsana 6. bhairavāsana 11. yogadandāsana 7. dūrvāsana 12. trivikramāsana 8. ūrdhvakukkutāsana 13. samakonāsana 9. gālavāsana 14. vīrāsana 10. ekapādabakāsana 15. paryankāsana 11. kaundinyāsana 16. dikāsana 12. astāvakrāsana 17. naţarājāsana 13. viriñcāsana A tiryanmukhottanasana 14. virincāsana B 19. krukacāsana 15. pūrņamatsyendrāsana 20. sīrsapādāsana 16. rājaka potāsana 21. pangukukkuţāsana 17. ekapādarājakapotāsana 22. tādāsana 18. viparītadandāsana 23. pangumayūrāsana 19. ekapādaviparītadaņdāsana 24. gandabherundāsana 20. bakāsana 25. ūrdhva prasārita pādāsana 21. ekapādadhanurāsana 26. tiryanmukhotthitatrikonāsana 22. ākarņadhanurāsana 27. suptakandāsana 23. pādāngusthadhanurāsana 28. ardhacakrāsana 24. viparītašalabhāsana 29. taraksvāsana 25. uttānašalabhāsana 30. yogapīthāsana 26. vršcikāsana 31. sālambašīrsāsana 27. mūlabandhāsana 32. nirālambašīrsāsana 28. kandapīdāsana

33. parvatāsana

34. śavāsana

29. buddhāsana

30. ekapādakapotāsana

# **APPENDIX V**

# Alphabetical list of āsanas from Krishnamacariar's YOGAMAKARANDA

suptakonāsana 24

adhomukhaśvānāsana 7 ardhabaddhapādottānāsana 4 ardhabaddhapaścimottānāsana 9 baddhakoṇāsana 13 baddhapadmāsana 18 bakāsana 21 bhairavāsana 32 bhujapīdāsana 19 buddhāsana 30 cakorāsana 33 caturangadamśāsana 5 dūrvāsana 35 dvi pāda šīr sāsana 28 ekapādašīrsāsana 27 gandabherundāsana 38 jānušīrsāsana 11 kapilāsana 31 kūrmāsana 22 marīcāsana 25 nāvāsana 20 nirālambasarvāngāsana 26 pāršvottānāsana 2 paścimottānāsana 8 prasārita pādottānā sana 3 rcīkāsana 36 skandāsana 34

suptapādāngusthāsana 14 suptapārśvāngusthāsana 15 variation given is suptārdhaparivryaika pādāsana tiryanmukhaikapādapaścimottānāsana 10 trivikramāsana 37 ubhayapādāngusthāsana 23 upavistakonāsana 12 ūrdhvamukhasvānāsana 6 uttānāsana 1 (8 kinds) a. adhomukhāsana b. hastapādottānāsana c. tiryanmukhottānāsana (this is triangmukhottānāsana in Iyengar, n.b. "triang" is corrupt for "tiryan") d. cakrāsana (only these 4 listed) utthitahastapādāngusthāsana 17 variation given is utthitapādapaścimottānāsana utthitapārśvakoņāsana 16

yoganidrāsana 29

### APPENDIX VI

MAISŪRU MAISIRI (Yoga section describing Sri Nalvadi Krishnarajendra Wodeyar translated by Dr. T.V. Venkatacala Sastri, Professor of Kannaḍa, Mysore University)

The work is from the modern period but the language is old Kannada. The piece describes a yoga session of Krishnaraja Wodeyar IV. In these verses, the āsanas are assumed to have an inner nature that is associated with their specific name. In other words, there is a mystical realization content connected with each particular āsana. A keen investigator into the value or efficacy of yoga might like to compare the attitudes and motivations of modern students of yoga. The rājā, in a number of cases, becomes the embodiment of the essence of that āsana. The āsanas thus have a much greater dimension than mere physical elements. This is not immediately noticeable to someone not familiar with the language.

- 115. From success in yama, 'niyama' is achieved and then practising āsanas which are comfortable (sukham), the body is balanced (samam), the neck and the head are in line. Then he meditates on the space between the eyebrows, exhales slowly, inhales slowly and holds the breath.
- 116. He takes the padmāsana position. He inhales slowly through the left side once. Then he retains the breath. He exhales through the right and again, inhales through the right slowly to the maximum and retains the breath once again. Then he exhales through the left side.
- 117. Now he is in prāṇāyāma. He has withdrawn the senses (pratyāhāra).¹ The mind is in a state of control (nirodha).¹ He has controlled the mind in this good position and is sunk in meditation. He sees nothing any longer and has come to samādhi. He is seeing the tattva¹-s now and has reached a state of bliss.
- 118. Now he exhales through the left. Then he inhales through the left. He retains the breath. Then he exhales through the right and retains the breath again, and then giving place to  $ap\bar{a}na$  through the  $su\acute{s}umna$  becoming the very self, he (?).<sup>2</sup>

- 119, 120, 121, and 122.<sup>3</sup>
- 123. Svastikāsana: He takes the position of svastikāsana and attains goodness as he is a wise man. His calves and thighs are folded together. He keeps his feet in the middle of his body. His body is balanced.
- 124. Gomukhāsana: He brings the left and right heel underneath the right and left buttocks. He looks like Krishna then whose cows are in front of him.
- 125. Vīrāsana: The right foot is pushed into the left thigh and the left foot into the right thigh. The elders say this is but natural for a king.<sup>4</sup>
- 126. Kūrmāsana: The heels press the anus, the earlier position remains the same. He looks like a tortoise. Seeing this, heavenly gods take the churning stick in their hands thinking that it is time for them to churn the ocean once again.
- 127. Kukkuṭāsana: The hands are placed between the hollow of the thighs and the calves in the padmāsana position and then he lifts the body up with the support of those hands pressing the ground.
- 128. *Uttānakūrmāsana*: From *kukkuṭāsana* he lies on his back and brings his hands on his neck to form a line. Thus he looks like a tortoise upside down.
- 129. *Dhanurāsana*: He takes hold of the toe of one foot and pulls it to the ear like a bow. Then he holds the stretched leg with the other hand by which he looks like an archer.
- 130. Matsyendrāsana: He holds the right leg which has a bent thigh from the back side. His right hand holds the left toe. His body is bent to the left and the face is turned back. Our king is he who has gained grand victory.<sup>5</sup>
- 131. Paścimottānāsana: He stretches the legs like a stick and holds the tip of the toes. His knees kiss his head caressingly.
- 132. Mayūrāsana: The elbows are placed to become a support for the navel. The body is stretched so that head and heels are balanced. He looks like a stick held aloft in the air resembling the peacock. People look at him with awe.
- 133. The most auspicious of āsanas which are as meritorious as living beings are Siddha, Hari, Padma, and Bhadra.
- 134. Siddhāsana: The left heel is placed between the anus and the penis. The right is placed on top of the penis. The chin is placed on the heart

Appendix VI 105

at a distance of four fingers below the chin. The restrained sense organs are kept on the space between the eyebrows.

135. Padmāsana: The right leg is placed on the left thigh and the left leg on the right thigh. He holds the toes with the hands crossed behind the back. The chin is placed on the chest. He meditates on the tip of the nose. Thus the lotus-eyed king sits performing padmāsana.

136. Naraharyāsana or Siṃhāsana: The mouth is fully open. He concentrates closely on the tip of the nose. He resembles him with fearful countenance. His heels are placed below the testicles crossing each other. His free hands are pressing on the knees. He is verily Narasiṃha, the god.

#### **Notes**


<sup>1</sup>These are technical terms from Patanjali's YOGASŪTRAM.

<sup>2</sup>Original unclear.

These are general verses about yoga therefore omitted here.

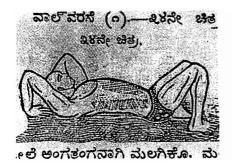
'That is, *vīra* means heroism and the heroism is one of the inherent traits of a royal personage.

<sup>5</sup>Original confused.




## **APPENDIX VII**

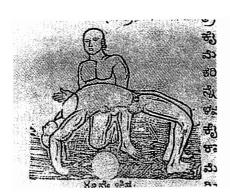
Photographs from the VYĀYĀMADĪPIKĀ illustrating source material for yoga āsanas in the western gymnastics manual written by the Mysore Palace gymnasts




1. ūrdhvadhanurāsana preparation




ūrdhvadhanurāsana




viparītacakrāsana showing how the movement is taught




6. maṇḍalāsana or that type of movement



walking down the wall (preparation for backbends)



4. handstand



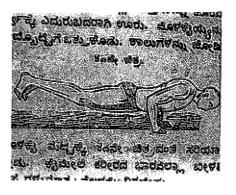
10. lolāsana



7. astāvakrāsana



8. hakāsana





9. mayūrāsana


# APPENDIX VIII


Photographs found in Krishnamacariar's YOGAMAKARANDA

- 1. Three photographs of the groups of students from the yogaśālā showing the strong gymnastic influence in the yogaśālā.
- 2. Photograph of the yogaśālā showing the gymnastic equipment and the ropes.









## APPENDIX IX

## Alphabetical list of asanas from the ŚRĪTATTVANIDHI

ajāsana 25 ālingāsana 96 anantāsana 1 añjalikāsana 122 ankuśāsana 3 aranyacātakāsana 89

araṇyacatakasana 89 ardhacandrāsana 95 ardhapaścimottānāsana 107

aśvasādhanāsana 73 baddhapadmāsana 33

bakāsana 30
bālālingāsana 97
bhadrāsana 77
bhāradvājāsana 28
bhārāsana 99
cakrāsana 35
cātakāsana 26
daṇḍāsana 65
dhanurāsana 109
dhenukāsana 58
dhruvāsana 56
dhvajāsana 7
dṛṣadāsana 19
dvišīrṣāsana 46

gajāsana 13 garbhāsana 113 garuḍāsana 39 grahāsana 50 hamsāsana 45 harināsana 69

hastāngulibaddhāsana 116 hrjjānusamyogāsana 117

kadambāsana 91
kākāsana 27
kāmapīṭhāsana 83
kāñcyāsana 92
kandukāsana 6
kapālāsana 31
kapotāsana 57
kaupīnāsana 110
khadgāsana 34
krauñcāsana 67

kubjāsana 52 kukkuṭāsana 36 kukkuṭodānāsana 88 kulālacakrāsana 98 kuṭṭanatrayāsana 120

lāṅgalāsana 17 luṇṭhāsana 20 mālāsana 44

mārjārottānāsana 82

matsyāsana 14

matsyendrapīṭhāsana 102

mayūrāsana 32 meṣāsana 87 mūsalāsana 61 nāradāsana 100 narakāsana 8

# The Yoga Tradition of the Mysore Palace

naukāsana 4	tāṇḍavāsana 55
nyubjāsana 114	tarakṣvāsana 15
pādamastakasamyogāsana 115	tiryannaukāsana 84
padmāsana 79	tittīryāsana 29
pādukāsana 41	trikūṭāsana 21
pangukukkutāsana 112	trivikramāsana 62
pangumayūrāsana 111	tṛṇajalukāsana 60
paraśvadhāsana 16	ucchīrṣakāsana 48
parighāsana 11	uḍḍānāsana 119
parosnyāsana 63	ūrdhvapaścimottānāsana 108
parpaṭāsana 93	ūrņanābhyāsana 49
parvatāsana 43	uștrāsana 54
paryankāsana 5	utkaṭāsana 104
pāśāsana 47	utpīḍāsana 53
prenkhāsana 94	uttānakūrmāsana 85
prenkhāsana 118	uttānapādāsana 74
rathāsana 23	uttānāsana 2
rkṣāsana 18	utthānotthānāsana 106
śankvāsana 22	vajrāsana 68
sarpāsana 12	vānarāsana 37
sarpāsana 42	varāhāsana 66
śaśāsana 24	vetrāsana 9
śavāsana 70	vimalāsana 51
siddhāsana 80	viparītanṛtyāsana 90
siṃhāsana 76	vīrāsana 78
śukāsana 71	viratāsana 86
sukhāsana 75	vṛkṣāsana 10
śuktyāsana 105	vṛntāsana 72
śūlāsana 40	vṛṣapādākṣepāsana 81
svastikāsana 59	yogāsana 64
svargāsana 101	yogapaṭṭāsana 121
śyenāsana 38	yonyāsana 103
	• •

## **BIBLIOGRAPHY**

- Āraṇya, Swami Hariharānanda. *The Yoga Philosophy of Patañjali*. Calcutta: University of Calcutta, 1963.
- Basu, Srischandra. SHIVASAMHITĀ. Calcutta: Heeralal Dhole, 1893.
- Bengali Baba. *Patanjala Yoga Sutra*. Kapurthala: Sham Sunder Mulkraj Puri, 1943.
- Bernhard, Theos. Hatha Yoga. London: Rider and Co., 1968.
- Bharadwaj, S. VYĀYĀMADĪPIKĀ. Bangalore: Caxton Press, 1896.
- BRAHMASŪTRAM.
- BṛḤADYOGIYĀJÑAVALKYASMṛṬI. Ed. Swami Kuvalayananda and Pandit Raghunath Sastri Kokaje. Lonavla: Kaivalyadhama, 1951.
- Briggs, G. W. Gorakhnath and the Kanphata Yogis. Delhi: Motilal Banarsidas, 1973.
- Bronkhorst, J. "Early Evidence for Jaina Meditation in the Buddhist Canon" in *TULASI PRAJNĀ (JAINA YOGA SPECIAL NUMBER*). Vol. VII, No. 11 & 12. Rajasthan: Jaina Vishva Bharati, 1982.
- DATTAPURĀŅAM. Ed. Swami Vasudevananda Sarasvati. Varanasi: Krishnadas Sanskrit Series 54, 1984.
- Eliade, Mircea. Yoga, Immortality and Freedom. Tr. W.R. Trask. London: Routledge and Kegan Paul, 1969.
- GARUDAPURĀNAM.
- GHERAŅŅA SAMHITĀ. Ed. Swami Digambarji and M.L. Gharote. Lonavla: Kaivalyadhama, 1978.
- Ghosh, Jajnesvar. A Study of Yoga. Chinsura: Sanatkumar Ghosh, 1933.
- Gode, P.K. Studies in Indian Literary History. Vol. I.
- Gorakṣanātha. YOGABĪJA. Pune: 1978.
- "GORAKṢAŚATAKA", ed. Swami Kuvalayananda and S.A. Shukla, YOGA MIMAMSA, VII, 1, pp. 65-70 and VII, 4, pp. 23-78. Lonavla: Kaivalyadhama, 1957.

- GORAKŞOPANIŞAD. Nagpur: 2024 (Vikramasamvat).
- Hiriyanna, M. "Ṣaṣṭitantra and Varṣagaṇya" in *Journal of Oriental Research*, III. Madras: 1929, pp. 107-112.
- Iyengar, B.K.S. *Light on Pranayama*. London: George Allen and Unwin Ltd., 1981.
- Iyengar, B.K.S. *Light on Yoga*. London: George Allen and Unwin Ltd., 1966.
- Kalaghatgi, T.G. "Yoga in Jainism and Virasaivism" in *Journal of Karnatak University*, 8(2), 1964, pp. 1-12.
- Karandikar, Dattatreya Cintamana (Majumdar). VYĀ YĀMA JÑĀNAKOṢA, Khanda 3. 1936.
- Kieth, A.B. A History of the Sāṃkhya System. New Delhi: Nag Publishers, 1975.
- Krishnamacariar, T.N. YOGAMAKARANDA. Mysore: Mysore Palace, 1935.
- Krishnamacariar, T.N. YOGĀSANAGAĻU. Mysore: University of Mysore, 1981.
- MALLAPURĀŅA. Ed. Bhogilal Jayachandbhai Sandesara and Ramanlal Nagarji Mehta. Gaekwad Oriental Series No. 144. Baroda: Oriental Institute. 1964.
- Mallik, Kalyani. SIDDHASIDDHĀNTAPADDHATI and other works of Nath Yogis. Poona: Poona Oriental Bookhouse, 1954.
- Nath Aghorananda. YOGA KARNIKĀ. Delhi: Eastern Book Linkers, 1981.
- NAVANĀTHA CAURASIDDHA BĀLASUNDARĪ YOGAMĀYĀ. Pune: Akhila Bharatavarsiya Yogapracarini Mahasabha, Saka 1890.
- PĀTAÑJALAYOGADARŚANAM together with VĀCASPATIMIŚRA-VIRACITATATTVAVAIŚĀRADĪVIJÑĀNABHIKŞUKŖTAYOGA-VĀRTIKAVIBHŪŞITAVYĀSABHĀŞYAŞAMETAM, ed. Srinarayanamisra. Varanasi: Bharatiya Vidya Prakasan, 1971.
- Sastri, D.N. A Critique of Indian Realism. Agra: Agra University, 1963.
- SAŢKARMASANGRAHA. Ed. Harshe, R.G. Lonavla: Yoga-Mimamsa Prakasana, 1970.
- Schrader, F.O. "Das Sastitantra" in Zeitschrift fur deutsche morgenland Gesellschaft. Leipzig: 1914, pp. 101-110.

Bibliography 115

Shukla, S.A. "A Comparative Study of the Five Hatha Texts (with special reference to the Asṭāṅgas of Patañjali Yoga)" in Yoga Mimamsa, Vol. X, No. 3. Lonavla: Kaivalyadhama, 1968, pp. 19-34.

- Siddhacarpatanatha. CARPAŢAŚATAKAM. Kasi: Goraksanatha-pustakalaya, 2022 (Vikramasamvat).
- Sivananda Sarasvati. YOGACINTĀMAŅI. ed. Haridasa Vidyavagisa. Calcutta: Oriental Press, 1927.
- ŚIVASAMHITĀ. Bareilly: Samskrti Samsthana, 1974.
- ŚIVASVARODAYA. Varanasi: Pracya Prakasana, 1980.
- Swami Sivapriyananda. Secret Power of Tantrik Breathing. Delhi: Abhinav, 1983.
- Sjoman, N. "The Memory Eye", Journal of Indian Philosophy, 14, 1986, pp. 195-213.
- Sjoman, N. "Yoga", NAMASKAR, Vol. 4, No. 4. Bombay: Asia Publishing House, 1984.
- Sjoman, N. "Speculations on the Origin of the Yoga Philosophical System", Journal of the Asiatic Society of Bombay, Vol. 72, 1997, pp. 153-158.
- Sjoman, N. "Yogis and Mendicants: Patanjali's Yoga Sutra-1: YS1:20", Journal of the Asiatic Society of Bombay, Vol. 70, 1995, pp. 145-150.
- SKANDAPURĀŅA. Ed. Sriramasarma Acarya. Bareilly: Samskrti Samsthana, 1970.
- SMĀRTAYOGA. Ed. Pandit Kokaje, R.G. Lonavla: Kaivalyadhama, 1970.
- Srisankarabrahmanyadevatirthaswami, YOGAMAKARANDAḤ. Calcutta, 1678 (Vikrama saka).
- Srinivasa Rangacarya, T. MAISŪRU MAISIRI. Mysore, 1933.
- Srinivas Jetty, B. "The Jetty Community of South India and its migration from Modhera" in *Journal of the Mythic Society*, Vol. 50, No. 2, 1960.
- Svatmarama. *HAŢHAPRADĪPIKĀ*, ed. Swami Digambarji and Pandit Raghunath Sastri. Lonavla: Kaivalyadhama, 1978.
- HAŢHAYOGAPRADĪPIKĀ with the commentary JYOTSNĀ. Adyar: Adyar Library and Research Centre, 1972.
- Swami Kuvalayananda. Asanas. Lonavla: Kaivalyadhama, 1933.
- Swami Vishnudevananda. *The Complete Illustrated Book of Yoga.* New York: Harmony Books, 1960 & 1988.

- Takakusu, Junjiru. "Sāṃkhya Kārikā: Etudiee a la lumiere de sa version chinoise" in Bulletin de l'Ecole française d'Extreme-Orient IV. Hanoi: 1904, pp. 1-65, 978-1064.
- Tandon, S.N. A Re-appraisal of the Patanjali's Yoga Sutras in the light of the Buddha's Teaching, Vipassana Research Institute, Igatpuri, 1995.
- Tiruka. DEHASVĀSTHYAKKĀGI YOGĀSANAGAĻU. Malladihalli: Anatha Sevasrama Visvastha Samiti.
- Varadarajan, V.P. MALLAYUDDHA. Bangalore: Padmanabhan Printers, 1967 & 1980.
- VASIŞŢHA SAMHITĀ. Ed. Swami Kuvalayananda and Swami Digambarji. Lonavla: Kaivalyadhama, 1969.
- Venkataramaiah, C. ĀĻĪDASWĀMYAVARU. Mysore: 1941.
- Vijnanabhiksu. YOGASĀRASANGRAHA. Adyar: Theosophical Publishing House, 1933.
- Woods, James Haughton. The Yoga-Philosophy of Patañjali. Harvard Oriental Series 17. Delhi: Motilal Banarsidas, 1914 & 1972.
- The Yoga Upanishads. Ed. Pt. A. Mahadev Sastri. Adyar: Adyar Library, 1920 & 1968.
- YOGAYĀJNAVALKYA. Ed. Divanji, P.C. Bombay: Royal Asiatic Society, 1954.
- Yogeshvarananda, Shri 108 Swami Sarasvatiji Maharaj formerly Rajayogacharya Bala-Brahmachari Shri Vyasadevji Maharaj. First Steps to Higher Yoga. India: Yoga Niketan Trust, 1970.
- Zysk, Kenneth G. Asceticism and Healing in Ancient India. New York and London: Oxford University Press, 1990.
- Zysk, Kenneth G. "Magic, Myth, Mysticism, Medicine" in *Heinrich Zimmer*, Ed. M.H. Case. Princeton: Princeton University Press, 1994.

## INDEX

Adhomukhapadmāsana, 101

Adhomukhāsana, 102

Adhomukhaśvānāsana, 65, 71, 102

Adhomukhavṛkṣāsana, 54, 73, 92

Ajāsana, 19, 73

Ākarņadhanurāsana, 84, 87, 91, 101

Āliṅgāsana, 30, 82

Anantāsana, 15, 69

Anjalikāsana, 34, 85

Ānjaneyāsana, 87

Ankuśasana, 15, 69

Apānāsana, 90

Araņyacātakāsana, 29, 82

Ardhabaddhapadma, 94

Ardhabaddhapadmottānāsana, 100

Ardhabaddhapādottānāsana, 102

Ardhabaddhapaścimottānāsana, 100, 102

Ardhacakrāsana, 90, 101

Ardhacandrāsana, 30, 82, 90

Ardhamatsyendrāsana, 87, 90, 100

Ardhanāvāsana, 89, 93, 96

Ardhapaścimottānāsana, 32, 57, 83

Ardhasalabhāsana, 87

Ardhotthitāsana, 90

Arghvāsana, 57, 75

Asāsana, 90

Asuwakrāsana, 55, 89, 90, 97, 101, 108

Aśvasādhanāsana, 27, 80

Baddhakoṇāsana, 83, 87, 92, 100, 102

Baddhapadmāsana, 20, 75, 87, 90, 102

Bakapādaprasaraņāsana, 90

Bakāsana, 19, 55, 73, 74, 88, 90, 92, 93, 95,

100, 101, 102, 108

Bakoddīyānāsana, 90

Bālālingāsana, 31, 82

Bekāsana, 87

Bhadrāsana, 27, 80, 87, 90, 98, 101

Bhagāsana, 90

Bhairavāsana, 69, 87, 90, 96, 101, 102

Bhāradvājāsana, 19, 74, 100

Bhārāsana, 31, 82

Bhekāsana, 87, 100

Bhṛṅgāsana, 90

Bhujadaņḍāsana, 90

Bhujangāsana, 54, 71, 76, 87, 95, 98,

101

Bhujapīdāsana, 100, 102

Bhujāsana, 67, 76

Buddhāsana, 101, 102

Cakorāsana, 90, 97, 101, 102

Cakrāsana, 20, 75, 87, 90, 102

Cakravākāsana, 90

Candranamaskārāsana, 72, 90

Cātakāsana, 19, 73, 91

Caturangadamśāsana, 65, 102

Caturangadandāsana, 54,65, 66, 78, 93

Catuşpādāsana, 91

Chamagadarāsana?, 91

### The Yoga Tradition of the Mysore Palace

118

Daņḍāsana, 25, 78, 82, 91, 94

Dardurāsanam, 67

Dhanurākarsanāsana ?, 91

Dhanurāsana, 32, 70, 84, 85, 87, 91,

97, 98, 100, 104

Dhanvantari āsana, 13

Dhenukāsana, 24, 78

Dhruvāsana, 24, 77, 87, 90, 91

Dhvajāsana, 16, 70

Dikāsana, 101

Drsadāsana, 18, 72

Dūrvāsana, 78, 101, 102

Dvibhujāsanam, 67

Dvihastabaddhasuptaikapādajānusparšāsana,

91

Dvihastacakrāsana, 91

Dvihastaikapādotthitāsana, 91

Dvihastaprasaraņa, 94

Dvihastotthitapādaprasaraņāsana, 91

Dvikonāsana, 91

Dvipādabhujottānāsana, 91

Dvipādacakrāsana, 91

Dvipādagrīvāsana, 91

Dvipādaikahastasthitordhvahastāsana, 91

Dvipādakaundinyāsana, 89

Dvipādanāsāgrasparśāsana, 91

Dvipādāngusthasthitāsana, 91

Dvipādaśīrṣāsana, 82, 87, 89, 91, 96, 100,

102

Dvipārśvapṛṣṭhābhimukhāsana, 91

Dvipārśvāsana, 91

Dviśīrṣāsana, 22, 76

Ekahastadandāsana, 91

Ekahastaprsthakonāsana, 91

Ekahastaśarīrotthānāsana, 91

Ekapāda, 94

Ekapādabakāsana, 90, 91, 101

Ekapādacakrāsana, 87

Ekapādadhanurāsana, Ĭ01

Ekapādadvihastabaddhāsana, 91

Ekapādagrīvādandāsana, 91

Ekapādagrīvāsana, 91

Ekapādahastadaņdāsana, 91

Ekapādahastāsana, 87

Ekapādajānubaddhāsana, 91

Ekapādakapotāsana, 101

Ekapādakauņģinyāsana, 92

Ekapādānguşţhāsana, 91

Ekapādarājakapotāsana, 87, 88, 91, 101

Ekapādāsana, 91

Ekapādasarvāngāsana, 101

Ekapādaśīrṣāsana, 87, 91, 100, 102

Ekapādaviparītadaņdāsana, 91, 101

Ekapādaviparītamastakasparšāsana, 91

Ekapādavirāmāsana, 91

Ekapādordhvadhanurāsana, 87

Ekapādotthānacakrāsana, 91

Ekapādotthānajānuśīrṣāsana, 91

Ekapādotthitahastapādaprasaraņāsana, 91

Ekapādotthitārdhabaddhapadmāsana, 91

Ekotthitaikapādaprasaraņāsana, 92

Gajāsana, 17, 67, 71, 72, 73, 81, 92

Gālavāsana, 101

Gandabherundāsana, 74, 95, 101, 102

Ganeśāsana, 13

Garbhapin dāsana, 13, 81, 87, 93, 96, 100

Garbhāsana, 33, 57, 84, 87, 92

Garudāsana, 21, 67, 75, 88, 92, 98

Gomukhāsana, 88, 89, 92, 98, 101, 104

Gorakṣāsana, 76, 88, 92, 94, 98

Grahāsana, 23, 77

Index 119

Grīvacakrāsana, 92 Kākāsana, 19, 73, 74, 88, 92

Grīvāsanam, 67 Kakṣāsanam, 67

Guptāsana, 88, 92, 98 Kālabhairavāsana, 88, 91

Hansāsana, 72, 88, 92, 93, 95 Kalyāṇāsana, 92
Hamsāsana, 22, 76, 92 Kamalāsana, 92

 Hamsāsana, 22, 76, 92
 Kamalāsana, 92

 Hanumānasana, 87, 97, 101
 Kāmapīṭhāsana, 28, 81

 Harināsana, 26, 79
 Kāncyāsana, 30, 82

Hastabaddhapadmāsana, 92 Kandapīḍāsana, 88, 92, 101

Hastabaddhasirapādāsana, 92 Kāndapīdordhvanamaskārāsana, 92

Hastabhujāsana, 92 Kandāsana, 88, 93

Hastadhārordhvapādavakrāsana, 92
Kandukāsana, 15, 70, 75
Kapālāsana, 20, 70, 74
Hastapādabaddhāsana, 92
Kapilāsana, 13, 102

Hastapādaguptāsana, 92 Kapotāsana, 24, 77, 88, 90, 92, 93, 100

Hastapādamerudaņḍāsana, 92

Hastapādāsana, 88

Hastapādatrikoņāsana, 92

Karaṇḍāsana, 101

Karṇapīḍāsana, 88, 92

Kārtavīryārjunāsana, 13

Hastapādavistṛtāsana, 92
Hastapādottānāsana, 102
Hastasīrṣacakrāsana, 92
Hastasīrṣācakrāsana, 92
Hastasīrṣāsana, 92
Kauṇḍinyāsana, 101
Kauṇḍinyāsana, 101
Kauṇḍinyāsana, 20, 84
Khaḍgāsana, 20, 75

Hastasthitapādotthānāsana, 92
Hastasthitatiryakūrdhvāngāsana, 92
Hastasthitordhvapadmāsana, 92
Khañjanāsana, 93
Koṇāsana, 66, 93

Krauñcāsana, 26, 79, 91, 93, 100

Hastotthitordhvapādatālasaṃyuktāsana,

92 Kṛṣṇasana, 88
Hṛjjānusaṇyogāsana, 33, 85 Krukacāsana, 101
Jānubaddha, 94 Kubjāsana, 23, 77

Jānubaddhapādāṅgulāsana, 92 Kukkuṭāsana, 20, 67, 75, 76, 77, 84, 88, 93, 94, 96, 98, 100, 104

Jānupṛṣṭhabaddha, 94 Kukkuṭodānāsana, 29, 81

Jānupṛṣṭhabaddhapadmāsana, 92

Kulālacakrāsana, 31, 82

Jānuśīrṣāsana, 88, 100, 102 Kumbhaka, 71

Jānvāsana, 92

Kūrmāsana, 67, 88, 91, 93, 94, 98, 100,

Kadambāsana, 13, 30, 82, 83

Kūrmāsana, 67, 88, 91, 93, 94, 98, 100,

The Yoga Tradition of the Mysore Palace

Kuţţanatrayāsana, 33, 85 Laghuvairāsana, 79, 100

Lāṅgalāsana, 17, 72

Latāsana, 93

Lolāsana, 55, 96, 108

Lunthāsana, 18, 61, 72

Madhyāsanam, 67

Mahāvīrāsana, 93

Makarāsana, 93, 98

Mālāsana, 22, 76, 82

Mandalāsana, 54, 107

Mandūkāsana, 93, 98

Māṇdūkyāsana, 93

Mańkukāsana, 88

Marīcāsana, 94, 100, 101, 102

Mārjārottānāsana, 28, 81

Matsyāsana, 17, 72, 79, 88, 93, 98

Matsyendra, 13

Matsyendrapīthāsana, 31, 83

Matsyendrāsana, 83, 93, 98, 104

Mayūracalāsana, 93

Mayūrapīthāsana, 98

Mayūrāsana, 13, 20, 54, 57, 74, 84, 88, 93,

98, 101, 104, 108

Mayūryāsana, 93

Merudandavakrāsana, 93

Meşāsana, 29, 81

Mṛgāsana, 93

Mūdhagarbhāsana, 93

Muktāsana, 88, 93, 98

Mulabandhanābhitādanāsana, 93

Mūlabandhāsana, 83, 88, 90, 97, 101

Mūlacakra, 13

Mülapidabhünāmāsana ?, 93

Mūsalāsana, 25, 78

Muştibaddhahastacakrāsana, 93

Nābhidaršanāsana, 93

Nābhipīdāsana, 88, 93

Nābhyāsana, 93

Nakrāsana, 93, 100

Nāradāsana, 31, 83

Naraharyāsana, 105

Narakāsana, 16, 70, 72, 74, 81

Națarājāsana, 88, 93, 101

Naukāsana, 15, 69, 70, 81, 93

Nāvāsana, 70, 95, 100, 102

Nirālambasarvāngāsana, 101, 102

Nirālambašīrsāsana, 101

Nyubjāsana, 33, 84

Omkārāsana, 88

Pādabaddha, 94

Pādagrīva, 94

Pādagumphitotthitānāsana, 93

Pādahastacatuskonāsana, 93

Pādahastaprsthacakrāsana, 93

Pādahastasamyogāsana, 33, 84

Pādahastāsana, 54, 76, 85, 88, 93, 100

Pādakuñcanāsana, 93

Pādamastakasamyogāsana, 33, 84

Pādanamaskārāsana, 93

Pādāngusthadhanurāsana, 101

Pādāṅguṣṭhāsana, 88, 100

Pādāṅguṣṭhaśikhāsparśāsana, 93

Pādāngusthasthitanitambāsana, 93

Pādānguṣṭhotthitāsana, 94

Pādaprasaranakacchapāsana, 94

Pādaprasaraņasarvāngatulāsana, 94

Pādasañcalanāsana, 94

Pādasantulanāsana, 94

Pādatālasamyuktabhūnamanāsana?, 94

Pādatālasamyuktamūrdhasparśāsana, 94

Pādatrikoņāsana, 94 Pādavakrapālyāsana, 94 Pādavikalāṅgāsana, 94

Padmajānubaddhotthitāsana, 94

Padmamayūrāsana, 74, 93

Padmāsana, 28, 70, 74, 75, 78, 80, 81, 83, 85, 88, 94, 98, 99, 103, 104, 105

Padmasirāsana, 94 Pādukāsana, 21, 76

Paṅgukukkuṭāsana, 32, 84, 101 Paṅgumayūrāsana, 32, 84, 101

Paraśvadhāsana, 17, 72
Parighāsana, 16, 71, 101
Parivṛttajānuśīrṣāsana, 88
Parivṛttapārśvakoṇāsana, 93
Parivṛttatrikonāsana, 89, 97

Paroṣṇyāsana, 25, 78
Parpaṭāsana, 30, 82
Pārṣṇibaddha, 94
Pārṣṇipīḍāsana, 94
Pārśvabakāsana, 88, 94
Pārśvadhanurāsana, 91, 100
Pārśvakākāsana, 88, 94

Pārśvakoṇāsana, 94 Pārśvasarvāṇgāsana, 70 Pārśvatrikoṇāsana, 94

Pārśvottānāsana, 88, 100, 102

Parvatāsana, 22, 76, 85, 88, 94, 96, 101

Paryankāsana, 15, 70, 94, 101

Pāśāsana, 22, 76, 100 Paścādāsanam, 67

Paścimottānāsana, 13, 57, 65, 83, 84, 88,

94, 98, 100, 102, 104

Pataṅgāsana, 94 Pavanamuktāsana, 94 Phaṇaguptāsanam, 67

Pikāsana, 94

Piñchamayūrāsana, 97, 101

Piṇḍāsana, 95 Prāṇāsana, 94 Praṇavāsana, 88

Prasāritapādottānāsana, 100, 102 Preṅkhāsana, 30, 33, 82, 85

Pṛṣṭhabaddha, 94

Pṛṣṭhabaddhaikapādajānusparšāsana, 94 Pṛṣṭhabaddhajānubhūnamaskārāsana, 94

Prsthabaddhajānusparšāsana, 95

Pṛṣṭhabaddhapādāriguṣṭhanāsikāsparsāsana,

Pṛṣṭhabaddhapādaprasaraṇāsana, 95

Pṛṣṭhabaddhāsana, 95 Pṛṣṭhamuṣṭibaddha, 94 Pṛṣṭhapādasthitāsana, 95 Pūrṇadhanurāsana, 88

Pūrņamatsyendrāsana, 88, 101 Pūrņasuptavajrāsana, 88, 95 Pūrņaviśrāmāsana, 95

Pürvottānāsana, 88, 93, 95, 100 Rājakapotāsana, 87, 97, 101

Rājāsana, 57, 73 Rathāsana, 18, 73 Rcīkāsana, 102 Rkṣāsana, 17, 72 Rucikāsana, 87 Saccid mudrā, 80 Sahajāsana, 95 Śakticālinī, 88 Śakunyāsana, 95

Śalabhāsana, 88, 95, 98, 100

Sālambaśīrṣāsana, 101

Samakoṇāsana, 80, 97, 101 Samānāsana, 95, 101 Sankaṭāsana, 95, 98 Sankocāsana, 95

Śańkvāsana, 18, 73 Saralāsana, 58, 75 Saraṅgāsana, 95

Sārikāsana, 95

Sarpāsana, 16, 21, 71, 76, 95 Sarvāṅgabaddhāsana, 95 Sarvāṅgacakrāsana, 95

Sarvāṅgāsana, 70, 88, 95

Śaśāsana, 18, 73

Sāṣṭāṅgadaṇḍavatāsana, 95

Şatpādāsana, 95

Śavāsana, 26, 79, 88, 95, 98, 101 Śayanapādasañcalanāsana, 95

Śayanāsana, 75

Šayanotthānāsana, 95

Setubandhāsana, 88, 95, 100

Siddhāsana, 28, 79, 80, 89, 95, 98, 99, 101, 104

Śīlāsana, 95

Simhāsana, 27, 67, 80, 89, 95, 98, 101, 105

Śiraḥāsana, 74

Śirahpūrvakāmāsanam, 67

Śirānguṣṭhāsana, 89 Śirapīdāsana, 95

Śiraprsthapadmāsana, 95

Śirāsanam, 67

Šīrṣabaddhotthitajānusparśāsana, 95

Śīrṣacakrāsana, 95 Śīrṣapādāsana, 95, 101

Śīrṣāsana, 57, 67, 74, 89, 95, 96 Skandāsana, 84, 87, 94, 101, 102

### The Yoga Tradition of the Mysore Palace

Skandasañcalanāsana, 95

Sthitordhvapādavistṛtāsana, 95

Śukāsana, 26, 79, 95

Sukhāsana, 27, 80, 89, 96

Śuktyāsana, 32, 83 Śūlāsana, 21, 75

Suptaikapādākarşaṇāsana, 96 Suptaikapādaśīrṣāsana, 96 Suptaikapādordhvāsana, 96

Suptakandāsana, 101 Suptakoņāsana, 100, 102

Suptapādāṅguṣṭhāsana, 69, 87, 96, 100, 102

Suptapārśvāṅguṣṭhāsana, 102 Suptapārśvasahitāsana, 100

Suptārdhaparivīyaikapādāsana, 102

Suptatrivikramāsana, 101 Suptavajrāsana, 79, 89, 96, 100 Suptavīrāsana, 89, 95, 96

Sūryanamaskāra, 54, 58, 72, 78, 89, 90, 96,

100

Sutarmṛgāsana ?, 96 Svargāsana, 31, 83

Svastikāsana, 24, 78, 89, 96, 98, 104

Śvottānāsana, 81 Śyenāsana, 21, 75

Tāḍāsana, 54, 65, 96, 101 Tāṇḍavāsana, 24, 77 Taraksvāsana, 17, 72, 101

Tiryanmukhaikapādapaścimottānāsana, 66, 100, 102

Tiryanmukhottānāsana, 101, 102 Tiryanmukhotthitatrikoṇāsana, 101

Tiryannaukāsana, 28, 81

Tittibhāsana, 76, 91, 93, 96, 100

Tittīryāsana, 19, 74 Tolāṅgulāsana, 89, 96 Index 123

Triangmukhaikapādapaścimottānāsana, Uttānamanclūkāsana, 96, 98 Uttānapādāsana, 27, 80, 96 Triangmukhottānāsana, 75, 87, 102 Uttānaśalabhāsana, 101 Trikonāsana, 89, 96 Uttānāsana, 15, 65, 69, 97, 102 Trikūtāsana, 18, 73 Utthānotthānāsana, 32, 83 Trivikramāsana, 25, 78, 97, 101, 102 Utthistapadmāsana, 96 Trnajalukāsana, 24, 78 Utthitabhujotthānāsana, 96 Tulāsana, 96 Utthitadvijānuśirasparśāsana, 96 Ubhayapādāngusthāsana, 100, 102 Utthitadvipādagrīvāsana, 96 Ucchīrşakāsana, 22, 77 Utthitahastadvipārśvapādaprasaranāsana, Udarāsanam, 67 Utthitahastapādāngusthāsana, 77, 102 Uddānāsana, 33, 85 Ugrāsana, 67, 96, 98 Utthitahastapādatrikonāsana, 97 Ulūkapādaprasaranāsana, 96 Utthitahastaprasaranāsana, 97 Upādhānāsana, 96 Utthitaikapādagrīvāsana, 97 Upavistakonāsana, 88, 94, 96, 97, 100, 102 Utthitaikapādahastāsana, 97 Ūrdhvadhanurāsana, 54, 75, 87, 101, 107 Utthitaikapādajānuśīrsāsana, 97 Ūrdhvaikapādāsana, 96 Utthitaikapādākarsanāsana, 97 Ūrdhvakukkutāsana, 101 Utthitajānuśirasamyuktāsana, 97 Ūrdhvamukhapaścimottānāsana, 84, 88, Utthitakumbhakāsana, 97 Utthitakīrmāsana, 89 Ūrdhvamukhaśvānāsana, 65, 66, 102 Utthitapādahastabaddhabhūnamaskārāsana, Ūrdhvapādatālasamyuktāsana, 96 97 Ūrdhvapadmamukhabhūsparšāsana, 96 Utthitapādāngusthāsana, 100 Ūrdhvapadmāsana, 89, 96 Utthitapādapaścimottānāsana, 102 Ūrdhvapaścimottānāsana, 32, 84 Utthitapārśvakonāsana, 66, 100, 102 Ūrdhvaprasāritapādāsana, 101 Utthitapārśvasahitāsana, 100 Ūrdhvāsanam, 67 Utthitārdhacakrāsana, 97 Ūrdhvavajrāsana, 96 Utthitaśīrsāsana, 97 Ūrdhvotthānāsana, 96 Utthitasvastikāsana, 101 Ūrņanābhyāsana, 23, 77 Utthitatrikonāsana, 100 Ustrāsana, 23, 77, 87, 96, 98, 100 Vajrāngāsana, 97 Utkatāsana, 31, 83, 96, 98, 100 Vajrāsana, 26, 79, 80, 89, 97, 98, 101 Utpīḍāsana, 23, 77 Vajrolimudrā, 66 Uttamāngāsana, 96 Vakrāsana, 89, 97 Uttānakūrmāsana, 29, 81, 96, 98, 104

Vakşassthalajānupīdāsana, 97

Vāmadaksinapārśvaśvāsāgamanāsana, 97

Vāmanāsana, 97 Vānarāsana, 21, 75 Varāhāsana, 25, 79 Vasiṣṭhāsana, 101

Vātāyanāsana, 89, 92, 101

Vātyānāsana, 89 Vetrāsana, 16, 70 Vikasitakamalāsana, 97

Vikaţāsana, 97 Vimalāsana, 23, 77

Viparītacakrāsana, 55, 61, 72, 75, 101, 107

Viparītadaņḍāsana, 101

Viparītahastabhūnamanāsana, 97

Viparītahastapādāsana, 97 Viparītakaraņāsana, 97

Viparītakaraņi, 67, 70, 74, 81, 98 Viparītanṛtyāsana, 29, 75, 82

Viparītapādamastakasparšāsana, 97 Viparītapādāṅgusṭḥaśirasparšāsana, 97

Viparītapādaprasaraņāsana, 94, 97

Viparītapadmaśayanordhvamukhāsana, 97

Viparītašalabhāsana, 97, 101 Viparītordhvapadmāsana, 97 Vīrabhadrāsana, 90, 91, 100

Virañcyāsana, 88

Vīrāsana, 27, 79, 80, 89, 97, 98, 101, 104

### The Yoga Tradition of the Mysore Palace

Viratāsana, 29, 81 Viriñcāsana, 101

Vistṛtahastapādacakrāsana, 97 Vistṛtapādahastasparśāsana, 97

Vistṛtapādapārśvabhūnamaskārāsana, 97

Vistrtapādāsana, 97

Vistrtapādordhvanamaskārāsana, 97

Visvāmitrāsana, 91, 101 Vivṛtakaraṇāsana, 97

Vṛkāsana, 71

Vṛkṣāsana, 16, 82, 91, 97, 98, 101

Vrntāsana, 26, 79

Vṛṣapādākṣepāsana, 28, 81

Vṛṣāsana, 98

Vṛścikāsana, 75, 82, 89, 97, 101

Yānāsana, 97

Yānoddīyānāsana, 97

Yogadandāsana, 13, 77, 89, 90, 101

Yogadantāsana, 89 Yogamudrā, 78, 89

Yoganidrāsana, 13, 87, 92, 96, 100, 102

Yogapaṭṭāsana, 34, 85 Yogapāṭhāsana, 101 Yogāsana, 25, 78, 98, 101

Yonimudrā, 83

Yonyāsana, 31, 83, 97

• . . . . 

J

.

The author, Dr. N. Sjoman, is a Sanskritist trained in traditional Sanskrit schools as well as in Universities in North America, Europe and India eventually taking a Vidyavacaspati degree from Pune University. Initially, he learned yoga from B.K.S. Iyengar and continued as a student during an eighteen year sojourn in India. He has taught yoga with Sri Dattatreya all over the world. He received an Honorary Doctorate in Yoga from the Nippon Yoga Cakkei in 1982. He has published academic articles, articles on art and culture and a book with Sri Dattatreya entitled "An Introduction to South Indian Music". He is a visual artist, a painter, sculptor, and textile artist.

> ISBN 81-7017-389-6 2<sup>nd</sup> Edition 1999

